

MINISTRY OF LANDS, PUBLIC WORKS, HOUSING, AND URBAN DEVELOPMENT

STATE DEPARTMENT OF HOUSING AND URBAN DEVELOPMENT

Tender Document

For

PROPOSED DEVELOPMENT OF LAISAMIS, BIASHARA STREET & NORTH HORR FRESH PRODUCE MARKETS (ESP)

TENDER NO.

MLPWHUD/SDHUD/UDD/ESP/049/2023-2024 - CLUSTER49

Ministry of Lands, Public Works, Housing, and Urban Development, State Department for Housing and Urban Development, P.O Box 30119-00100 Nairobi, Kenya Tel: +254-020-2713833

Closing Date: 24th August 2023

AUGUST 2023

TABLE OF CONTENTS

INV	ITATION TO TENDER	V
SEC	TION I - INSTRUCTIONS TO TENDERERS	1
A. 1.	General Provisions	
	1 A A A A A A A A A A A A A A A A A A A	
2. 3.	Fraud and Corruption Eligible Tenderers	
з. 4.	Eligible Goods, Equipment, and Services	
4. 5.	Tenderer's Responsibilities.	
B.	Contents of Tender Documents	3
6.	Sections of Tender Document	3
7.	Site visit	4
8.	Pre-Tender Meeting	4
9.	Clarification and amendment of Tender Documents	
10.	Amendment of Tender Documents	5
C.	Preparation of Tenders	
11.	Cost of Tendering.	
12.	Language of Tender	
13.	Documents Comprising the Tender	
14.	Form of Tender and Schedules	
15.	Alternative Tenders	
16.	Tender Prices and Discounts	
17.	Currencies of Tender and Payment.	
18.	Documents Comprising the Technical Proposal Documents Establishing the Eligibility and Qualifications of the Tenderer	/
19. 20.	Period of Validity of Tenders	0
20. 21.	Tender Security	
21. 22.	Format and Signing of Tender	
D	Sealing and Marking of Tenders	
23.	Sealing and Marking of Tenders	
24.	Deadline for Submission of Tenders	
25.	Late Tenders	
26. 27.	Withdrawal, Substitution, and Modification of Tenders Tender Opening	
E.	Evaluation and Comparison of Tenders	
28.	Confidentiality	
29.	Clarification of Tenders	
30.	Deviations, Reservations, and Omissions	
31.	Determination of Responsiveness	
32.	Non-material Non-conformities	
33. 24	Arithmetical Errors.	
34. 35.	Conversion to Single Currency Margin of Preference and Reservations	
<i>55</i> .	Margin of Preference and Reservations	15
36.	Subcontractors	
37.	Evaluation of Tenders	
38.	Comparison of Tenders	
39.	Abnormally Low Tenders	
40.	Abnormally High Tenders	
41.	Unbalanced and/or Front-Loaded Tenders	
42.	Qualifications of the Tenderer	
43.	Best Evaluated Tender	
44.	Procuring Entity's Right to Accept Any Tender, and to Reject Any or All Tenders	15

F.	Award of Contract	15
45.	Award Criteria	15
46.	Notice of Intention to enter into a Contract	
47.	Standstill Period	
48.	Debriefing by the Procuring Entity	16
49.	Letter of Award	.16
50.	Signing of Contract	
51.	Appointment of Adjudicator	
52. 53.	Performance Security Publication of Procurement Contract.	10
53.	Procurement Related Complaints	
SEC	FION II-TENDER DATA SHEET(TDS)	18
SECT	FION III - EVALUATION AND QUALIFY ON CRITERIA	23
1.	General Provisions	23
2.	Preliminary examination for Determination of Responsiveness	
3.	Tender Evaluation (ITT 35)	
4.	Multiple Contracts	
5. 6.	Alternative Tenders (ITT 13.1) Margin of Preference is not applicable	
0. 7.	Post qualification and Contract award (ITT 39), more specifically	
SECT	FION IV – TENDERING FORMS	25
QUA	LIFICATION FORMS	28
	1. Form EQU. Equipment	
	2. Form PER-1	29
	4. FORM PER-2:	30
5.	TENDERERS QUALIFICATION WITHOUT PRE-QUALIFICATION	
	FORM ELI -1.1	
	FORM ELI -1.2	33
	FORM CON – 2	34
5.4	FORM FIN – 3.1:	
5.5	FORM FIN – 3.2:	
5.6	FORM FIN – 3.3:	38
5.7	FORM FIN – 3.4:	
5.8	FORM EXP - 4.1	
5.9	FORM EXP - 4.2(a)	
5.11	FORM EXP - 4.2(b)	41
OTH	ER FORMS	42
6.	FORM OF TENDER	42
	a) TENDERER'S ELIGIBILITY- CONFIDENTIAL BUSINESS QUESTIONNAIRE	
	b) CERTIFICATE OF INDEPENDENT TENDER DETERMINATION	
	c) SELF-DECLARATION FORM - SELF DECLARATION OF THE TENDERER	
	d) APPENDIX 1- FRAUD AND CORRUPTION	52
7.	FORM OF TENDER SECURITY - DEMAND BANK GUARANTEE	
8.	FORM OF TENDER SECURITY (INSURANCE GUARANTEE)	
9.	FORM OF TENDER-SECURING DECLARATION	
10.	APPENDIX TO TENDER	57



PART II -	WORK REQUIREMENTS	
SECTION	N V - DRAWINGS	
SECTION	N VI - SPECIFICATIONS	58
SECTION	N VII - BILLS OF QUANTITIES	
1.	The Bills of Quantities	
PART III-	CONDITIONS OF CONTRACT AND CONTRACT FORMS	60
SECTION	NVIII - GENERAL CONDITIONS OF CONTRACT	60
A.	General	
1.	Definitions	
2.	Interpretation	
3.	Language and Law	
4.	Project Manager's Decisions	
5.	Delegation	
6.	Communications	
7.	Subcontracting	
8.	Other Contractors	
9.	Personnel and Equipment	
10.	Procuring Entity's and Contractor's Risks	
11.	Procuring Entity's Risks	
12.	Contractor's Risks	
13.	Insurance	
14.	Site Data	
15.	Contractor to Construct the Works	
16.	The Works to Be Completed by the Intended Completion Date	
17.	Approval by the Project Manager	
18.	Safety	
19.	Discoveries	
20.	Possession of the Site	
21.	Access to the Site	
22.	Instructions, Inspections and Audits	
23.	Appointment of the Adjudicator	
24.	Settlement of Claims and Disputes	
25.	Fraud and Corruption	68

B .	Time	Control	. 68
	1.	Program	. 68
		Extension of the Intended Completion Date	
		Acceleration	
		Delays Ordered by the Project Manager	
	5.		
	6.	Early Warning	
	0.		0



C.	Quality Control	
1.	Identifying Defects	69
2.	Tests	69
3.	Correction of Defects	69
4.	Uncorrected Defects	69
D.	Cost Control	
1.	Contract Price	
2.	Changes in the Contract Price.	
<u> </u>	Variations	
4.	Cash Flow Forecasts	
5.	Payment Certificates	
<i>6</i> .	Payments	
0. 7.	Compensation Events	
8.	Tax	
9.	Currency y of Payment	
10.	Price Adjustment	
11.	Retention	
12.	Liquidated Damages	
12.	Bonus	
14.	Advance Payment	
15.	Securities	
16.	Dayworks	
17.	Cost of Repairs	
171	1	
E.	Finishing the Contract	
1.	Completion	
2.	Taking Over	
3.	Final Account	
4.	Operating and Maintenance Manuals	
5.	Termination	
6.	Payment upon Termination	
7.	Property	
8.	Release from Performance	76
SEC	CTION IX - SPECIAL CONDITIONS OF CONTRACT	
SE(CTION X - CONTRACT FORMS	00
SEC		
FOF	RM No. 1 - NOTIFICATION OF INTENTION TO AWARD	80
	RM No. 2 – REQUEST FOR REVIEW	
	RM No. 3 - LETTER OF AWARD	
	RM No. 4 - CONTRACT AGREEMENT	
	RM No. 5 - PERFORMANCE SECURITY [Option 1 - Unconditional Demand Bank Guarantee]	
	RM No. 6- PERFORMANCE SECURITY [Option 2– Performance Bond]	
	RM No. 7- ADVANCE PAYMENT SECURITY	
	RM No. 8- RETENTION MONEY SECURITY	
	RM No. 9- BENEFICIAL OWNERSHIP DISCLOSURE FORM	



INVITATION TO TENDER

TENDER No: MLPWHUD/SDHUD/UDD/ESP/049/2023-2024 – CLUSTER 49

TENDER NAME: PROPOSED DEVELOPMENT OF LAISAMIS, BIASHARA STREET AND NORTH HORR FRESH PRODUCE MARKETS (ESP)

- 1. The **State Department for Housing and Urban Development** invites sealed tender for the **Proposed Development of Laisamis, Biashara Street and North Horr Fresh Produce Markets (ESP).**
- 2. Tendering will be conducted under open competitive method (National) using a standardized tender document. Tendering is open to Contractors Registered in the appropriate Category for Builders Works (NCA category 5 and above only).
- 3. The tender is open to those who meet the requirements of eligibility as contained in this invitation and the tender documents.
- 4. Qualified and interested tenderers may obtain further information and inspect the Tender Documents during office hours between **0900hrs 1600hrs** at the address given below.
- 5. A complete set of tender documents may be obtained, downloaded and viewed by interested tenderers for free from the website www.housingandurban.go.ke. Tenderers who download the tender document **must** forward their particulars immediately to *the Principal Secretary, State Department for Housing and Urban Development* to facilitate any further clarifications or addendum that may be issued. Further clarifications and Addendum shall be posted at www.housingandurban.go.ke.
- 6. Tenders shall be quoted in Kenya Shillings and shall include all applicable taxes. Tenders shall remain valid for **120** days from the date of opening of tenders.
- 7. Completed tenders shall be submitted accompanied by a **Tender Security as specified in the Tender Data Sheet Clause ITT 21.1**
- 8. The Tenderer shall chronologically serialize all pages of the tender documents submitted. Tender Document must be tape bound and not Spiral bound. Spiral bound documents shall be automatically disqualified. In addition, bidders **MUST** submit a soft copy in PDF format during bid opening which is a replica of the original bid document. **This instruction is issued pursuant to Section 74(i)(j) of the Public Procurement and Assets Disposal Act, 2015.**
- Completed tenders must be delivered to the address below on or before 24th August 2023, at 11:00am. Electronic Tenders will not be permitted.
- 10. Tenders will be opened immediately after the deadline date and time specified above or any deadline date and time specified later. Tenders will be publicly opened in the presence of the Tenderers' designated representatives who choose to attend at the address below.
- 11. Late tenders will be rejected.
- 12. The addresses referred to above are
- A. <u>Address for obtaining further information</u>

State Department for Housing and Urban Development Ardhi House, 6th Floor Room 606 B, 1st Ngong Avenue P.O. Box 30119 -00100 Nairobi

B. <u>Address for Submission of Tenders.</u>

State Department for Housing and Urban Development Ardhi House, 6th Floor, Tender Box, 1st Ngong Avenue P.O. Box 30119 -00100 Nairobi

C. <u>Address for Opening of Tenders.</u>

State Department for Housing and Urban Development Ardhi House, 6th Floor, Boardroom, 1st Ngong Avenue P.O. Box 30119 -00100 Nairobi

Head, Supply Chain Management Services *For: PRINCIPAL SECRETARY*

Dated:9thAugust, 2023

PART 1 - TENDERING PROCEDURES



SECTION I: INSTRUCTIONS TO TENDERERS

A <u>General Provisions</u>

1. Scope of Tender

1.1 The Procuring Entity as defined in the Appendix to Conditions of Contract invites tenders for Works Contract as described in the tender documents. The name, identification, and number of lots (contracts) of this Tender Document are **specified in the TDS**.

2. Fraud and Corruption

- 2.1 The Procuring Entity requires compliance with the provisions of the Public Procurement and Asset Disposal Act, 2015, Section 62 "Declaration not to engage in corruption". The tender submitted by a person shall include a declaration that the person shall not engage in any corrupt or fraudulent practice and a declaration that the person or his or her sub-contractors are not debarred from participating in public procurement proceedings.
- 2.2 The Procuring Entity requires compliance with the provisions of the Competition Act 2010, regarding <u>collusive</u> <u>practices</u> in contracting. Any tenderer found to have engaged in collusive conduct shall be disqualified and criminal and/or civil sanctions may be imposed. To this effect, Tenders shall be required to complete and sign the "Certificate of Independent Tender Determination" annexed to the Form of Tender.
- 2.3 Unfair Competitive Advantage Fairness and transparency in the tender process require that the firms or their Affiliates competing for a specific assignment do not derive a competitive advantage from having provided consulting services related to this tender. To that end, the Procuring Entity shall indicate in the **Data Sheet** and make available to all the firms together with this tender document all information that would in that respect give such firm any unfair competitive advantage over competing firms.
- 2.4 Unfair Competitive Advantage -Fairness and transparency in the tender process require that the Firms or their Affiliates competing for a specific assignment do not derive a competitive advantage from having provided consulting services related to this tender being tendered for. The Procuring Entity shall indicate in the **TDS** firms (if any) that provided consulting services for the contract being tendered for. The Procuring Entity shall check whether the owners or controllers of the Tenderer are same as those that provided consulting services. The Procuring Entity shall, upon request, make available to any tenderer information that would give such firm unfair competitive advantage over competing firms.

3. Eligible Tenderers

- 3.1 A Tenderer may be a firm that is a private entity, a state-owned enterprise or institution subject to ITT 3.7 or any combination of such entities in the form of a joint venture (JV) under an existing agreement or with the intent to enter into such an agreement supported by a letter of intent. Public employees and their close relatives (*spouses, children, brothers, sisters and uncles and aunts*) are not eligible to participate in the tender. In the case of a joint venture, all members shall be jointly and severally liable for the execution of the entire Contract in accordance with the Contract terms. The JV shall nominate a Representative who shall have the authority to conduct all business for and on behalf of any and all the members of the JV during the tendering process and, in the event the JV is awarded the Contract, during contract execution. The maximum number of JV members shall be specified in the **TDS.**
- 3.2 Public Officers of the Procuring Entity, their Spouses, Child, Parent, Brothers or Sister. Child, Parent, Brother or Sister of a Spouse, their business associates or agents and firms/organizations in which they have a substantial or controlling interest shall not be eligible to tender or be awarded a contract. Public Officers are also not allowed to participate in any procurement proceedings.
- 3.3 A Tenderer shall not have a conflict of interest. Any tenderer found to have a conflict of interest shall be disqualified. A tenderer may be considered to have a conflict of interest for the purpose of this tendering process, if the tenderer:
 - a) Directly or indirectly controls, is controlled by or is under common control with another tenderer; or
 - b) Receives or has received any direct or indirect subsidy from another tenderer; or
 - c) Has the same legal representative as another tenderer; or
 - d) Has a relationship with another tenderer, directly or through common third parties, that puts it in a position



to influence the tender of another tenderer, or influence the decisions of the Procuring Entity regarding this tendering process; or

- e) Any of its affiliates participated as a consultant in the preparation of the design or technical specifications of the works that are the subject of the tender; or
- f) any of its affiliates has been hired (or is proposed to be hired) by the Procuring Entity as Engineer for the Contract implementation; or
- g) Would be providing goods, works, or non-consulting services resulting from or directly related to consulting services for the preparation or implementation of the contract specified in this Tender Document or
- h) Has a close business or family relationship with a professional staff of the Procuring Entity who:
 - i) are directly or indirectly involved in the preparation of the Tender document or specifications of the Contract, and/or the Tender evaluation process of such contract; or
 - ii) would be involved in the implementation or supervision of such Contract unless the conflict stemming from such relationship has been resolved in a manner acceptable to the Procuring Entity throughout the tendering process and execution of the Contract.
- 3.4 A tenderer shall not be involved in corrupt, coercive, obstructive, collusive or fraudulent practice. A tenderer that is proven to have been involved any of these practices shall be automatically disqualified.
- 3.5 A Tenderer (either individually or as a JV member) shall not participate in more than one Tender, except for permitted alternative tenders. This includes participation as a subcontractor in other Tenders. Such participation shall result in the disqualification of all Tenders in which the firm is involved. A firm that is not a tenderer or a JV member may participate as a subcontractor in more than one tender. Members of a joint venture may not also make an individual tender, be a subcontractor in a separate tender or be part of another joint venture for the purposes of the same Tender.
- 3.6 A Tenderer may have the nationality of any country, subject to the restrictions pursuant to ITT 4.8.A Tenderer shall be deemed to have the nationality of a country if the Tenderer is constituted, incorporated or registered in and operates in conformity with the provisions of the laws of that country, as evidenced by its articles of incorporation (or equivalent documents of constitution or association) and its registration documents, as the case may be. This criterion also shall apply to the determination of the nationality of proposed subcontractors or subconsultants for any part of the Contract including related Services.
- 3.7 Tenderer that has been debarred from participating in public procurement shall be ineligible to tender or be awarded a contract. The list of debarred firms and individuals is available from the website of PPRA www.ppra.go.ke.
- 3.8 Tenderers that are state-owned enterprises or institutions may be eligible to compete and be awarded a Contract(s) only if they are accredited by PPRA to be (i) a legal public entity of the state Government and/or public administration, (ii) financially autonomous and not receiving any significant subsidies or budget support from any public entity or Government, and (iii) operating under commercial law and vested with legal rights and liabilities similar to any commercial enterprise to enable it compete with firms in the private sector on an equal basis.
- 3.9 A Firms and individuals may be ineligible if their countries of origin (a) as a matter of law or official regulations, Kenya prohibits commercial relations with that country, or (b) by an act of compliance with a decision of the United Nations Security Council taken under Chapter VII of the Charter of the United Nations, Kenya prohibits any import of goods or contracting of works or services from that country, or any payments to any country, person, or entity in that country. A tenderer shall provide such documentary evidence of eligibility satisfactory to the Procuring Entity, as the Procuring Entity shall reasonably request.
- 3.10 Foreign tenderers are required to source at least forty (40%) percent of their contract inputs (in supplies, subcontracts and labor) from national suppliers and contractors. To this end, a foreign tenderer shall provide in its tender documentary evidence that this requirement is met. Foreign tenderers not meeting this criterion will be automatically disqualified. Information required to enable the Procuring Entity determine if this condition is met shall be provided in for this purpose is be provided in *"SECTION III EVALUATION AND QUALIFICATION CRITERIA, Item 9"*.
- 3.11 Pursuant to the eligibility requirements of ITT 4.10, a tender is considered a foreign tenderer, if the tenderer is not registered in Kenya or if the tenderer is registered in Kenya and has less than 51 percent ownership by Kenyan



Citizens. JVs are considered as foreign tenderers if the individual member firms are not registered in Kenya or if are registered in Kenya and have less than 51 percent ownership by Kenyan citizens. The JV shall not subcontract to foreign firms more than 10 percent of the contract price, excluding provisional sums.

- 3.12 The National Construction Authority Act of Kenya requires that all local and foreign contractors be registered with the National Construction Authority and be issued with a Registration Certificate before they can undertake any construction works in Kenya. Registration shall not be a condition for tender, but it shall be a condition of contract award and signature. A selected tenderer shall be given opportunity to register before such award and signature of contract. Application for registration with National Construction Authority may be accessed from the website www.nca.go.ke.
- 3.13 The Competition Act of Kenya requires that firms wishing to tender as Joint Venture undertakings which may prevent, distort or lessen competition in provision of services are prohibited unless they are exempt in accordance with the provisions of Section 25 of the Competition Act, 2010. JVs will be required to seek for exemption from the Competition Authority. Exemption shall not be a condition for tender, but it shall be a condition of contract award and signature. A JV tenderer shall be given opportunity to seek such exemption as a condition of award and signature of contract. Application for exemption from the Competition Authority of Kenya may be accessed from the website www.cak.go.ke
- 3.14 A Kenyan tenderer shall provide evidence of having fulfilled his/her tax obligations by producing a valid tax clearance certificate or tax exemption certificate issued by the Kenya Revenue Authority.

4. Eligible Goods, Equipment, and Services

- 4.1 Goods, equipment and services to be supplied under the Contract may have their origin in any country that is not eligible under ITT 3.9. At the Procuring Entity's request, Tenderers may be required to provide evidence of the origin of Goods, equipment and services.
- 4.2 Any goods, works and production processes with characteristics that have been declared by the relevant national environmental protection agency or by other competent authority as harmful to human beings and to the environment shall not be eligible for procurement.

5. Tenderer's Responsibilities

- 5.1 The tenderer shall bear all costs associated with the preparation and submission of his/her tender, and the Procuring Entity will in no case be responsible or liable for those costs.
- 5.2 The tenderer, at the tenderer's own responsibility and risk, is encouraged to visit and examine the Site of the Works and its surroundings, and obtain all information that may be necessary for preparing the tender and entering into a contract for construction of the Works. The costs of visiting the Site shall be at the tenderer's own expense.
- 5.3 The Tenderer and any of its personnel or agents will be granted permission by the Procuring Entity to enter upon its premises and lands for the purpose of such visit. The Tenderer shall indemnify the Procuring Entity against all liability arising from death or personal injury, loss of or damage to property, and any other losses and expenses incurred as a result of the inspection.
- 5.4 The tenderer shall provide in the Form of Tender and Qualification Information, a preliminary description of the proposed work method and schedule, including charts, as necessary or required.

B. <u>Contents of Tender Documents</u>

6. Sections of Tender Document

6.1 The tender document consists of Parts 1, 2, and 3, which includes all the sections specified below, and which should be read in conjunction with any Addenda issued in accordance with ITT 8.

PART 1 Tendering Procedures

- i) Section I Instructions to Tenderers (ITT)
- ii) Section II Tender Data Sheet (TDS)
- iii) Section III Evaluation and Qualification Criteria
- iv) Section IV Tendering Forms

PART 2 Works Requirements

- i) Section V Drawings
- ii) Section VI Specifications
- iii) Section VII Bills of Quantities

PART 3 Conditions of Contract and Contract Forms

- i) Section VIII General Conditions of Contract (GCC)
- ii) Section IX Special Conditions of Contract (SC)
- iii) Section X Contract Forms

6.2 The Invitation to Tender Document (ITT) issued by the Procuring Entity is not part of the Contract documents.

6.3 Unless obtained directly from the Procuring Entity, the Procuring Entity is not responsible for the completeness of the Tender document, responses to requests for clarification, the minutes of the pre-Tender meeting (if any), or Addenda to the Tender document in accordance with ITT 8. In case of any contradiction, documents obtained directly from the Procuring Entity shall prevail.

The Tenderer is expected to examine all instructions, forms, terms, and specifications in the Tender Document and to furnish with its Tender all information and documentation as is required by the Tender document.

7. Site Visit

7.1 The Tenderer, at the Tenderer's own responsibility and risk, is encouraged to visit and examine and inspect the Site of the Required Services and its surroundings and obtain all information that may be necessary for preparing the Tender and entering into a contract for the Services. The costs of visiting the Site shall be at the Tenderer's own expense.

8. Pre-Tender Meeting

- 8.1 The Procuring Entity shall specify in the **TDS** if a pre-tender meeting will be held, when and where. The Procuring Entity shall also specify in the **TDS** if a pre-arranged pretender site visit will be held and when. The Tenderer's designated representative is invited to attend a pre-arranged pretender visit of the site of the works. The purpose of the meeting will be to clarify issues and to answer questions on any matter that may be raised at that stage.
- 8.2 The Tenderer is requested to submit any questions in writing, to reach the Procuring Entity not later than the period specified in the **TDS** before the meeting.
- 8.3 Minutes of the pre-Tender meeting and the pre-arranged pretender site visit of the site of the works, if applicable, including the text of the questions asked by Tenderers and the responses given, together with any responses prepared after the meeting, will be transmitted promptly to all Tenderers who have acquired the Tender Documents in accordance with ITT 6.3. Minutes shall not identify the source of the questions asked.
- 8.4 The Procuring Entity shall also promptly publish anonym zed (*no names*) Minutes of the pre-Tender meeting and the pre-arranged pretender visit of the site of the works at the web page identified in the **TDS**. Any modification to the Tender Documents that may become necessary as a result of the pre-tender meeting and the pre-arranged pretender site visit, shall be made by the Procuring Entity exclusively through the issue of an Addendum pursuant to ITT 8 and not through the minutes of the pre-Tender meeting. Nonattendance at the pre-Tender meeting will not be a cause for disqualification of a Tenderer.

9. Clarification and amendments of Tender Documents

9.1 A Tenderer requiring any clarification of the Tender Document shall contact the Procuring Entity in writing at the Procuring Entity's address specified in the **TDS** or raise its enquiries during the pre-Tender meeting and the pre-



arranged pretender visit of the site of the works if provided for in accordance with ITT 8.4. The Procuring Entity will respond in writing to any request for clarification, provided that such request is received no later than the period specified in the **TDS** prior to the deadline for submission of tenders. The Procuring Entity shall forward copies of its response to all tenderers who have acquired the Tender Documents in accordance with ITT 6.3, including a description of the inquiry but without identifying its source. If specified in the **TDS**, the Procuring Entity shall also promptly publish its response at the web page identified in the **TDS**. Should the clarification result in changes to the essential elements of the Tender Documents, the Procuring Entity shall amend the Tender Documents appropriately following the procedure under ITT 8.4.

10. Amendment of Tendering Document

- 10.1 At any time prior to the deadline for submission of Tenders, the Procuring Entity may amend the Tendering document by issuing addenda.
- 10.2 Any addendum issued shall be part of the tendering document and shall be communicated in writing to all who have obtained the tendering document from the Procuring Entity in accordance with ITT 6.3. The Procuring Entity shall also promptly publish the addendum on the Procuring Entity's web page in accordance with ITT 8.4.
- 10.3 To give prospective Tenderers reasonable time in which to take an addendum into account in preparing their Tenders, the Procuring Entity shall extend, as necessary, the deadline for submission of Tenders, in accordance with ITT 25.2 below.

C. Preparation of Tenders

11. Cost of Tendering

11.1 The Tenderer shall bear all costs associated with the preparation and submission of its Tender, and the Procuring Entity shall not be responsible or liable for those costs, regardless of the conduct or outcome of the tendering process.

12. Language of Tender

12.1 The Tender, as well as all correspondence and documents relating to the tender exchanged by the tenderer and the Procuring Entity, shall be written in the English Language. Supporting documents and printed literature that are part of the Tender may be in another language provided they are accompanied by an accurate and notarized translation of the relevant passages into the English Language, in which case, for purposes of interpretation of the Tender, such translation shall govern.

13. Documents Comprising the Tender

- 13.1 The Tender shall comprise the following:
 - a) Form of Tender prepared in accordance with ITT 14;
 - b) Schedules including priced Bill of Quantities, completed in accordance with ITT 14 and ITT 16;
 - c) Tender Security or Tender-Securing Declaration, in accordance with ITT 21.1;
 - d) Alternative Tender, if permissible, in accordance with ITT 15;
 - e) Authorization: written confirmation authorizing the signatory of the Tender to commit the Tenderer, in accordance with ITT 22.3;
 - f) Qualifications: documentary evidence in accordance with ITT 19establishing the Tenderer's qualifications to perform the Contract if its Tender is accepted;
 - g) Conformity: a technical proposal in accordance with ITT 18;
 - h) Any other document required in the **TDS**.
- 13.2 In addition to the requirements under ITT 11.1, Tenders submitted by a JV shall include a copy of the Joint Venture Agreement entered into by all members. Alternatively, a letter of intent to execute a Joint Venture Agreement in the event of a successful Tender shall be signed by all members and submitted with the Tender,



together with a copy of the proposed Agreement. The Tenderer shall chronologically serialize pages of all tender documents submitted.

13.3 The Tenderer shall furnish in the Form of Tender information on commissions and gratuities, if any, paid or to be paid to agents or any other party relating to this Tender.

14. Form of Tender and Schedules

14.1 The Form of Tender and Schedules, including the Bill of Quantities, shall be prepared using the relevant forms furnished in Section IV, Tendering Forms. The forms must be completed without any alterations to the text, and no substitutes shall be accepted except as provided under ITT 20.3. All blank spaces shall be filled in with the information requested.

15. Alternative Tenders

- 15.1 Unless otherwise specified in the **TDS**, alternative Tenders shall not be considered.
- 15.2 When alternative times for completion are explicitly invited, a statement to that effect will be included in the **TDS**, and the method of evaluating different alternative times for completion will be described in Section III, Evaluation and Qualification Criteria.
- 15.3 Except as provided under ITT 13.4 below, Tenderers wishing to offer technical alternatives to the requirements of the Tender Documents must first price the Procuring Entity's design as described in the Tender Documents and shall further provide all information necessary for a complete evaluation of the alternative by the Procuring Entity, including drawings, design calculations, technical specifications, breakdown of prices, and proposed construction methodology and other relevant details. Only the technical alternatives, if any, of the Tenderer with the Winning Tender conforming to the basic technical requirements shall be considered by the Procuring Entity. When specified in the **TDS**, Tenderers are permitted to submit alternative technical solutions for specified parts of the Works, and such parts will be identified in the **TDS**, as will the method for their evaluating, and described in Section VII, Works' Requirements.

16. Tender Prices and Discounts

- 16.1 The prices and discounts (including any price reduction) quoted by the Tenderer in the Form of Tender and in the Bill of Quantities shall conform to the requirements specified below.
- 16.2 The Tenderer shall fill in rates and prices for all items of the Works described in the Bill of Quantities. Items against which no rate or price is entered by the Tenderer shall be deemed covered by the rates for other items in the Bill of Quantities and will not be paid for separately by the Procuring Entity. An item not listed in the priced Bill of Quantities shall be assumed to be not included in the Tender, and provided that the Tender is determined substantially responsive notwithstanding this omission, the average price of the item quoted by substantially responsive Tenderers will be added to the Tender price and the equivalent total cost of the Tender so determined will be used for price comparison.
- 16.3 The price to be quoted in the Form of Tender, in accordance with ITT 14.1, shall be the total price of the Tender, including any discounts offered.
- 16.4 The Tenderer shall quote any discounts and the methodology for their application in the Form of Tender, in accordance with ITT 14.1.
- 16.5 It will be specified in the **TDS** if the rates and prices quoted by the Tenderer are or are not subject to adjustment during the performance of the Contract in accordance with the provisions of the Conditions of Contract, except in cases where the contract is subject to <u>fluctuations and adjustments</u>, not fixed price. In such a case, the Tenderer shall furnish the indices and weightings for the price adjustment formulae in the Schedule of Adjustment Data and the Procuring Entity may require the Tenderer to justify its proposed indices and weightings.
- 16.6 Where tenders are being invited for individual lots (contracts)or for any combination of lots (packages), tenderers wishing to offer discounts for the award of more than one Contract shall specify in their Tender the price reductions applicable to each package, or alternatively, to individual Contracts within the package. Discounts shall be submitted in accordance with ITT 16.4, provided the Tenders for all lots (contracts) are



opened at the same time.

16.7 All duties, taxes, and other levies payable by the Contractor under the Contract, or for any other cause, as of the date 30 days prior to the deadline for submission of Tenders, shall be included in the rates and prices and the total Tender Price submitted by the Tenderer.

17. Currencies of Tender and Payment

17.1 Tenderers shall quote entirely in Kenya Shillings. The unit rates and the prices shall be quoted by the Tenderer in the Bill of Quantities, entirely in Kenya shillings. A Tenderer expecting to incur expenditures in other currencies for inputs to the Works supplied from outside Kenya shall device own ways of getting foreign currency to meet those expenditures.

18. Documents Comprising the Technical Proposal

18.1 The Tenderer shall furnish a technical proposal including a statement of work methods, equipment, personnel, schedule and any other information as stipulated in Section IV, Tender Forms, in sufficient detail to demonstrate the adequacy of the Tenderer's proposal to meet the work's requirements and the completion time.

19. Documents Establishing the Eligibility and Qualifications of the Tenderer

- 19.1 Tenderers shall complete the Form of Tender, included in Section IV, Tender Forms, to establish Tenderer's eligibility in accordance with ITT 4.
- 19.2 In accordance with Section III, Evaluation and Qualification Criteria, to establish its qualifications to perform the Contract the Tenderer shall provide the information requested in the corresponding information sheets included in Section IV, Tender Forms.
- 19.3 A margin of preference will not be allowed. Preference and reservations will be allowed, individually or in joint ventures. Applying for eligibility for Preference and reservations shall supply all information required to satisfy the criteria for eligibility specified in accordance with ITT 33.1.
- 19.4 Tenderers shall be asked to provide, as part of the data for qualification, such information, including details of ownership, as shall be required to determine whether, according to the classification established by the Procuring Entity, <u>a contractor or group of contractors</u> qualifies for a margin of preference. Further the information will enable the Procuring Entity identify any actual or potential conflict of interest in relation to the procurement and/or contract management processes, or a possibility of collusion between tenderers, and thereby help to prevent any corrupt influence in relation to the procurement process or contract management.
- 19.5 The purpose of the information described in ITT 19.4 above overrides any claims to confidentiality which a tenderer may have. There can be no circumstances in which it would be justified for a tenderer to keep information relating to its ownership and control confidential where it is tendering to undertake public sector work and receive public sector funds. Thus, confidentiality will not be accepted by the Procuring Entity as a justification for a Tenderer's failure to disclose, or failure to provide required information on its ownership and control.
- 19.6 The Tenderer shall provide further documentary proof, information or authorizations that the Procuring Entity may request in relation to ownership and control which information on any changes to the information which was provided by the tenderer under ITT 6.3. The obligations to require this information shall continue for the duration of the procurement process and contract performance and after completion of the contract, if any change to the information previously provided may reveal a conflict of interest in relation to the award or management of the contract.
- 19.7 All information provided by the tenderer pursuant to these requirements must be complete, current and accurate as at the date of provision to the Procuring Entity. In submitting the information required pursuant to these requirements, the Tenderer shall warrant that the information submitted is complete, current and accurate as at the date of submission to the Procuring Entity.
- 19.8 If a tenderer fails to submit the information required by these requirements, its tender will be rejected. Similarly, if the Procuring Entity is unable, after taking reasonable steps, to verify to a reasonable degree the information submitted by a tenderer pursuant to these requirements, then the tender will be rejected.



- 19.9 If information submitted by a tenderer pursuant to these requirements, or obtained by the Procuring Entity (whether through its own enquiries, through notification by the public or otherwise), shows any conflict of interest which could materially and improperly benefit the tenderer in relation to the procurement or contract management process, then:
 - i) if the procurement process is still ongoing, the tenderer will be disqualified from the procurement process,
 - ii) if the contract has been awarded to that tenderer, the contract award will be set aside,
 - iii) the tenderer will be referred to the relevant law enforcement authorities for investigation of whether the tenderer or any other persons have committed any criminal offence.
- 19.10 If a tenderer submits information pursuant to these requirements that is incomplete, inaccurate or out-of-date, or attempts to obstruct the verification process, then the consequences ITT 6.7 will ensue unless the tenderer can show to the reasonable satisfaction of the Procuring Entity that any such act was not material, or was due to genuine error which was not attributable to the intentional act, negligence or recklessness of the tenderer.

20. Period of Validity of Tenders

- 20.1 Tenders shall remain valid for the Tender Validity period specified in the **TDS**. The Tender Validity period starts from the date fixed for the Tender submission deadline (as prescribed by the Procuring Entity in accordance with ITT 24). A Tender valid for a shorter period shall be rejected by the Procuring Entity as non-responsive.
- 20.2 In exceptional circumstances, prior to the expiration of the Tender validity period, the Procuring Entity may request Tenderers to extend the period of validity of their Tenders. The request and the responses shall be made in writing. If a Tender Security is requested in accordance with ITT 21.1, it shall also be extended for thirty (30) days beyond the deadline of the extended validity period. A Tenderer may refuse the request without forfeiting its Tender security. A Tenderer granting the request shall not be required or permitted to modify its Tender, except as provided in ITT 20.3.
- 20.3 If the award is delayed by a period exceeding the number of days to be specified in the **TDS** days beyond the expiry of the initial tender validity period, the Contract price shall be determined as follows:
 - a) in the case of **fixed price** contracts, the Contract price shall be the tender price adjusted by the factor specified in the **TDS**;
 - b) in the case of **adjustable price** contracts, no adjustment shall be made; or in any case, tender evaluation shall be based on the tender price without taking into consideration the applicable correction from those indicated above.

21. Tender Security

- 21.1 The Tenderer shall furnish as part of its Tender, either a Tender-Securing Declaration or a Tender Security as specified in the **TDS**, in original form and, in the case of a Tender Security, in the amount and currency specified in the **TDS**. A Tender-Securing Declaration shall use the form included in Section IV, Tender Forms.
- 21.2 If a Tender Security is specified pursuant to ITT 21.1, the Tender Security shall be a demand guarantee in any of the following forms at the Tenderer's option:
 - a) an unconditional Bank Guarantee issued by reputable commercial bank); or
 - b) an irrevocable letter of credit;
 - c) a Banker's cheque issued by a reputable commercial bank; or
 - d) another security specified **in the TDS**,
- 21.3 If an unconditional bank guarantee is issued by a bank located outside Kenya, the issuing bank shall have a correspondent bank located in Kenya to make it enforceable. The Tender Security shall be valid for thirty (30) days beyond the original validity period of the Tender, or beyond any period of extension if requested under ITT 20.2.
- 21.4 If a Tender Security or Tender-Securing Declaration is specified pursuant to ITT 21.1, any Tender not accompanied by a substantially responsive Tender Security or Tender-Securing Declaration shall be rejected by the Procuring Entity as non-responsive.
- 21.5 If a Tender Security is specified pursuant to ITT 21.1, the Tender Security of unsuccessful Tenderers shall be returned as promptly as possible upon the successful Tenderer's signing the Contract and furnishing the



Performance Security and any other documents required in the **TDS**. The Procuring Entity shall also promptly return the tender security to the tenderers where the procurement proceedings are terminated, all tenders were determined nonresponsive or a bidder declines to extend tender validity period.

- 21.6 The Tender Security of the successful Tenderer shall be returned as promptly as possible once the successful Tenderer has signed the Contract and furnished the required Performance Security, and any other documents required in the **TDS**.
- 21.7 The Tender Security may be forfeited or the Tender-Securing Declaration executed:
 - e) if a Tenderer withdraws its Tender during the period of Tender validity specified by the Tenderer on the Form of Tender, or any extension thereto provided by the Tenderer; or
 - f) if the successful Tenderer fails to:
 - i) sign the Contract in accordance with ITT 50; or
 - ii) furnish a Performance Security and if required in the **TDS**, and any other documents required in the **TDS**.
- 21.8 Where tender securing declaration is executed, the Procuring Entity shall recommend to the PPRA that PPRA debars the Tenderer from participating in public procurement as provided in the law.
- 21.9 The Tender Security or the Tender-Securing Declaration of a JV shall be in the name of the JV that submits the Tender. If the JV has not been legally constituted into a legally enforceable JV at the time of tendering, the Tender Security or the Tender-Securing Declaration shall be in the names of all future members as named in the letter of intent referred to in ITT 4.1 and ITT 11.2.
- 21.10A tenderer shall not issue a tender security to guarantee itself.

22. Format and Signing of Tender

- 22.1 The Tenderer shall prepare one original of the documents comprising the Tender as described in ITT 13 and clearly mark it "ORIGINAL." Alternative Tenders, if permitted in accordance with ITT 15, shall be clearly marked "ALTERNATIVE." In addition, the Tenderer shall submit copies of the Tender, in the number specified in the **TDS** and clearly mark them "COPY." In the event of any discrepancy between the original and the copies, the original shall prevail.
- 22.2 Tenderers shall mark as "CONFIDENTIAL" all information in their Tenders which is confidential to their business. This may include proprietary information, trade secrets, or commercial or financially sensitive information.
- 22.3 The original and all copies of the Tender shall be typed or written in indelible ink and shall be signed by a person duly authorized to sign on behalf of the Tenderer. This authorization shall consist of a written confirmation as specified in the **TDS** and shall be attached to the Tender. The name and position held by each person signing the authorization must be typed or printed below the signature. All pages of the Tender where entries or amendments have been made shall be signed or initialed by the person signing the Tender.
- 22.4 In case the Tenderer is a JV, the Tender shall be signed by an authorized representative of the JV on behalf of the JV, and to be legally binding on all the members as evidenced by a power of attorney signed by their legally authorized representatives.
- 22.5 Any inter-lineation, erasures, or overwriting shall be valid only if they are signed or initialed by the person signing the Tender.

D. Submission and Opening of Tenders

- 23. Sealing and Marking of Tenders
- 23.1 Depending on the sizes or quantities or weight of the tender documents, a tenderer may use an envelope, package or container. The Tenderer shall deliver the Tender in a single sealed envelope, or in a single sealed package, or in a single sealed container bearing the name and Reference number of the Tender, addressed to the Procuring Entity and a warning not to open before the time and date for Tender opening date. Within the single envelope, package or container, the Tenderer shall place the following separate, sealed envelopes:



- a) in an envelope or package or container marked "ORIGINAL", all documents comprising the Tender, as described in ITT 11; and
- b) in an envelope or package or container marked "COPIES", all required copies of the Tender; and
- c) if alternative Tenders are permitted in accordance with ITT 15, and if relevant:
 - i) in an envelope or package or container marked "ORIGINAL –ALTERNATIVE TENDER", the alternative Tender; and
 - ii) in the envelope or package or container marked "COPIES- ALTERNATIVE TENDER", all required copies of the alternative Tender.

The inner envelopes or packages or containers shall:

- a) bear the name and address of the Procuring Entity.
- b) bear the name and address of the Tenderer; and
- c) bear the name and Reference number of the Tender.
- 23.2 If an envelope or package or container is not sealed and marked as required, the *Procuring Entity* will assume no responsibility for the misplacement or premature opening of the Tender. Tenders that are misplaced or opened prematurely will not be accepted.

24. Deadline for Submission of Tenders

- 24.1 Tenders must be received by the Procuring Entity at the address specified in the **TDS** and no later than the date and time also specified in the **TDS**. When so specified in the **TDS**, Tenderers shall have the option of submitting their Tenders electronically. Tenderers submitting Tenders electronically shall follow the electronic Tender submission procedures specified in the **TDS**.
- 24.2 The Procuring Entity may, at its discretion, extend the deadline for the submission of Tenders by amending the Tender Documents in accordance with ITT 8, in which case all rights and obligations of the Procuring Entity and Tenderers previously subject to the deadline shall thereafter be subject to the deadline as extended.

25. Late Tenders

25.1 The Procuring Entity shall not consider any Tender that arrives after the deadline for submission of tenders, in accordance with ITT 24. Any Tender received by the Procuring Entity after the deadline for submission of Tenders shall be declared late, rejected, and returned unopened to the Tenderer.

26. Withdrawal, Substitution, and Modification of Tenders

- 26.1 A Tenderer may withdraw, substitute, or modify its Tender after it has been submitted by sending a written notice, duly signed by an authorized representative, and shall include a copy of the authorization in accordance with ITT 22.3, (except that withdrawal notices do not require copies). The corresponding substitution or modification of the Tender must accompany the respective written notice. All notices must be:
 - a) prepared and submitted in accordance with ITT 22 and ITT 23 (except that withdrawals notices do not require copies), and in addition, the respective envelopes shall be clearly marked "WITHDRAWAL," "SUBSTITUTION," "MODIFICATION;" and
 - b) received by the Procuring Entity prior to the deadline prescribed for submission of Tenders, in accordance with ITT 24.
- 26.2 Tenders requested to be withdrawn in accordance with ITT 26.1 shall be returned unopened to the Tenderers.
- 26.3 No Tender may be withdrawn, substituted, or modified in the interval between the deadline for submission of Tenders and the expiration of the period of Tender validity specified by the Tenderer on the Form of Tender or any extension thereof.

27. Tender Opening

27.1 Except in the cases specified in ITT 23 and ITT 26.2, the Procuring Entity shall publicly open and read out all Tenders received by the deadline, at the date, time and place specified in the **TDS**, in the presence of Tenderers' designated representatives who chooses to attend. Any specific electronic Tender opening procedures required if electronic Tendering is permitted in accordance with ITT 24.1, shall be as specified in the **TDS**.



- 27.2 First, envelopes marked "WITHDRAWAL" shall be opened and read out and the envelopes with the corresponding Tender shall not be opened, but returned to the Tenderer. No Tender withdrawal shall be permitted unless the corresponding withdrawal notice contains a valid authorization to request the withdrawal and is read out at Tender opening.
- 27.3 Next, envelopes marked "SUBSTITUTION" shall be opened and read out and exchanged with the corresponding Tender being substituted, and the substituted Tender shall not be opened, but returned to the Tenderer. No Tender substitution shall be permitted unless the corresponding substitution notice contains a valid authorization to request the substitution and is read out at Tender opening.
- 27.4 Next, envelopes marked "MODIFICATION" shall be opened and read out with the corresponding Tender. No Tender modification shall be permitted unless the corresponding modification notice contains a valid authorization to request the modification and is read out at Tender opening.
- 27.5 Next, all remaining envelopes shall be opened one at a time, reading out: the name of the Tenderer and whether there is a modification; the total Tender Price, per lot (contract) if applicable, including any discounts and alternative Tenders; the presence or absence of a Tender Security or Tender-Securing Declaration, if required; and any other details as the Procuring Entity may consider appropriate.
- 27.6 Only Tenders, alternative Tenders and discounts that are opened and read out at Tender opening shall be considered further for evaluation. The Form of Tender and pages of the Bills of Quantities are to be initialed by the members of the tender opening committee attending the opening. The number of representatives of the Procuring Entity to sign shall be specified in the **TDS**.
- 27.7 At the Tender Opening, the Procuring Entity shall neither discuss the merits of any Tender nor reject any Tender (except for late Tenders, in accordance with ITT 25.1).

27.8 The Procuring Entity shall prepare minutes of the Tender Opening that shall include, as a minimum:

- a) the name of the Tenderer and whether there is a withdrawal, substitution, or modification;
- b) the Tender Price, per lot (contract) if applicable, including any discounts;
- c) any alternative Tenders;
- d) the presence or absence of a Tender Security, if one was required.
- e) number of pages of each tender document submitted.
- 27.9 The Tenderers' representatives who are present shall be requested to sign the minutes. The omission of a Tenderer's signature on the minutes shall not invalidate the contents and effect of the minutes. A copy of the tender opening register shall be distributed to all Tenderers upon request.

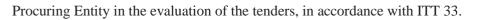
E. Evaluation and Comparison of Tenders

28. Confidentiality

- 28.1 Information relating to the evaluation of Tenders and recommendation of contract award shall not be disclosed to Tenderers or any other persons not officially concerned with the Tender process until information on Intention to Award the Contract is transmitted to all Tenderers in accordance with ITT 46.
- 28.2 Any effort by a Tenderer to influence the Procuring Entity in the evaluation of the Tenders or Contract award decisions may result in the rejection of its tender.
- 28.3 Notwithstanding ITT 28.2, from the time of tender opening to the time of contract award, if a tenderer wishes to contact the Procuring Entity on any **matter related to the tendering process, it shall do so in writing.**

29. Clarification of Tenders

29.1 To assist in the examination, evaluation, and comparison of the tenders, and qualification of the tenderers, the Procuring Entity may, at its discretion, ask any tenderer for a clarification of its tender, given a reasonable time for a response. Any clarification submitted by a tenderer that is not in response to a request by the Procuring Entity shall not be considered. The Procuring Entity's request for clarification and the response shall be in writing. No change, including any voluntary increase or decrease, in the prices or substance of the tender shall be sought, offered, or permitted, except to confirm the correction of arithmetic errors discovered by the



29.2 If a tenderer does not provide clarifications of its tender by the date and time set in the Procuring Entity's request for clarification, its Tender may be rejected.

30. Deviations, Reservations, and Omissions

30.1 During the evaluation of tenders, the following definitions apply:

- a) "Deviation" is a departure from the requirements specified in the tender document;
- b) "Reservation" is the setting of limiting conditions or withholding from complete acceptance of the requirements specified in the tender document; and
- c) "Omission" is the failure to submit part or all of the information or documentation required in the Tender document.

31. Determination of Responsiveness

- 31.1 The Procuring Entity's determination of a Tender's responsiveness is to be based on the contents of the tender itself, as defined in ITT 13.
- 31.2 A substantially responsive Tender is one that meets the requirements of the Tender document without material deviation, reservation, or omission. A material deviation, reservation, or omission is one that, if accepted, would:
 - a) affect in any substantial way the scope, quality, or performance of the Works specified in the Contract; or
 - b) limit in any substantial way, inconsistent with the tender document, the Procuring Entity's rights or the tenderer's obligations under the proposed contract; or
 - c) if rectified, would unfairly affect the competitive position of other tenderers presenting substantially responsive tenders.
- 31.3 The Procuring Entity shall examine the technical aspects of the tender submitted in accordance with ITT 18, to confirm that all requirements of Section VII, Works' Requirements have been met without any material deviation, reservation or omission.
- 31.4 If a tender is not substantially responsive to the requirements of the tender document, it shall be rejected by the Procuring Entity and may not subsequently be made responsive by correction of the material deviation, reservation, or omission.

32. Non-material Non-conformities

- 32.1 Provided that a tender is substantially responsive, the Procuring Entity may waive any non-conformities in the tender.
- 32.2 Provided that a Tender is substantially responsive, the Procuring Entity may request that the tenderer submit the necessary information or documentation, within a reasonable period, to rectify nonmaterial non-conformities in the tender related to documentation requirements. Requesting information or documentation on such non-conformities shall not be related to any aspect of the price of the tender. Failure of the tenderer to comply with the request may result in the rejection of its tender.
- 32.3 Provided that a tender is substantially responsive, the Procuring Entity shall rectify quantifiable nonmaterial non-conformities related to the Tender Price. To this effect, the Tender Price shall be adjusted, for comparison purposes only, to reflect the price of a missing or non-conforming item or component in the manner specified in the **TDS**.

33. Arithmetical Errors

- 33.1 The tender sum as submitted and read out during the tender opening shall be absolute and final and shall not be the subject of correction, adjustment or amendment in any way by any person or entity.
- 33.2 Provided that the Tender is substantially responsive, the Procuring Entity shall handle errors on the following basis:
 - a) Any error detected if considered a major deviation that affects the substance of the tender, shall lead to



disqualification of the tender as non-responsive.

- b) Any errors in the submitted tender arising from a miscalculation of unit price, quantity, and subtotal and total bid price shall be considered as a major deviation that affects the substance of the tender and shall lead to disqualification of the tender as non-responsive. and
- c) if there is a discrepancy between words and figures, the amount in words shall prevail
- 33.3 Tenderers shall be notified of any error detected in their bid during the notification of a ward.

34. Currency provisions

34.1 Tenders will priced be in Kenya Shillings only. Tenderers quoting in currencies other than in Kenya shillings will be determined non-responsive and rejected.

35. Margin of Preference and Reservations

- 35.1 No margin of preference shall be allowed on contracts for small works.
- 35.2 Where it is intended to reserve the contract to specific groups under Small and Medium Enterprises, or enterprise of women, youth and/or persons living with disability, who are appropriately registered as such by the authority to be specified in the **TDS**, a procuring entity shall ensure that the invitation to tender specifically indicates that only businesses/firms belonging to those specified groups are the only ones eligible to tender. Otherwise if no so stated, the invitation will be open to all tenderers.

36. Nominated Subcontractors

- 36.1 Unless otherwise stated in the **TDS**, the Procuring Entity does not intend to execute any specific elements of the Works by subcontractors selected in advance by the Procuring Entity.
- 36.2 Tenderers may propose subcontracting up to the percentage of total value of contracts or the volume of works as specified in the **TDS**. Subcontractors proposed by the Tenderer shall be fully qualified for their parts of the Works.
- 36.3 The subcontractor's qualifications shall not be used by the Tenderer to qualify for the Works unless their specialized parts of the Works were previously designated by the Procuring Entity in the **TDS** as can be met by subcontractors referred to hereafter as 'Specialized Subcontractors', in which case, the qualifications of the Specialized Subcontractors proposed by the Tenderer may be added to the qualifications of the Tenderer.

37. Evaluation of Tenders

- 37.1 The Procuring Entity shall use the criteria and methodologies listed in this ITT and Section III, Evaluation and Qualification Criteria. No other evaluation criteria or methodologies shall be permitted. By applying the criteria and methodologies the Procuring Entity shall determine the Best Evaluated Tender in accordance with ITT 40.
- 37.2 To evaluate a Tender, the Procuring Entity shall consider the following:
 - a) price adjustment due to discounts offered in accordance with IIT16;
 - b) converting the amount resulting from applying (a) and (b) above, if relevant, to a single currency in accordance with IIT39;
 - c) price adjustment due to quantifiable nonmaterial non-conformities in accordance with ITT 30.3; and
 - d) any additional evaluation factors specified **in the TDS** and Section III, Evaluation and Qualification Criteria.
- 37.3 The estimated effect of the price adjustment provisions of the Conditions of Contract, applied over the period of execution of the Contract, shall not be considered in Tender evaluation.
- 37.4 In the case of multiple contracts or lots, Tenderers shall be allowed to tender for one or more lots and the methodology to determine the lowest evaluated cost of the lot (contract) combinations, including any discounts offered in the **Form of Tender**, is specified in Section III, Evaluation and Qualification Criteria.

38. Comparison of Tenders

38.1 The Procuring Entity shall compare the evaluated costs of all substantially responsive Tenders established in accordance with ITT 38.2 to determine the Tender that has the lowest evaluated cost.

39. Abnormally Low Tenders

- 39.1 An Abnormally Low Tender is one where the Tender price, in combination with other elements of the Tender, appears so low that it raises material concerns as to the capability of the Tenderer in regards to the Tenderer's ability to perform the Contract for the offered Tender Price or that genuine competition between Tenderers is compromised.
- 39.2 In the event of identification of a potentially Abnormally Low Tender, the Procuring Entity shall seek written clarifications from the Tenderer, including detailed price analyses of its Tender price in relation to the subject matter of the contract, scope, proposed methodology, schedule, allocation of risks and responsibilities and any other requirements of the Tender document.
- 39.3 After evaluation of the price analyses, in the event that the Procuring Entity determines that the Tenderer has failed to demonstrate its capability to perform the Contract for the offered Tender Price, the Procuring Entity shall reject the Tender.

40. Abnormally High Tenders

- 40.1 An abnormally high price is one where the tender price, in combination with other constituent elements of the Tender, appears unreasonably too high to the extent that the Procuring Entity is concerned that it (the Procuring Entity) may not be getting value for money or it may be paying too high a price for the contract compared with market prices or that genuine competition between Tenderers is compromised.
- 40.2 In case of an abnormally high tender price, the Procuring Entity shall make a survey of the market prices, check if the estimated cost of the contract is correct and review the Tender Documents to check if the specifications, scope of work and conditions of contract are contributory to the abnormally high tenders. The Procuring Entity may also seek written clarification from the tenderer on the reason for the high tender price. The Procuring Entity shall proceed as follows:
 - i) If the tender price is abnormally high based on wrong estimated cost of the contract, the Procuring Entity may accept or not accept the tender depending on the Procuring Entity's budget considerations.
 - ii) If specifications, scope of work and/or conditions of contract are contributory to the abnormally high tender prices, the Procuring Entity shall reject all tenders and may retender for the contract based on revised estimates, specifications, scope of work and conditions of contract, as the case may be.
- 40.3 If the Procuring Entity determines that the Tender Price is abnormally too high because genuine competition between tenderers is compromised (often due to collusion, corruption or other manipulations), the Procuring Entity shall reject all Tenders and shall institute or cause competent Government Agencies to institute an investigation on the cause of the compromise, before retendering.

41. Unbalanced and/or Front-Loaded Tenders

- 41.1 If in the Procuring Entity's opinion, the Tender that is evaluated as the lowest evaluated price is seriously unbalanced and/or front loaded, the Procuring Entity may require the Tenderer to provide written clarifications. Clarifications may include detailed price analyses to demonstrate the consistency of the tender prices with the scope of works, proposed methodology, schedule and any other requirements of the Tender document.
- 41.2 After the evaluation of the information and detailed price analyses presented by the Tenderer, the Procuring Entity may as appropriate:
 - a) accept the Tender; or
 - b) require that the total amount of the Performance Security be increased at the expense of the Tenderer to a level not exceeding a 30% of the Contract Price; or
 - c) agree on a payment mode that eliminates the inherent risk of the Procuring Entity paying too much for undelivered works;or
 - d) reject the Tender,

42. Qualifications of the Tenderer

42.1 The Procuring Entity shall determine to its satisfaction whether the eligible Tenderer that is selected as having submitted the lowest evaluated cost and substantially responsive Tender, meets the qualifying criteria specified in Section III, Evaluation and Qualification Criteria.



- 42.2 The determination shall be based upon an examination of the documentary evidence of the Tenderer's qualifications submitted by the Tenderer, pursuant to ITT 19. The determination shall not take into consideration the qualifications of other firms such as the Tenderer's subsidiaries, parent entities, affiliates, subcontractors (other than Specialized Subcontractors if permitted in the Tender document), or any other firm(s) different from the Tenderer.
- 42.3 An affirmative determination shall be a prerequisite for award of the Contract to the Tenderer. A negative determination shall result in disqualification of the Tender, in which event the Procuring Entity shall proceed to the Tenderer who offers a substantially responsive Tender with the next lowest evaluated price to make a similar determination of that Tenderer's qualifications to perform satisfactorily.
- 42.4 An Abnormally Low Tender is one where the Tender price, in combination with other elements of the Tender, appears so low that it raises material concerns as to the capability of the Tenderer in regards to the Tenderer's ability to perform the Contract for the offered Tender Price.
- 42.5 In the event of identification of a potentially Abnormally Low Tender, the Procuring Entity shall seek written clarifications from the Tenderer, including detailed price analyses of its Tender price in relation to the subject matter of the contract, scope, proposed methodology, schedule, allocation of risks and responsibilities and any other requirements of the Tender document.
- 42.6 After evaluation of the price analyses, if the Procuring Entity determines that the Tenderer has failed to demonstrate its capability to perform the Contract for the offered Tender Price, the Procuring Entity shall reject the Tender.

43. Best Evaluated Tender

- 43.1 Having compared the evaluated prices of Tenders, the Procuring Entity shall determine the Best Evaluated Tender. The Best Evaluated Tender is the Tender of the Tenderer that meets the Qualification Criteria and whose Tender has been determined to be:
 - a) Most responsive to the Tender document; and
 - b) the lowest evaluated price.

44. Procuring Entity's Right to Accept Any Tender, and to Reject Any or All Tenders.

44.1 The Procuring Entity reserves the right to accept or reject any Tender and to annul the Tender process and reject all Tenders at any time prior to Contract Award, without thereby incurring any liability to Tenderers. In case of annulment, all Tenderers shall be notified with reasons and all Tenders submitted and specifically, Tender securities, shall be promptly returned to the Tenderers.

F. Award of Contract

45. Award Criteria

45.1 The Procuring Entity shall award the Contract to the successful tenderer whose tender has been determined to be the Lowest Evaluated Tender.

46. Notice of Intention to enter into a Contract

- 46.1 Upon award of the contract and Prior to the expiry of the Tender Validity Period the Procuring Entity shall issue a Notification of Intention to Enter into a Contract / Notification of award to all tenderers which shall contain, at a minimum, the following information:
 - a) the name and address of the Tenderer submitting the successful tender;
 - b) the Contract price of the successful tender;
 - c) a statement of the reason(s) the tender of the unsuccessful tenderer to whom the letter is addressed was unsuccessful, unless the price information in (c) above already reveals the reason;
 - d) the expiry date of the Standstill Period; and
 - e) instructions on how to request a debriefing and/or submit a complaint during the standstill period;

47. Standstill Period

47.1 The Contract shall not be signed earlier than the expiry of a Standstill Period of 14 days to allow any

dissatisfied tender to launch a complaint. Where only one Tender is submitted, the Standstill Period shall not apply.

47.2 Where a Standstill Period applies, it shall commence when the Procuring Entity has transmitted to each Tenderer the Notification of Intention to Enter **into a Contract with the successful Tenderer.**

48. Debriefing by the Procuring Entity

- 48.1 On receipt of the Procuring Entity's Notification of Intention to Enter into a Contract referred to in ITT 46, an unsuccessful tenderer may make a written request to the Procuring Entity for a debriefing on specific issues or concerns regarding their tender. The Procuring Entity shall provide the debriefing within five days of receipt of the request.
- 48.2 Debriefings of unsuccessful Tenderers may be done in writing or verbally. The Tenderer shall bear its own costs of attending **such a debriefing meeting.**

49. Letter of Award

49.1 Prior to the expiry of the Tender Validity Period and upon expiry of the Standstill Period specified in ITT 42.1, upon addressing a complaint that has been filed within the Standstill Period, the Procuring Entity shall transmit the Letter of Award to the successful Tenderer. The letter of award shall request the successful tenderer to furnish the Performance Security within 21 days of the date of the letter.

50. Signing of Contract

- 50.1 Upon the expiry of the fourteen days of the Notification of Intention to enter into contract and upon the parties meeting their respective statutory requirements, the Procuring Entity shall send the successful Tenderer the Contract Agreement.
- 50.2 Within fourteen (14) days of receipt of the Contract Agreement, the successful Tenderer shall sign, date, and return it to the Procuring Entity.
- 50.3 The written contract shall be entered into within the period specified in the notification of award and before expiry of the tender validity period

51. Appointment of Adjudicator

51.1 The Procuring Entity proposes the person named in the **TDS** to be appointed as Adjudicator under the Contract, at the hourly fee specified in the **TDS**, plus reimbursable expenses. If the Tenderer disagrees with this proposal, the Tenderer should so state in his Tender. If, in the Letter of Acceptance, the Procuring Entity does not agree on the appointment of the Adjudicator, the Procuring Entity will request the Appointing Authority designated in the Special Conditions of Contract (SCC) pursuant to Clause 23.1 of the General Conditions of Contract (GCC), to appoint the Adjudicator.

52. Performance Security

- 52.1 Within twenty-one (21) days of the receipt of the Letter of Acceptance from the Procuring Entity, the successful Tenderer shall furnish the Performance Security and, any other documents required in the **TDS**, in accordance with the General Conditions of Contract, subject to ITT 40.2 (b), using the Performance Security and other Forms included in Section X, Contract Forms, or another form acceptable to the Procuring Entity. A foreign institution providing a bank guarantee shall have a correspondent financial institution located in Kenya, unless the Procuring Entity has agreed in writing that a correspondent bank is not required.
- 52.2 Failure of the successful Tenderer to submit the above-mentioned Performance Security and other documents required in the **TDS**, or sign the Contract shall constitute sufficient grounds for the annulment of the award and forfeiture of the Tender Security. In that event the Procuring Entity may award the Contract to the Tenderer offering the next Best Evaluated Tender.
- 52.3 Performance security shall not be required for contracts estimated to cost less than Kenya shillings five million



shillings.

53. Publication of Procurement Contract

- 53.1 Within fourteen days after signing the contract, the Procuring Entity shall publish the awarded contract at its notice boards and websites; and on the Website of the Authority. At the minimum, the notice shall contain the following information:
 - a) name and address of the Procuring Entity;
 - b) name and reference number of the contract being awarded, a summary of its scope and the selection method used;
 - c) the name of the successful Tenderer, the final total contract price, the contract duration.
 - d) dates of signature, commencement and completion of contract;
 - e) names of all Tenderers that submitted Tenders, and their Tender prices as read out at Tender opening.

54. Procurement Related Complaints and Administrative Review

54.1 The procedures for making Procurement-related Complaints are as specified in the **TDS**.

54.2 A request for administrative review shall be made in the form provided under contract forms.

Section II - Tender Data Sheet (TDS)

The following specific data shall complement, supplement, or amend the provisions in the Instructions to Tenderers (ITT). Whenever there is a conflict, the provisions herein shall prevail over those in ITT.

ITT Reference	PARTICULARS OF APPENDIX TO INSTRUCTIONS TO TENDERS		
	A. General		
ITT 1.1	The name of the contract is PROPOSED DEVELOPMENT OF LAISAMIS , BIASHARA STREET & NORTH HORR FRESH PRODUCE MARKETS (ESP)		
	The reference number of the Contract is:		
	TENDER No: MLPWHUD/SDHUD/UDD/ESP/049/2023-2024 – CLUSTER 49		
B. Contents of	Tender Document		
ITT 8.2	The Tenderer will submit any questions in writing, to reach the Procuring Entity days before the date of tender opening.		
ITT 9.1	For Clarification of Tender purposes, for obtaining further information and for purchasing tender documents, the Procuring Entity's address is:		
	(1) Name of Procuring Entity:		
	State Department of Housing and Urban Development		
	(2) Physical address for hand Courier Delivery to an office:		
	1 st Ngong avenue, Ardhi House, 6 th Floor, Wing B, Room 606		
	(3) Postal Address;		
	P.O. Box 30119-00100 Nairobi		
	(4) Officer to be contacted:		
	Head, Supply Chain Management Services		
	Email: procurementhousingandurban@go.ke		
C. Preparation	n of Tenders		
ITT 15.1	Alternative Tenders shall not be considered.		
ITT 15.2	Alternative times for completion <i>shall not be</i> permitted.		
ITT 16.5	The prices quoted by the Tenderer shall be fixed.		
ITT 20.1	The Tender validity period shall be 120 days.		
ITT 21.1	A Tender Security <i>shall be</i> required. The said Tender Security shall be for Kenya Shillings Two Million (Kshs. 2,000,000) issued by a Reputable Bank Valid for a period of 150 days from the tender opening date.		
ITT 22.1	In addition to the original of the Tender, the number of copies is: One soft copy in PDF which is a replica of the original bid document submitted.		
ITT 22.3	The written confirmation of authorization to sign on behalf of the Tenderer shall consist of: <i>Power of Attorney</i>		

ITT Reference	PARTICULARS OF APPENDIX TO INSTRUCTIONS TO TENDERS		
D. Submission a	D. Submission and Opening of Tenders		
ITT 24.1	(A) For <u>Tender submission purposes</u> only, the Procuring Entity's address is:		
	 (1) Name of Procuring Entity: State Department of Housing and Urban Development 		
	(2) Postal Address Principal Secretary, State Department of Housing and Urban Development P.O. Box 30119-00100 Nairobi		
	(3) Physical address for hand Courier Delivery to an office or Tender Box: 1 st Ngong avenue, Ardhi House, 6 th Floor, Tender box		
	(4) Date and time for submission of Tenders: 24 th August, 2023 at 11.00 a.m.		
	(5) Tenderers shall not submit tenders electronically.		
ITT 27.1	The Tender opening shall take place at the time and the address for Opening of Tenders provided below:		
	 (1) Name of Procuring Entity: State Department of Housing and Urban Development 		
	 Physical address for the location: 1st Ngong avenue, Ardhi House, 6th Floor, Boardroom 		
	(3) Date and time of tender opening. 24 th August, 2023 at 11.00 a.m.		
ITT 27.6	The number of representatives of the Procuring Entity to sign is: as guided by the Public Procurement and Asset Disposal Act, 2015 and all amendments thereafter and attendant Regulations.		
E. Evaluation, a	Evaluation, and Comparison of Tenders		
ITT 32.3	The adjustment shall be based on the <i>highest</i> price of the item or component as quoted in other substantially responsive Tenders. If the price of the item or component cannot be derived from the price of other substantially responsive Tenders, the Procuring Entity shall use its best estimate.		
ITT 37.2 (d)	Additional requirements apply. These are detailed in the evaluation criteria in Section III, Evaluation and Qualification Criteria.		
ITT 51.1	The person named to be appointed as Adjudicator is Nairobi Centre for International Arbitration at an hourly fee to be determined guided by fees guidelines.		
ITT 52.2	Other documents required are : None		
ITT 54.1	The procedures for making a Procurement-related Complaints are detailed in the "Regulations" available from the PPRA Website <u>www.ppra.go.ke</u> or email <u>complaints@ppra.go.ke</u> . If a Tenderer wishes to make a Procurement-related Complaint, the Tenderer should submit its complaint following these procedures, in writing (by the quickest means available, that is either by hand delivery or email to:		
	For the attention: Director General		
	Title/position: Director General		
	Procuring Entity: Public Procurement Regulatory Authority		

ITT Reference	PARTICULARS OF APPENDIX TO INSTRUCTIONS TO TENDERS	
Email address: <u>complaints@ppra.go.ke</u> In summary, a Procurement-related Complaint may challenge any of the following:		
	(i) the terms of the Tender Documents; and(ii) the Procuring Entity's decision to award the contract.	



SECTION III - EVALUATION AND QUALIFICATION CRITERIA

10 GENERAL PROVISIONS

- 11 This section contains the criteria that the Employer shall use to evaluate tender and qualify tenderers. No other factors, methods or criteria shall be used other than specified in this tender document. The Tenderer shall provide all the information requested in the forms included in Section IV, Tendering Forms. The Procuring Entity shall use **the Standard Tender Evaluation Document for Goods and Works** for evaluating Tenders.
- 12 Wherever a Tenderer is required to state a monetary amount, Tenderers should indicate the Kenya Shilling equivalent using the rate of exchange determined as follows:
 - a) For construction turnover or financial data required for each year Exchange rate prevailing on the last day of the respective calendar year (in which the amounts for that year is to be converted) was originally established.
 - b) Value of single contract Exchange rate prevailing on the date of the contract signature.
 - (a) Exchange rates shall be taken from the publicly available source identified in the ITT 14.3. Any error in determining the exchange rates in the Tender may be corrected by the Procuring Entity.

13 EVALUATION AND CONTRACT AWARD CRITERIA

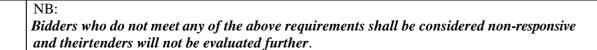
The Procuring Entity shall use the criteria and methodologies listed in this Section to evaluate tenders and arrive at the Lowest Evaluated Tender. The tender that(i) meets the qualification criteria, (ii) has been determined to be substantially responsive to the Tender Documents, and (iii) is determined to have the Lowest Evaluated Tender price shall be selected for award of contract.

2.0 PRELIMINARY EXAMINATION FOR DETERMINATION OF RESPONSIVENESS

The Procuring Entity will start by examining all tenders to ensure they meet in all respects the eligibility criteria and other mandatory requirements in the ITT, and that the tender is complete in all aspects in meeting the requirements provided for in the preliminary evaluation criteria outlined below. The Standard Tender Evaluation Report Document for Goods and Works for evaluating Tenders provides very clear guide on how to deal with review of these requirements. Tenders that do not pass the Preliminary Examination will be considered non- responsive and will not be considered further.

The following mandatory requirements shall be used for determination of Responsiveness at the preliminary evaluation

	PRELIMINARY EVALUATION CRITERIA / MANDATORY REQUIREMENTS FOR		
S/No	MAIN CONTRACTOR		
MR1	Dully filled, signed and stamped form of tender prepared in accordance with ITT 14		
MR2	Provide proof of registration with the National Construction Authority for Building Works category NCA 5 and above with current annual contractors practicing license.		
MR3	3 Original Tender document must be TAPE-BOUND and submitted alongside with a Soft Copy a per TDS 22.1. Tender documents submitted as spiral bound or in a box file SHALL AUTOMATICALLY BE DISQUALIFIED . In addition, the documents must be chronological serialized including the attachments.		
MR4	A Tender Security <i>shall be</i> required. The said Tender Security shall be for Kenya Shillings Two Million (Kshs. 2,000,000) issued by a Reputable Bank Valid for a period of 150 days from the tender opening date.		
MR5	Provide proof of power of attorney (of tender signatory if not director of the company/partner, signed and stamped by Commissioner of Oaths).		
MR6	Certificate of Incorporation/ Registration.		
MR7	Valid Tax Compliance Certificate.		
MR8	Dully filled, signed and stamped Confidential Business Questionnaire.		
MR9	Valid CR12 form showing the list of directors /shareholding (issued within the last 12months of tender submission) or National Identity Card(s) for Sole Proprietorship/Partnership-		



30 TENDER EVALUATION (ITT 35)

Price evaluation: in addition to the criteria listed in ITT 35.2 (a) – (d) the following criteria shall apply:

(i) Alternative Completion Times, if permitted under ITT13.2, will be evaluated as follows:

.....

(ii) Alternative Technical Solutions for specified parts of the Works, if permitted under ITT 13.4, will be evaluated as follows:

(iii) Other Criteria; if permitted under ITT 35.2(j):

· · · · ·

4.0 MULTIPLE CONTRACTS

4.1 Multiple contracts will be permitted in accordance with ITT 35.4. Tenderers are evaluated on basis of Lots and a lowest evaluated tenderer identified for each Lot. The Procuring Entity will award of Contracts as prescribed below:

The Procuring Entity will consider all possible combinations of won Lots [contract(s)] and determine the combination with the lowest evaluated price. Tenders will then be awarded to the Tenderer or Tenderers in the combination provided the tenderer meets the aggregate Eligibility and Qualification Criteria for all the won Lots.

5.0 ALTERNATIVE TENDERS (ITT 13.1)

Alternative Tenders (ITT 13.1)

An alternative if permitted under ITT 3.1, will be evaluated as follows:

The Procuring Entity shall consider Tenders offered for alternatives as specified in Part 2 - Works requirements. Only the technical alternatives, if any, of the Tenderer with the Best Evaluated Tender conforming to the basic technical requirements shall be considered by the Procuring Entity.

60 MARGIN OF PREFERENCE

- 61 If the TDS so specifies, the Procuring Entity will grant a margin of preference of fifteen percent (15%) to be loaded on evaluated prices of the foreign tenderers, where the percentage of shareholding of Kenyan citizens is less than fifty- one percent (51%).
- 62 Contractors shall be asked to provide, as part of the data for qualification, such information, including details of ownership, as shall be required to determine whether, according to the classification established by the Procuring Entity, a particular contractor or group of contractors qualifies for a margin of preference.
- 63 After Tenders have been received and reviewed by the Procuring Entity, responsive Tenders shall be assessed to ascertain their percentage of shareholding of Kenyan citizens. Responsive tenders shall be classified into the following groups:
 - i) *Group A:* tenders offered by Kenyan Contractors and other Tenderers where Kenyan citizens hold shares of over fifty one percent (51%).
 - ii) *Group B:* tenders offered by foreign Contractors and other Tenderers where Kenyan citizens hold shares of less than fifty one percent (51%).
- 64 All evaluated tenders in each group shall, as a first evaluation step, be compared to determine the lowest tender, and the lowest evaluated tender in each group shall be further compared with each other. If, as a result of this comparison, a tender from Group A is the lowest, it shall be selected for the award of contract. If a tender from Group B is the lowest, an amount equal to the percentage indicated in Item 6.1 of the respective tender price, including unconditional discounts and excluding provisional sums and the cost of day works, if any, shall be

added to the evaluated price offered in each tender from Group B. All tenders shall then be compared using new prices with added prices to Group B and the lowest evaluated tender from Group A. If the tender from Group A is still the lowest tender, it shall be selected for award. If not, the lowest evaluated tender from Group B based on the first evaluation price shall be selected.

7. Post qualification and Contract ward (ITT 39), more specifically,

- a) In case the tender <u>was subject to post-qualification</u>, the contract shall be awarded to the lowest evaluated tenderer, subject to confirmation of pre-qualification data, if so required.
- b) In case the tender <u>was not subject to post-qualification</u>, the tender that has been determined to be the lowest evaluated tenderer shall be considered for contract award, subject to <u>meeting each of the following conditions</u>.
 - (i.) The Tenderer shall demonstrate that it has access to, or has available, liquid assets, unencumbered real assets, lines of credit, and other financial means (independent of any contractual advance payment) sufficient to meet the construction cash flow of Kenya Shillings Seventy-Five Million (Kshs. 75,000,000).
 - (ii.) Minimum <u>average</u> annual construction turnover of Kenya Shillings Three Hundred Million (Kshs. 300,000,000), equivalent calculated as total certified payments received for contracts in progress and/or completed within the last three (3) years.
 - (iii.) At least Three (3) no. of contract(s) of a similar nature executed within Kenya, or the East African Community or a broad, that have been satisfactorily and substantially completed as a prime contractor, or joint venture member or sub-contractor each of minimum value Kenya shillings One Hundred Million (Kshs. 100,000,000) equivalent.

No.	Position	Total Work Experience (years)	Experience In Similar Works (years)
1	Project Manager (Bachelor of Architecture OR Bachelor of Quantity Surveying OR Civil Engineering OR Contract Management, all registered with relevant professional bodies).	10	5
2	Site Agent (Bachelor or Diploma in Architecture OR Quantity Surveying OR Civil Engineering, all registered with relevant professional bodies).	10	5
2	General Foreman (Higher Diploma in Building Construction OR Construction Management OR Contract Management OR Civil Engineering)	10	5

(iv.) Contractor's Representative and Key Personnel, which are specified as:

(v.) Contractors key equipment listed on the table "Contractor's Equipment" below and more specifically listed as:

No.	Equipment Type and Characteristics	Minimum Number required
1	Concrete Mixer Type 5/3.5	3
2	Concrete dumper 0.5 cu.m	3

3	Concrete vibrator poker type N.D. 50 mm	3
4	Tipper Truck 15 ton.	3
5	Dumpy level 1	3

- (vi.) Further Evaluation shall be conducted after Preliminary examination for Determination of Responsiveness. The said further evaluation shall comprise of the Detailed technical examination and financial evaluation.
- (vii.) Finally, tenders attaining the minimum score of 70 points in detailed technical evaluation shall be subjected to financial evaluation and comparison to determine the lowest evaluated price of the tender.

a) History of non-performing contracts:

Tenderer and each member of JV in case the Tenderer is a JV, shall demonstrate that Nonperformance of a contract did not occur because of the default of the Tenderer, or the member of a JV in the last *Three years*. The required information shall be furnished in the appropriate form.

b) Pending Litigation

Financial position and prospective long-term profit ability of the Single Tenderer, and in the case the Tenderer is a JV, of each member of the JV, shall remain sound according to criteria established with respect to Financial Capability under Paragraph (i) above if all pending litigation will be resolved against the Tenderer. Tenderer shall provide information on pending litigations in the appropriate form.

c) Litigation History

There shall be no consistent history of court/arbitral award decisions against the Tenderer, in the last **Three Years**. All parties to the contract shall furnish the information in the appropriate form about any litigation or arbitration resulting from contracts completed or on going under its execution over the years specified. A consistent history of awards against the Tenderer or any member of a JV may result in rejection of the tender.

7 DUE DILIGENCE

Pursuant to Section 83 of the Public Procurement and Assets Disposal Act, 2015 and the attendant regulations, due diligence shall be conducted on the lowest recommended bidder before award. The due diligence shall be conducted on the following basis inter alia:

- (i) The bidder shall be assessed on the financial and the technical to carry out the project. In carrying out the due diligence the Contractor shall be requested to authorize or provide their current Bank statements to assess their financial capacity and capability.
- (ii) The bidder if currently or previously engaged on other projects in the State Department shall be assessed on their current performance and delivery on those projects. Contractors with a poor performance record shall not be recommended for award.
- (iii) The Bidder shall be required to further demonstrate that they can deliver on the project milestones within the stipulated timelines.



(iv) The State Department shall make its recommendations on the basis of multiple Contracts as stipulated under Clause 4 Multiple Contracts section III-Evaluation and Qualification Criteria.

Detailed Technical Examination

Award of points for the Technical Evaluation will be as follows: -

No	Parameter	Maximum Points
1	Key personnel	20
2	General Experience	10
3	Specific Construction Experience	15
4	Schedules of contractor's equipment	15
5	Audited Financial Report for the for the last 3 years	15
6	Evidence of Financial Resources	10
7	Detailed works program and methodology	15
	Total	100

Item	Description	Points Scored	Max. Points
1	Key Personnel as detailed under clause 4 b (iv) of theEvaluation CriteriaNB: Attach Curriculum Vitae and certificates		
	 Project Manager for the firm With relevant qualifications With over 8 years general experience and over 5 years' experience in similar works With experience below the requirements With no relevant experience 		8
	 Site Agent with the relevant Qualifications With relevant qualifications With over 7 years general experience and over 5 years'experience in similar works With experience below the requirements With no relevant experience 		7
	 General Foreman/Site Surveyor With relevant qualifications With over 7 years general experience and over 5 years' experience in similar works With experience below the requirements With no relevant experience 		5
2.	General Experience		
	 Has been practicing as a Contractor for the last 5 years. Experience as Contractor below 5 years No Experience as a Contractor 		10

3.	Specific Experience (a max of 3No. Projects)	15
	• Project of similar nature, complexity and magnitude	
	• Project of similar nature but of lower value than the	
	one in consideration.	
	• Not undertaken/completed project of similar nature.	

4.	Schedules of contractor's equipment	15
	For each specific equipment required in the construction	
	work being tendered for. (All the categories listed to be	
	considered and 3 points will be awarded for meeting each	
	category)	
5.	Financial report	15
	Audited financial report last Three [3]	
	years (2019, 2020 & 2021)	
	• Turn over greater or equal to 1.5 times the cost of	
	the project.	
	• Turn over greater or equal to the cost of the project	
	• Turn over below the cost of the project	
6.	Evidence of financial resources (cash in hand, lines of	10
0.	credit, over draft facility etc.)	10
	Has financial resources equal or above the cost of the	
	project	
	 50% of the cost of the project 	
	 Has financial resources below 50% of the cost of the 	
	project	
	 Has not demonstrated/given evidence for the 	
	financial resources	
7.	Detailed works program outlining the methodology of	15
	implementing the project to completion including the	
	defects liability period.	
	• Adequacy of the proposed Works program and	
	methodology.	
	No works program or methodology provided.	
	TOTAL POINTS	100
	MINIMUM POINTS	

NB: Tenders attaining the minimum score of 70 points in detailed technical evaluation shall be subjected to financial evaluation and comparison to determine the lowest evaluated price of the tender.



1. QUALIFICATION FORM SUMMARY

1	2	3	4	5
Item No.	Qualification Subject	Qualification Requirement	Document To be Completed by Tenderer	For Procuring Entity's Use (Qualification met or Not Met)
1	Nationality	Nationality in accordance with ITT 3.6	Forms ELI – 1.1 and 1.2, with attachments	
2	Tax Obligations for Kenyan Tenderers	Has produced a current tax clearance certificate or tax exemption certificate issued by the the Kenya Revenue Authority in accordance with ITT 3.14.	Form of Tender	
4	PPRA Eligibility	Not having been declared ineligible by the PPRA as described in ITT 3.8	Form of Tender	
7	History of Non-Performing Contracts	Non-performance of a contract did not occur as a result of contractor default since 1 st January 2021	Form CON-2	
8	Suspension Based on Execution of Tender/Proposal Securing Declaration by the Procuring Entity	Not under suspension based on-execution of a Tender/Proposal Securing Declaration pursuant to ITT 19.9	Form of Tender	
9	Pending Litigation	Tender's financial position and prospective long-term profitability still sound according to criteria established in 3.1 and assuming that all pending litigation will NOT be resolved against the Tenderer.	Form CON – 2	
10	Litigation History	No consistent history of court/arbitral award decisions against the Tenderer since 1 st January 2022	Form CON – 2	
11	Financial Capabilities	(i) The Tenderer shall demonstrate that it has access to, or has available, liquid assets, unencumbered real assets, lines of credit, and other financial means (independent of any contractual advance payment) sufficient to meet the construction cash flow requirements estimated as Kenya	Form FIN – 3.1, with attachments	

26



1	2	3	4	5
Item No.	Qualification Subject	Qualification Requirement	Document To be Completed by Tenderer	For Procuring Entity's Use (Qualification met or Not Met)
		Shillings Seventy-Five Million (Kshs 75,000,000) equivalent for the subject contract(s) net of the Tenderer's other commitments.		
		(ii) The Tenderers shall also demonstrate, to the satisfaction of the Procuring Entity, that it has adequate sources of finance to meet the cash flow requirements on works currently in progress and for future contract commitments.		
		(iii) The audited balance sheets or, if not required by the laws of the Tenderer's country, other financial statements acceptable to the Procuring Entity, for the last <i>Three</i> years shall be submitted and must demonstrate the current soundness of the Tenderer's financial position and indicate its prospective long-term profitability.		
12	Average Annual Construction Turnover	Minimum average annual construction turnover of Kenya Shillings Three Hundred Million (Kshs. 300,000,000) , equivalent calculated as total certified payments received for contracts in progress and/or completed within the last <i>Three</i> years, divided by <i>Three</i> years	Form FIN – 3.2	
13	General Construction Experience	Experience under construction contracts in the role of prime contractor, JV member, sub-contractor, or management contractor for at least the last <i>Five (5)</i> years, starting 1 st January 2018.	Form EXP – 4.1	
	Specific Construction & Contract Management Experience	A minimum number of <i>Three</i> (3) similar contracts specified below that have been satisfactorily and substantially completed as a prime contractor, joint venture member, management contractor or sub-contractor between 1st January 2018 and tender submission deadline, (number) contracts, each of minimum value Kenya Shillings One Hundred Million (Kshs. 100,000,000) equivalent.	Form EXP 4.2(a)	



28	1	2	3	4	5
	Item No.	Qualification Subject	Qualification Requirement	Document To be Completed by Tenderer	For Procuring Entity's Use (Qualification met or Not Met)
			 The similarity of the contracts shall be based on the following: the minimum key requirements in terms of physical size, complexity, construction method, technology and/or other characteristics including part of the requirements that may be met by specialized subcontractors 		



SECTION IV - QUALIFICATION FORMS

1. FORM EQU: EQUIPMENT

The Tenderer shall provide adequate information to demonstrate clearly that it has the capability to meet the requirements for the key equipment listed in Section III, Evaluation and Qualification Criteria. A separate Form shall be prepared for each item of equipment listed, or for alternative equipment proposed by the Tenderer.

Item of equipm	ent			
Equipment information	Name of manufactor	cturer		Model and power rating
	Capacity			Year of manufacture
Current status	Current location			
	Details of current	t commitments		
Source	Indicate source of the equipment			
	□ Owned	□ Rented	□ Leased	□ Specially manufactured

Omit the following information for equipment owned by the Tenderer.

Owner	Name of owner			
	Address of owner			
	Telephone	Contact name and title		
	Fax	Telex		
Agreements	Details of rental / lease / manufacture agreem	nents specific to the project		

2. FORM PER -1

Contractor's Representative and Key Personnel Schedule

Tenderers should provide the names and details of the suitably qualified Contractor's Representative and Key Personnel to perform the Contract. The data on their experience should be supplied using the Form PER-2 below for each candidate.

Contractor' Representative and Key Personnel

1.	Title of position: Contrac	ctor's Representative		
	Name of candidate:			
	Duration of	[insert the whole period (start and end dates) for which this position will be		
	appointment:	engaged]		
	Time commitment: for	[insert the number of days/week/months/ that has been scheduled for this		
	this position:	position]		
	Expected time schedule	[insert the expected time schedule for this position (e.g. attach high level Gantt		
	for this position:	chart]		
2.	Title of position: []		
	Name of candidate:			
	Duration of	[insert the whole period (start and end dates) for which this position will be		
	appointment:	engaged]		
	Time commitment: for	[insert the number of days/week/months/ that has been scheduled for this		
	this position:	position]		
	Expected time schedule	[insert the expected time schedule for this position (e.g. attach high level Gantt		
	for this position:	chart]		
3.	Title of position: []		
	Name of candidate:			
	Duration of	[insert the whole period (start and end dates) for which this position will be		
	appointment:	engaged]		
	Time commitment: for	[insert the number of days/week/months/ that has been scheduled for this		
	this position:	position]		
	Expected time schedule	[insert the expected time schedule for this position (e.g. attach high level Gantt		
	for this position:	chart]		
4.	Title of position: []		
	Name of candidate:			
	Duration of	[insert the whole period (start and end dates) for which this position will be		
	appointment:	engaged]		
	Time commitment: for	[insert the number of days/week/months/ that has been scheduled for this		
	this position:	position]		
	Expected time schedule	[insert the expected time schedule for this position (e.g. attach high level Gantt		
	for this position:	chart]		
5.	Title of position: []		
	Name of candidate:			
	Duration of	[insert the whole period (start and end dates) for which this position will be		
	appointment:	engaged]		
	Time commitment: for	[insert the number of days/week/months/ that has been scheduled for this		
	this position:	position]		
	Expected time schedule	[insert the expected time schedule for this position (e.g. attach high level Gantt		
	for this position:	chart]		



3. FORM PER-2:

Resume and Declaration - Contractor's Representative and Key Personnel.

Summarize professional experience in reverse chronological order. Indicate particular technical and managerial experience relevant to the project.

Name of Ten	derer	
Position [#1]:	[title of position from Form PE	R-1]
Personnel information	Name:	Date of birth:
	Address:	E-mail:
	Professional qualifications:	
	Academic qualifications:	
	Language proficiency: [langu	age and levels of speaking, reading and writing skills]
Details		
	Address of Procuring Entity:	
	Telephone:	Contact (manager / personnel officer):
	Fax:	
	Job title:	Years with present Procuring Entity:

Summarize professional experience in reverse chronological order. Indicate particular technical and managerial experience relevant to the project.

Project	Role	Duration of involvement	Relevant experience
[main project details]	[role and responsibilities on the project]	[time in role]	[describe the experience relevant to this position]



Declaration

I, the undersigned *[insert either "Contractor's Representative" or "Key Personnel" as applicable]*, certify that to the best of my knowledge and belief, the information contained in this Form PER-2 correctly describes myself, my qualifications and my experience.

I confirm that I am available as certified in the following table and throughout the expected time schedule for this position as provided in the Tender:

Commitment	Details
Commitment to duration of contract:	[insert period (start and end dates) for which this Contractor's Representative or Key Personnel is available to work on this contract]
Time commitment:	[insert period (start and end dates) for which this Contractor's Representative or Key Personnel is available to work on this contract]

I understand that any misrepresentation or omission in this Form may:

- a) be taken into consideration during Tender evaluation;
- b) result in my disqualification from participating in the Tender;
- c) result in my dismissal from the contract.

Name of Contractor's Representative or Key Personnel: [insert name]

Signature:

Date: (day month year): ______ Countersignature

of authorized representative of the Tenderer:

Signature:_____ Date: (day month

year):



To establish its qualifications to perform the contract in accordance with Section III, Evaluation and Qualification Criteria the Tenderer shall provide the information requested in the corresponding Information Sheets included hereunder.

4.1 FORM ELI -1.1

Tenderer Information Form

Date: ___

ITT No. and title: _____

Tenderer's name
In case of Joint Venture (JV), name of each member:
Tenderer's actual or intended country of registration:
[indicate country of Constitution]
Tenderer's actual or intended year of incorporation:
Tenderer's legal address [in country of registration]:
Tenderer's authorized representative information
Name:
Address:
Telephone/Fax numbers:
E-mail address:
1. Attached are copies of original documents of
Articles of Incorporation (or equivalent documents of constitution or association), and/or documents of registration of the legal entity named above, in accordance with ITT 3.6
□ In case of JV, letter of intent to form JV or JV agreement, in accordance with ITT 3.5
In case of state-owned enterprise or institution, in accordance with ITT 3.8, documents establishing:
• Legal and financial autonomy
 Operation under commercial law Establishing that the Tenderer is not under the supervision of the Procuring Entity
2. Included are the organizational chart, a list of Board of Directors, and the beneficial ownership.



Tenderer's JV Information Form (to be completed for each member of Tenderer's JV)

Date: _____

TT No. and title:
Tenderer's JV name:
JV member's name:
JV member's country of registration:
JV member's year of constitution:
JV member's legal address in country of constitution:
JV member's authorized representative information
Name:
Address:
Telephone/Fax numbers:
E-mail address:
1. Attached are copies of original documents of
□ Articles of Incorporation (or equivalent documents of constitution or association), and/or registration documents of the legal entity named above, in accordance with ITT 3.6.
\Box In case of a state-owned enterprise or institution, documents establishing legal and financial autonomy, operation in accordance with commercial law, and that they are not under the supervision of the Procuring Entity, in accordance with ITT 3.8.

2. Included are the organizational chart, a list of Board of Directors, and the beneficial ownership.

4.3 <u>FORM CON – 2</u>

Historical Contract Non-Performance, Pending Litigation and Litigation History

Tenderer's Name: ______ Date: ______ JV Member's Name______ ITT No. and title: ______

Non-Performed Contracts in accordance with Section III, Evaluation and Qualification Criteria
Contract non-performance did not occur since 1st January *[insert year]* specified in Section III,
Evaluation and Qualification Criteria, Sub-Factor 2.1.

Contract(s) not performed since 1st January *[insert year]* specified in Section III, Evaluation and Qualification Criteria, requirement 2.1

Year	Non- performed portion of contract	Contract Identification	Total Contract Amount (current value, currency, exchange rate and Kenya Shilling equivalent)
[insert year]	[insert amount and percentage]	Contract Identification: [indicate complete contract name/ number, and any other identification] Name of Procuring Entity: [insert full name] Address of Procuring Entity: [insert street/city/country] Reason(s) for nonperformance: [indicate main reason(s)]	[insert amount]
	0	nce with Section III, Evaluation and Qualification Criteria in accordance with Section III, Evaluation and Qualification	on Criteria, Sub-

Factor 2.3.

Pending litigation in accordance with Section III, Evaluation and Qualification Criteria, Sub-Factor 2.3 as indicated below.

Year of dispute	Amount in dispute (currency)	Contract Identification	Total Contract Amount (currency), Kenya Shilling Equivalent (exchange rate)
		Contract Identification:	
		Name of Procuring Entity:	
		Address of Procuring Entity:	
		Matter in dispute:	
		Party who initiated the dispute:	
		Status of dispute:	
		Contract Identification:	
		Name of Procuring Entity:	
		Address of Procuring Entity:	
		Matter in dispute:	
		Party who initiated the dispute:	
		Status of dispute:	
Litigation H	listory in accordance with S	Section III, Evaluation and Qualification Criter	ia

No Litigation History in accordance with Section III, Evaluation and Qualification Criteria, Sub-Factor 2.4.

Litigation History in accordance with Section III, Evaluation and Qualification Criteria, Sub-Factor 2.4 as indicated below.

Year of award	Outcome as percentage of Net Worth	Contract Identification	Total Contract Amount (currency), Kenya Shilling Equivalent (exchange rate)
[insert year]	[insert percentage]	Contract Identification: [indicate complete contract name, number, and any other identification] Name of Procuring Entity: [insert full name]	[insert amount]
		Address of Procuring Entity: [insert street/city/country]	
		Matter in dispute: [indicate main issues in dispute]	
		Party who initiated the dispute: [indicate "Procuring Entity" or "Contractor"]	
		Reason(s) for Litigation and award decision [indicate main reason(s)]	

4.4 <u>FORM FIN – 3.1:</u>

Financial Situation and Performance

Tenderer's Name:	
Date:	
JV Member's Name	
ITT No. and title:	

4.4.1. Financial Data

Type of Financial information	Historic ir	nformation fo	r previous	years,		
(currency)	(amount in currency, currency, exchange rate*, USD equivalent)					
	Year 1	Year 2	Year 3	Year 4	Year 5	
Statement of Financial Position (I	Information	from Balance	Sheet)			
Total Assets (TA)						
Total Liabilities (TL)						
Total Equity/Net Worth (NW)						
Current Assets (CA)						
Current Liabilities (CL)						
Working Capital (WC)						
Information from Income Stateme	ent					
Total Revenue (TR)						
Profits Before Taxes (PBT)						
Cash Flow Information						
Cash Flow from Operating Activities						

*Refer to ITT 15 for the exchange rate



4.4.2 Sources of Finance

Specify sources of finance to meet the cash flow requirements on works currently in progress and for future contract commitments.

No.	Source of finance	Amount (Kenya Shilling equivalent)
1		
2		
3		

4.4.3 Financial documents

The Tenderer and its parties shall provide copies of financial statements for ______years pursuant Section III, Evaluation and Qualifications Criteria, Sub-factor 3.1. The financial statements shall:

(a) reflect the financial situation of the Tenderer or in case of JV member, and not an affiliated entity (such as parent company or group member).

(b) be independently audited or certified in accordance with local legislation.

(c) be complete, including all notes to the financial statements.

(d) correspond to accounting periods already completed and audited.

 \Box Attached are copies of financial statements¹ for the _____years required above; and complying with the requirements

¹ If the most recent set of financial statements is for a period earlier than 12 months from the date of Tender, the reason for this should be justified.

4.5 <u>FORM FIN – 3.2:</u>

Average Annual Construction Turnover

Tenderer's Name:	
Date:	_
JV Member's Name	
ITT No. and title:	

	Annual turnover data (construction only)			
Year	Amount	Exchange rate	Kenya Shilling equivalent	
	Currency			
[indicate year]	[insert amount and indicate currency]			
Average Annual Construction Turnover *				

* See Section III, Evaluation and Qualification Criteria, Sub-Factor 3.2.

4.6 <u>FORM FIN – 3.3:</u>

Financial Resources

Specify proposed sources of financing, such as liquid assets, unencumbered real assets, lines of credit, and other financial means, net of current commitments, available to meet the total construction cash flow demands of the subject contract or contracts as specified in Section III, Evaluation and Qualification Criteria

Fina	Financial Resources				
No.	Source of financing	Amount (Kenya Shilling equivalent)			
1					
2					
3					



4.7 <u>FORM FIN – 3.4:</u>

Current Contract Commitments / Works in Progress

Tenderers and each member to a JV should provide information on their current commitments on all contracts that have been awarded, or for which a letter of intent or acceptance has been received, or for contracts approaching completion, but for which an unqualified, full completion certificate has yet to be issued.

	Current Contract Commitments					
	Name of Contract	Procuring Entity's Contact Address, Tel,	Value of Outstanding Work [Current Kenya Shilling /month Equivalent]	Estimated Completion Date	Average Monthly Invoicing Over Last Six Months [Kenya Shilling /month)]	
1						
2						
3						
4						
5						

4.8 <u>FORM EXP - 4.1</u>

General Construction Experience

Tenderer's Name:	
Date:	_
JV Member's Name	
ITT No. and title:	

Page _____of ____pages

Starting	Ending	Contract Identification	Role of
	Year		Tenderer
Vear			
		Contract name:	
		Brief Description of the Works performed by the	
		Tenderer:	
		Amount of contract:	
		Name of Procuring Entity:	
		Address:	
		Contract name:	
		Brief Description of the Works performed by the	
		Tenderer:	
		Amount of contract:	
		Name of Procuring Entity:	
		Address:	
		Contract name:	
		Brief Description of the Works performed by the	
		Tenderer:	
		Amount of contract:	
		Name of Procuring Entity:	
		Address:	



Tenderer's Name:	
Date:	
JV Member's Name	

ITT	No.	and	title:	

Similar Contract No.	Information			
Contract Identification				
Award date				
Completion date				
Role in Contract	Prime Contractor □	Member in JV	Management Contractor	Sub- contractor □
Total Contract Amount			Kenya Shilling	
If member in a JV or sub-contractor, specify participation in total Contract amount				
Procuring Entity's Name:				
Address:				
Telephone/fax number				
E-mail:				

4.10 FORM EXP - 4.2 (a) (cont.)

Specific Construction and Contract Management Experience (cont.)

Similar Contract No.		Information
Descrip	ption of the similarity in accordance	
with Sı	ub-Factor 4.2(a) of Section III:	
1.	Amount	
2.	Physical size of required works	
items		
3.	Complexity	
4.	Methods/Technology	
5.	Construction rate for key activities	
6.	Other Characteristics	

4.11 FORM EXP - 4.2(b)



Tenderer's Name:	
Date:	
Tenderer's JV Member Name:	
Sub-contractor's Name ² (as per ITT 34):	
ITT No. and title:	

All Sub-contractors for key activities must complete the information in this form as per ITT 34 and Section III, Evaluation and Qualification Criteria, Sub-Factor 4.2.

1. Key Activity No One: _

	Information				
Contract Identification					
Award date					
Completion date					
	Prime Contractor	Men JV	nber in	Management Contractor	Sub-contractor
Total Contract Amount				Kenya Shillin	g
Quantity (Volume, number or rate of production, as applicable) performed under the contract per year or part of the year	Total quantity the contract (i)	in	Percentage participatic (ii)		Actual Quantity Performed (i) x (ii)
Year 1					
Year 2					
Year 3					
Year 4					
Procuring Entity's Name:					
Address:					
Telephone/fax number					
E-mail:					



	Information
Description of the key activities in accordance with Sub-Factor 4.2(b) of Section III:	

2. Activity No. Two 3.

OTHER FORMS

5. <u>FORM OF TENDER</u>

INSTRUCTIONS TO TENDERERS

- *i)* The Tenderer must prepare this Form of Tender on stationery with its letterhead clearly showing the Tenderer's complete name and business address.
- *ii)* All italicized text is to help Tenderer in preparing this form.
- *iii)* Tenderer must complete and sign CERTIFICATE OF INDEPENDENT TENDER DETERMINATION and the SELF DECLARATION OF THE TENDERER attached to this Form of Tender.
- *iv)* The Form of Tender shall include the following Forms duly completed and signed by the Tenderer.
 - Tenderer's Eligibility-Confidential Business Questionnaire
 - *Certificate of Independent Tender Determination*
 - Self-Declaration of the Tenderer

Date of this Tender submission: [insert date (as day, month and year) of Tender submission]

Request for Tender No.: *[insert identification]*

Name and description of Tender [Insert as per ITT]

Alternative No.: [insert identification No if this is a Tender for an alternative]

To: [insert complete name of Procuring Entity] Dear Sirs,

1. In accordance with the Conditions of Contract, Specifications, Drawings and Bills of Quantities for the execution of the above named Works, we, the undersigned offer to construct and complete the Works and remedy any defects therein for the sum of Kenya Shillings [[Amount in figures] Kenya Shillings [amount in words]

The above amount includes foreign currency amount (s) of [*state figure or a percentage and currency*] [figures]______[words]______.

The percentage or amount quoted above does not include provisional sums, and only allows not more than two foreign currencies.

- 2. We undertake, if our tender is accepted, to commence the Works as soon as is reasonably possible after the receipt of the Project Manager's notice to commence, and to complete the whole of the Works comprised in the Contract within the time stated in the Special Conditions of Contract.
- 3. We agree to adhere by this tender until *[Insert date]*, and it shall remain binding upon us and may be accepted at any time before that date.
- 4. Unless and until a formal Agreement is prepared and executed this tender together with your written acceptance thereof, shall constitute a binding Contract between us. We further understand that you are not bound to accept the lowest or any tender you may receive.
- 5. We, the undersigned, further declare that:
 - i) <u>No reservations</u>: We have examined and have no reservations to the tender document, including Addenda issued in accordance with ITT 28;
 - ii) <u>*Eligibility:*</u> We meet the eligibility requirements and have no conflict of interest in accordance with ITT 3 and 4;
 - iii) <u>Tender-Securing Declaration</u>: We have not been suspended nor declared ineligible by the Procuring Entity based on execution of a Tender-Securing or Proposal-Securing Declaration in the Procuring Entity's Country in accordance with ITT 19.8;
 - *iv)* <u>Conformity</u>: We offer to execute in conformity with the tendering documents and in accordance with the implementation and completion specified in the construction schedule, the following Works: [insert a brief description of the Works];

- - *v)* <u>*Tender Price:*</u> The total price of our Tender, excluding any discounts offered in item 1 above is: [Insert one of the options below as appropriate]
 - vi <u>Option 1</u>, in case of one lot: Total price is: [*insert the total price of the Tender in words and figures, indicating the various amounts and the respective currencies*]; Or

Option 2, in case of multiple lots:

- a) <u>Total price of each lot</u> [*insert the total price of each lot in words and figures, indicating the various amounts and the respective currencies*]; and
- b) <u>Total price of all lots</u> (sum of all lots) [*insert the total price of all lots in words and figures, indicating the various amounts and the respective currencies*];
- vii) <u>Discounts:</u> The discounts offered and the methodology for their application are:
- viii) The discounts offered are: [Specify in detail each discount offered.]
- ix) The exact method of calculations to determine the net price after application of discounts is shown below: [Specify in detail the method that shall be used to apply the discounts];
- x) <u>*Tender Validity Period:*</u> Our Tender shall be valid for the period specified in TDS 18.1 (as amended, if applicable) from the date fixed for the Tender submission deadline specified in TDS 22.1 (as amended, if applicable), and it shall remain binding upon us and may be accepted at any time before the expiration of that period;
- xi) <u>*Performance Security:*</u> If our Tender is accepted, we commit to obtain a Performance Security in accordance with the Tendering document;
- xii) <u>One Tender Per Tender</u>: We are not submitting any other Tender(s) as an individual Tender, and we are not participating in any other Tender(s) as a Joint Venture member or as a subcontractor, and meet the requirements of ITT 3.4, other than alternative Tenders submitted in accordance with ITT 13.3;
- xiii) <u>Suspension and Debarment</u>: We, along with any of our subcontractors, suppliers, Project Manager, manufacturers, or service providers for any part of the contract, are not subject to, and not controlled by any entity or individual that is subject to, a temporary suspension or a debarment imposed by the Public Procurement Regulatory Authority or any other entity of the Government of Kenya, or any international organization.
- xiv) <u>State-owned enterprise or institution:</u> [select the appropriate option and delete the other] [We are not a state-owned enterprise or institution] / [We are a state-owned enterprise or institution but meet the requirements of ITT 3.8];
- *xv)* <u>Commissions, gratuities, fees</u>: We have paid, or will pay the following commissions, gratuities, or fees with respect to the tender process or execution of the Contract: [insert complete name of each Recipient, its full address, the reason for which each commission or gratuity was paid and the amount and currency of each such commission or gratuity].

Name of Recipient	Address	Reason	Amount

(If none has been paid or is to be paid, indicate "none.")

- xvi) <u>Binding Contract</u>: We understand that this Tender, together with your written acceptance thereof included in your Letter of Acceptance, shall constitute a binding contract between us, until a formal contract is prepared and executed;
- xvii) <u>Not Bound to Accept</u>: We understand that you are not bound to accept the lowest evaluated cost Tender, the Most Advantageous Tender or any other Tender that you may receive;
- xviii) <u>Fraud and Corruption:</u> We hereby certify that we have taken steps to ensure that no person acting for us or on our behalf engages in any type of Fraud and Corruption;



- xix) <u>Collusive practices</u>: We hereby certify and confirm that the tender is genuine, non-collusive and made with the intention of accepting the contract if awarded. To this effect we have signed the "Certificate of Independent Tender Determination" attached below.
- xx) We undertake to adhere by the Code of Ethics for Persons Participating in Public Procurement and Asset Disposal, copyavailable from *(specify website)* during the procurement process and the execution of any resulting contract.
- xxi) We, the Tenderer, have completed fully and signed the following Forms as part of our Tender:
 - a) Tenderer's Eligibility; Confidential Business Questionnaire to establish we are not in any conflict to interest.
 - b) Certificate of Independent Tender Determination to declare that we completed the tender without colluding with other tenderers.
 - c) Self-Declaration of the Tenderer to declare that we will, if awarded a contract, not engage in any form of fraud and corruption.
 - d) Declaration and commitment to the Code of Ethics for Persons Participating in Public Procurement and Asset Disposal

Further, we confirm that we have read and understood the full content and scope of fraud and corruption as informed in **"Appendix 1- Fraud and Corruption**" attached to the Form of Tender.

Name of the Tenderer: *[insert complete name of person signing the Tender]

Name of the person duly authorized to sign the Tender on behalf of the Tenderer: **[*insert complete name of person duly authorized to sign the Tender*]

Title of the person signing the Tender: [insert complete title of the person signing the Tender]

Signature of the person named above: [insert signature of person whose name and capacity are shown

above] **Date signed** [*insert date of signing*] day of [*insert month*], [*insert year*]

Date signed______day of______,

Notes

* In the case of the Tender submitted by joint venture specify the name of the Joint Venture as Tenderer ** Person signing the Tender shall have the power of attorney given by the Tenderer to be attached with the Tender.

A. <u>TENDERER'S ELIGIBILITY-CONFIDENTIAL BUSINESS QUESTIONNAIRE</u>

Instruction to Tenderer

Tender is instructed to complete the particulars required in this Form, *one form for each entity if Tender is a JV*. Tenderer is further reminded that it is an offence to give false information on this Form.

(a) **Tenderer's details**

	ITEM	DESCRIPTION
1	Name of the Procuring Entity	
2	Reference Number of the Tender	
3	Date and Time of Tender Opening	
4	Name of the Tenderer	
5	Full Address and Contact Details of the Tenderer.	 Country City
		3. Location
		4. Building
		5. Floor
		6. Postal Address
		7. Name and email of contact person.
6	Current Trade License Registration Number and Expiring date	
7	Name, country and full address (<i>postal and physical addresses, email, and telephone number</i>) of Registering Body/Agency	
8	Description of Nature of Business	
9	Maximum value of business which the Tenderer handles.	
10	State if Tenders Company is listed in stock exchange, give name and full address (<i>postal</i> <i>and physical addresses, email, and telephone</i> <i>number</i>) of state which stock exchange	

General and Specific Details

b) Sole Proprietor, provide the following details.

Name in full	Age	Nationality_
	Country of Origin	Citizenship

c) **Partnership**, provide the following details.

	Names of Partners	Nationality	Citizenship	% Shares owned
1				
2				
3				

d) **Registered Company,** provide the following details.

- i) Private or public Company_____
- ii) State the nominal and issued capital of the Company_____

Nominal Kenya Shillings (Equivalent)..... Issued

Kenya Shillings (Equivalent).....

iii) Give details of Directors as follows.

	Names of Director	Nationality	Citizenship	% Shares owned
1				
2				
3				

(e) **DISCLOSURE OF INTEREST- Interest of the Firm in the Procuring Entity.**

If yes, provide details as follows.

	Names of Person	Designation in the Procuring Entity	Interest or Relationship with Tenderer
1			
2			
3			

ii) Conflict of interest disclosure

	Type of Conflict	Disclosure	If YES provide details of the		
		YES OR NO	relationship with Tenderer		
1	Tenderer is directly or indirectly controls, is controlled by or is under common control with another tenderer.				
2	Tenderer receives or has received any direct or indirect subsidy from another tenderer.				
3	Tenderer has the same legal representative as another tenderer				
4	Tender has a relationship with another tenderer, directly or through common third parties, that puts it in a position to influence the tender of another tenderer, or influence the decisions of the Procuring Entity regarding this tendering process.				
5	Any of the Tenderer's affiliates participated as a consultant in the preparation of the design or technical specifications of the works that are the subject of the tender.				
6	Tenderer would be providing goods, works, non-consulting services or consulting services during implementation of the contract specified in this Tender Document.				
7	Tenderer has a close business or family relationship with a professional staff of the Procuring Entity who are directly or indirectly involved in the preparation of the Tender document or specifications of the Contract, and/or the Tender evaluation process of such contract.				
8	Tenderer has a close business or family relationship with a professional staff of the Procuring Entity who would be involved in the implementation or supervision of the such Contract.				
9	Has the conflict stemming from such relationship stated in item 7 and 8 above been resolved in a manner acceptable to the Procuring Entity throughout the tendering process and execution of the Contract.				

f) Certification

On behalf of the Tenderer, I certify that the information given above is complete, current and accurate as at the date of submission.

Full Name

Designation_____

Title or

(Signature)

(Date)

B. CERTIFICATE OF INDEPENDENTIENDER DETERMINATION

I, the undersigned, in submitting the accompanying Letter of Tender to the	[Name of
Procuring Entity] for:	[Name and number of tender] in
response to the request for tenders made by:	[Name of Tenderer] do hereby

make the following statements that I certify to be true and complete in every respect:

I certify, on behalf of [Name of Tenderer] that:

- I have read and I understand the contents of this Certificate; 1.
- 2. I understand that the Tender will be disqualified if this Certificate is found not to be true and complete in every respect;
- 3. I am the authorized representative of the Tenderer with authority to sign this Certificate, and to submit the Tender on behalf of the Tenderer;
- For the purposes of this Certificate and the Tender, I understand that the word "competitor" shall include any 4. individual or organization, other than the Tenderer, whether or not affiliated with the Tenderer, who:
 - a) has been requested to submit a Tender in response to this request for tenders;
 - could potentially submit a tender in response to this request for tenders, based on their qualifications, b) abilities or experience;
- 5. The Tenderer discloses that [check one of the following, as applicable:
 - The Tenderer has arrived at the Tender independently from, and without consultation, communication, a) agreement or arrangement with, any competitor;
 - b) the Tenderer has entered into consultations, communications, agreements or arrangements with one or more competitors regarding this request for tenders, and the Tenderer discloses, in the attached document(s), complete details thereof, including the names of the competitors and the nature of, and reasons for, such consultations, communications, agreements or arrangements;
- 6. In particular, without limiting the generality of paragraphs (5)(a) or (5)(b) above, there has been no consultation, communication, agreement or arrangement with any competitor regarding:
 - a) prices;
 - b) methods, factors or formulas used to calculate prices;
 - the intention or decision to submit, or not to submit, a tender; or c)
 - the submission of a tender which does not meet the specifications of the request for Tenders; except as d) specifically disclosed pursuant to paragraph (5)(b) above;
- 7. In addition, there has been no consultation, communication, agreement or arrangement with any competitor regarding the quality, quantity, specifications or delivery particulars of the works or services to which this request for tenders relates, except as specifically authorized by the procuring authority or as specifically disclosed pursuant to paragraph (5)(b) above;
- the terms of the Tender have not been, and will not be, knowingly disclosed by the Tenderer, directly or indirectly, to 8. any competitor, prior to the date and time of the official tender opening, or of the awarding of the Contract, whichever comes first, unless otherwise required by law or as specifically disclosed pursuant to paragraph (5)(b) above.

Name Title Date

[Name, title and signature of authorized agent of Tenderer and Date].



C. <u>SELF - DECLARATION FORMS</u>

FORM SD1

SELF DECLARATION THAT THE PERSON/TENDERER IS NOT DEBARRED IN THE MATTER OF THE PUBLIC PROCUREMENTAND ASSET DISPOSALACT 2015.

I, being a resident of being a statement as follows: -

- 2. THAT the aforesaid Bidder, its Directors and subcontractors have not been debarred from participating in procurement proceeding under Part IV of the Act.
- 3. THAT what is deponed to herein above is true to the best of my knowledge, information and belief.

 	(Title)
(Signature)	(Date)

Bidder Official Stamp



SELF DECLARATION THAT THE PERSON/TENDERER WILL NOT ENGAGE IN ANY CORRUPT OR FRAUDULENT PRACTICE

I, of P. O. Box being a resident of being a resident of in the Republic of do hereby make a statement as follows: -

- 2. THAT the aforesaid Bidder, its servants and/or agents /subcontractors will not engage in any corrupt or fraudulent practice and has not been requested to pay any inducement to any member of the Board, Management, Staff and/or employees and/or agents of (*insert name of the Procuring entity*) which is the procuring entity.
- 3. THAT the aforesaid Bidder, its servants and/or agents /subcontractors have not offered any inducement to any member of the Board, Management, Staff and/or employees and/or agents of (name of the procuring entity)
- 4. THAT the aforesaid Bidder will not engage /has not engaged in any corrosive practice with other bidders participating in the subject tender
- 5. THAT what is deponed to herein above is true to the best of my knowledge information and belief.

(Title)	(Signature)	(Date)

Bidder's Official Stamp



DECLARATION AND COMMITMENT TO THE CODE OF ETHICS

I (person) on behalf of (*Name of the Business/ Company/Firm*) declare that I have read and fully understood the contents of the Public Procurement & Asset Disposal Act, 2015, Regulations and the Code of Ethics for persons participating in Public Procurement and Asset Disposal and my responsibilities under the Code.

I do hereby commit to abide by the provisions of the Code of Ethics for persons participating in Public Procurement and Asset Disposal.

Name of Authorized signatory	Sign
Position	
Office address	Telephone
E-mail	
Name of the Firm/Company	
Date	(Company Seal/ Rubber
Stamp where applicable)	
Witness	
Name	Sign
Date	

D. APPENDIX 1- FRAUD AND CORRUPTION

(Appendix 1 shall not be modified)

1. Purpose

2. The Government of Kenya's Anti-Corruption and Economic Crime laws and their sanction's policies and procedures, Public Procurement and Asset Disposal Act (*no. 33 of 2015*) and its Regulation, and any other Kenya's Acts or Regulations related to Fraud and Corruption, and similar offences, shall apply with respect to Public Procurement Processes and Contracts that are governed by the laws of Kenya.

3. Requirements

The Government of Kenya requires that all parties including Procuring Entities, Tenderers, (applicants/proposers), Consultants, Contractors and Suppliers; any Sub-contractors, Sub-consultants, Service providers or Suppliers; any Agents (whether declared or not); and any of their Personnel, involved and engaged in procurement under Kenya's Laws and Regulation, observe the highest standard of ethics during the procurement process, selection and contract execution of all contracts, and refrain from Fraud and Corruption and fully comply with Kenya's laws and Regulations as per paragraphs 1.1 above.

Kenya's public procurement and asset disposal act (*no. 33 of 2015*) under Section 66 describes rules to be followed and actions to be taken in dealing with Corrupt, Coercive, Obstructive, Collusive or Fraudulent practices, and Conflicts of Interest in procurement including consequences for offences committed. A few of the provisions noted below highlight Kenya's policy of no tolerance for such practices and behavior: -

- 1) a person to whom this Act applies shall not be involved in any corrupt, coercive, obstructive, collusive or fraudulent practice; or conflicts of interest in any procurement or asset disposal proceeding;
- 2) A person referred to under subsection (1) who contravenes the provisions of that sub-section commits an offence;
- 3) Without limiting the generality of the subsection (1) and (2), the person shall be:
 - a) disqualified from entering into a contract for a procurement or asset disposal proceeding; or
 - b) if a contract has already been entered into with the person, the contract shall be voidable;
- 4) The voiding of a contract by the procuring entity under subsection (7) does not limit any legal remedy the procuring entity may have;
- 5) An employee or agent of the procuring entity or a member of the Board or committee of the procuring entity who has a conflict of interest with respect to a procurement:
 - a) shall not take part in the procurement proceedings;
 - b) shall not, after a procurement contract has been entered into, take part in any decision relating to the procurement or contract; and
- c) shall not be a subcontractor for the bidder to whom was awarded contract, or a member of the group of bidders to whom the contract was awarded, but the subcontractor appointed shall meet all the requirements of this Act.
- 6) An employee, agent or member described in subsection (1) who refrains from doing anything prohibited under that subsection, but for that subsection, would have been within his or her duties shall disclose the conflict of interest to the procuring entity;
- 7) If a person contravenes subsection (1) with respect to a conflict of interest described in subsection (5)(a) and the contract is awarded to the person or his relative or to another person in whom one of them had a direct or indirect pecuniary interest, the contract shall be terminated and all costs incurred by the public entity shall be made good by the awarding officer. Etc.

In compliance with Kenya's laws, regulations and policies mentioned above, the Procuring Entity:

- a) Defines broadly, for the purposes of the above provisions, the terms set forth below as follows:
 - i) "corrupt practice" is the offering, giving, receiving, or soliciting, directly or indirectly, of anything of value to influence improperly the actions of another party;
 - ii) "fraudulent practice" is any act or omission, including misrepresentation, that knowingly or recklessly misleads, or attempts to mislead, a party to obtain financial or other benefit or to avoid an obligation;



- iii) "collusive practice" is an arrangement between two or more parties designed to achieve an improper purpose, including to influence improperly the actions of another party;
- iv) "coercive practice" is impairing or harming, or threatening to impair or harm, directly or indirectly, any party or the property of the party to influence improperly the actions of a party;
- v) "obstructive practice" is:
 - deliberately destroying, falsifying, altering, or concealing of evidence material to the investigation or making false statements to investigators in order to materially impede investigation by Public Procurement Regulatory Authority (PPRA) or any other appropriate authority appointed by Government of Kenya into allegations of a corrupt, fraudulent, coercive, or collusive practice; and/or threatening, harassing, or intimidating any party to prevent it from disclosing its knowledge of matters relevant to the investigation or from pursuing the investigation; or
 - acts intended to materially impede the exercise of the PPRA's or the appointed authority's inspection and audit rights provided for under paragraph 2.3 e. below.
- b) Defines more specifically, in accordance with the above procurement Act provisions set forth for fraudulent and collusive practices as follows:

"fraudulent practice" includes a misrepresentation of fact in order to influence a procurement or disposal process or the exercise of a contract to the detriment of the procuring entity or the tenderer or the contractor, and includes collusive practices amongst tenderers prior to or after tender submission designed to establish tender prices at artificial non-competitive levels and to deprive the procuring entity of the benefits of free and open competition.

- c) Rejects a proposal for award¹ of a contract if PPRA determines that the firm or individual recommended for award, any of its personnel, or its agents, or its sub-consultants, sub-contractors, service providers, suppliers and/ or their employees, has, directly or indirectly, engaged in corrupt, fraudulent, collusive, coercive, or obstructive practices in competing for the contract in question;
- d) Pursuant to the Kenya's above stated Acts and Regulations, may sanction or recommend to appropriate authority (ies) for sanctioning and debarment of a firm or individual, as applicable under the Acts and Regulations;
- e) Requires that a clause be included in Tender documents and Request for Proposal documents requiring (i) Tenderers (applicants/proposers), Consultants, Contractors, and Suppliers, and their Sub-contractors, Sub-consultants, Service providers, Suppliers, Agents personnel, permit the PPRA or any other appropriate authority appointed by Government of Kenya to inspect² all accounts, records and other documents relating to the procurement process, selection and/or contract execution, and to have them audited by auditors appointed by the PPRA or any other appropriate authority appointed by the PPRA or any other appropriate authority appointed by Government of Kenya; and
- f) Pursuant to Section 62 of the above Act, requires Applicants/Tenderers to submit along with their Applications/Tenders/Proposals a "Self-Declaration Form" as included in the procurement document declaring that they and all parties involved in the procurement process and contract execution have not engaged/will not engage in any corrupt or fraudulent practices.

¹ For the avoidance of doubt, a party's ineligibility to be awarded a contract shall include, without limitation, (i) applying for pre-qualification, expressing interest in a consultancy, and tendering, either directly or as a nominated sub-contractor, nominated consultant, nominated manufacturer or supplier, or nominated service provider, in respect of such contract, and (ii) entering into an addendum or amendment introducing a material modification to any existing contract.

² Inspections in this context usually are investigative (i.e., forensic) in nature. They involve fact-finding activities undertaken by the Investigating Authority or persons appointed by the Procuring Entity to address specific matters related to investigations/audits, such as evaluating the veracity of an allegation of possible Fraud and Corruption, through the appropriate mechanisms. Such activity includes but is not limited to: accessing and examining a firm's or individual's financial records and information, and making copies thereof as relevant; accessing and examining any other documents, data and information (whether in hard copy or electronic format) deemed relevant for the investigation/audit, and making copies thereof as relevant; interviewing staff and other relevant individuals; performing physical inspections and site visits; and obtaining third party verification of information.



FORM OF TENDER SECURITY-[Option 1–Demand Bank Guarantee]

Beneficiary:	
Request for Tenders No:	
Date:	
TENDER GUARANTEE No.:	
Guarantor:	

- 1. We have been informed that ______(here inafter called "the Applicant") has submitted or will submit to the Beneficiary its Tender (here inafter called" the Tender") for the execution of _______under Request for Tenders No. ______("the ITT").
- 2. Furthermore, we understand that, according to the Beneficiary's conditions, Tenders must be supported by a Tender guarantee.
- 3. At the request of the Applicant, we, as Guarantor, hereby irrevocably undertake to pay the Beneficiary any sum or sums not exceeding in total an amount of _______) upon receipt by us of the Beneficiary's complying demand, supported by the Beneficiary's statement, whether in the demand itself or a separate signed document accompanying or identifying the demand, stating that either the Applicant:
- (a) has withdrawn its Tender during the period of Tender validity set forth in the Applicant's Letter of Tender ("the Tender Validity Period"), or any extension thereto provided by the Applicant; or
- b) having been notified of the acceptance of its Tender by the Beneficiary during the Tender Validity Period or any extension there to provided by the Applicant, (i) has failed to execute the contract agreement, or (ii) has failed to furnish the Performance.
- 4. This guarantee will expire: (a) if the Applicant is the successful Tenderer, upon our receipt of copies of the contract agreement signed by the Applicant and the Performance Security and, or (b) if the Applicant is not the successful Tenderer, upon the earlier of (i) our receipt of a copy of the Beneficiary's notification to the Applicant of the results of the Tendering process; or (ii) thirty days after the end of the Tender Validity Period.
- 5. Consequently, any demand for payment under this guarantee must be received by us at the office indicated above onor before that date.

[signature(s)]

Note: All italicized text is for use in preparing this form and shall be deleted from the final product.



FORMAT OF TENDER SECURITY [Option 2–Insurance Guarantee]

TENDER GUARANTEE No.:

Sealed with the Common Seal of the said Guarantor this ____day of _____ 20 ___.

- 3. NOW, THEREFORE, THE CONDITION OF THIS OBLIGATION is such that if the Applicant:
 - a) has withdrawn its Tender during the period of Tender validity set forth in the Principal's Letter of Tender ("the Tender Validity Period"), or any extension thereto provided by the Principal; or
 - b) having been notified of the acceptance of its Tender by the Procuring Entity during the Tender Validity Period or any extension thereto provided by the Principal; (i) failed to execute the Contract agreement; or (ii) has failed to furnish the Performance Security, in accordance with the Instructions to tenderers ("ITT") of the Procuring Entity's Tendering document.

then the guarantee undertakes to immediately pay to the Procuring Entity up to the above amount upon receipt of the Procuring Entity's first written demand, without the Procuring Entity having to substantiate its demand, provided that in its demand the Procuring Entity shall state that the demand arises from the occurrence of any of the above events, specifying which event(s) has occurred.

- 4. This guarantee will expire: (a) if the Applicant is the successful Tenderer, upon our receipt of copies of the contract agreement signed by the Applicant and the Performance Security and, or (b) if the Applicant is not the successful Tenderer, upon the earlier of (i) our receipt of a copy of the Beneficiary's notification to the Applicant of the results of the Tendering process; or (ii)twenty-eight days after the end of the Tender Validity Period.
- 5. Consequently, any demand for payment under this guarantee must be received by us at the office indicated above on or before that date.

[Date]

[Signature of the Guarantor]

[Witness]

[Seal]

Note: All italicized text is for use in preparing this form and shall be deleted from the final product.



TENDER-SECURING DECLARATION FORM

[The Bidder shall complete this Form in accordance with the instructions indicated]

Date:.....[insert date (as day, month and year) of Tender Submission] Tender No.:....[insert number of tendering process] To:.....[insert complete name of Purchaser] I/We, the undersigned, declare that:

- 1. I/We understand that, according to your conditions, bids must be supported by a Tender-Securing Declaration.
- 2 I/We accept that I/we will automatically be suspended from being eligible for tendering in any contract with the Purchaser for the period of time of [insert number of months or years] starting on [insert date], if we are in breach of our obligation(s) under the bid conditions, because we (a) have withdrawn our tender during the period of tender validity specified by us in the Tendering Data Sheet; or (b) having been notified of the acceptance of our Bid by the Purchaser during the period of bid validity, (i) fail or refuse to execute the Contract, if required, or (ii) fail or refuse to furnish the Performance Security, in accordance with the instructions to tenders.
- 3. I/We understand that this Tender Securing Declaration shall expire if we are not the successful Tenderer(s), upon the earlier of:
 - a) our receipt of a copy of your notification of the name of the successful Tenderer; or
 - b) thirty days after the expiration of our Tender.
- 4. I/We understand that if I am/we are/in a Joint Venture, the Tender Securing Declaration must be in the name of the Joint Venture that submits the bid, and the Joint Venture has not been legally constituted at the time of bidding, the Tender Securing Declaration shall be in the names of all future partners as named in the letter of intent.

Signed: Capacity / title (dir					e (director		
or	partner	or	sole	proprietor,	etc.)		Name:

for and on behalf of: [insert complete name of Tenderer]

Dated on day of [Insert date of signing] Seal or stamp



PART II - WORK REQUIREMENTS

SECTION V - DRAWINGS To be provided during implementation of the project



SECTION VI - SPECIFICATIONS

For the full description of materials and workmanship, method of execution of the work and notes for pricing, the Contractor is referred to the Ministry of Roads, Public Works and Housing General Specification dated 1976 or any subsequent revision thereof, and which shall be allowed in all respects unless it conflicts with the General Preliminaries, Trade Preambles or other items in these Bills of Quantities.

SECTION VII – BILLS OF QUANTITIES

<u>BILL NO. 1:</u>

GENERAL & PARTICULAR PRELIMINARIES

ITEM		DESCRIPTION	KSHS. CTS.
	BILL NO. 1		
	GENERAL AND I	PARTICULAR PRELIMINARIES	
	<u>GENERAL PRELI</u>		
A		MS OF PRELIMINARIES AND PREAMBLES erted against items of Preliminaries in the Contractor's priced Bills of Quantities	
	and Specification	ı.	
		hall be deemed to have included in his prices or rates for the various items in the	
		s or Specification for all costs involved in complying with all the requirements for tion of the whole of the works in the Contract.	
	The Contractor is	advised to read and understand all preliminary items.	
В	ABBREVIATION		
		e Bills, units of measurement and terms are abbreviated and shall be all the the proper execution of the whole of the works in the Contract.	
	C.M.	Shall mean cubic metre	
	S.M.	Shall mean square metre	
	L.M.	Shall mean linear metre	
	мм	Shall mean Millimetre	
	Kg.	Shall mean Kilogramme	
	No.	Shall mean Number	
	Prs.	Shall mean Pairs	
		the British Standard Specification Published by the British Standards Institution, 2 lon W.I., England.	
	Ditto - Shall mea which it occurs.	n the whole of the preceding description except as qualified in the description in	
	m.s.	Shall mean measured separately.	
	a.b.d	Shall mean as before described.	
	Approved	Shall mean approved by the Project Manager	
	As directed	Shall mean as directed by the Project Manager	
	CARRIED TO CO	LLECTION	-

ITEM	DESCRIPTION	KSHS. CTS.
A	ALTERATIONS TO BILLS, PRICING, ETC. Any unauthorised alteration or qualification made to the text of the Bills of Quantities may cause the Tender to be disqualified and will in any case be ignored. The Contractor shall be deemed to have made allowance in his prices generally to cover any items against which no price has been inserted in the priced Bills of Quantities. All items of measured work shall be priced in detail and the Tenders containing Lump Sums to cover trades or groups of work must be broken down to show the price of each item before they will be accepted.	
В	LIMITATIONS OF THE SITE The site of the works shall be used solely for the purpose of executing and completing the Contract to the satisfaction of the Architect. The Contractor shall make every effort to avoid, and in any event shall be liable for, any undue disturbance amounting to nuisance to the occupiers of the contiguous properties and/or to the Government's activities by reasons of noise, dust, traffic and the like or by neglect to control his workmen or materials and shall be responsible for all damage caused to any existing buildings, equipment or services of the Government on the site.	
С	PRELIMINARY INVESTIGATION OF THE SITE AND EXAMINATION OF DRAWINGS The Contractor shall be deemed to have visited, inspected and acquainted himself with the site and surroundings, general site and soil conditions, availability of materials, means of access or any other matter which may affect his tender previously to tendering. If the Contractor is unable to locate the site, he shall apply to the office of the Project Manager for direction to enable him to do so.	
	Details of drawings and other documents in connection therewith may be inspected at the office of the Project Manager during normal working hours by prior appointment. No claim arising from the Contractor's failure to comply with the above will be considered. The Contractor is recommended to examine the drawings and visit the site the location of which is described in the Particular Preliminaries herein.	
D	SETTING OUT The Contractor shall set out the work in accordance with the dimensions and levels shown on the drawings and shall be responsible for the correctness of all dimensions and levels so set out by him and will be required to amend all errors arising from inaccurate setting out at his own cost and expense.	
	In the event of any error or discrepancy in the dimensions levels marked on the drawings being discovered, the Contractor shall report such errors or discrepancies to the Project Manager for his immediate attention. The Contractor shall not commence construction work until he has received written instruction from the Project Manager to adjust such proved discrepancies. Upon receipt of such instructions, the Contractor shall thereupon be responsible for adjustments necessary.	
	No claim for extra expense or relief from the provisions of the Contract based on any discrepancy or error in the dimensions or levels shown on the drawings may be made thereafter.	
	Before any work is commenced by Sub-Contractors or specialist firms, dimensions must be checked on the site and or building and agreed with the Contractor irrespective of the comparable dimensions shown on the drawings. The Contractor shall be responsible for the accuracy of such dimensions.	
	CARRIED TO COLLECTION	-

ITEM	DESCRIPTION	KSHS.	CTS.
А	BID SECURITY		
	The Contractor shall furnish, as part of his bid, a security as specified in the tender advertisement.		
	The bid security shall, at the Contractor's option, be in the form of a certified cheque, bank draft,		
	standby letter of credit or guarantee from a reputable bank located in Kenya or foreign bank which		
	has been determined by the bidder to be acceptable to the Government. The format of the bank		
	guarantee shall be in accordance with the sample forms of bid security included herein, other		
	formats may be permitted, subject to the prior approval of the Government. Letters of credit, bank		
	Guarantees issued as surety for the bid shall be valid for a period of One Hundred and Fifty (150)		
	days from the date of Tender Opening.		
В	PERFORMANCE BOND.		
	The Contractor shall find and submit on the Performance Bank Guarantee an approved bank who		
	will be willing to be bound to the Government in an amount equal to five per cent (5%) of the		
	Contract amount for the due performance of the Contract up to the date of completion as certified		
	by the Project Manager and who will, when and if called upon, sign a Bond to that effect on the		
	relevant standard form included herein (without the addition of any limitations). On the same day		
	as the Contract Agreement is signed, by the Government, the Contractor shall furnish within seven		
	days another Surety to the approval of the Government.		
	No payment on account for the works executed will be made to the Contractor until he has		
	submitted the Performance Bond to the Employer duly signed, sealed and stamped from an		
	approved Bank.		
-			
С	INSURANCE		
	The Contractor shall insure as required in Clause 30 of the Conditions of Contract. No payment on		
	account of the work executed will be made to the Contractor until he has satisfied the Project		
	Manager either by production of an Insurance Policy or an Insurance Certificate that the provision		
	of the forgoing Insurance Clauses have been complied with in all respects. Thereafter the Project		
	Manager shall from time to time ascertain that premiums are duly paid up by the Contractor who		
	shall if called upon to do so, produce the receipted premium renewals for the Project Manager's		
	inspection.		
D	PLANT, TOOLS AND VEHICLES		
	Allow for providing all scaffolding, plant, tools and vehicles required for the works except in so far		
	as may be stated otherwise herein and except for such items specifically and only required for the		
	use of nominated Sub-Contractors as described herein. No timber used for scaffolding, formwork or		
	5		
	temporary works of any kind shall be used afterwards in the permanent work.		
	All such plant, tools and scaffolding shall comply with all regulations whether general or local in		
	force throughout the period of the Contract and shall be altered or adapted during the contract as		
	may be necessary to comply with any amendments in or additions to such regulations.		
	may be necessary to comply with any amendments in or additions to such regulations.		
E	TRANSPORT TO AND FROM THE SITE		
	Allow for transport of workmen, materials, etc., to and from the site at such hours and by such		
	routes as may be permitted by the competent authorities.		
1			
<u> </u>	CARRIED TO COLLECTION		-

ITEM	DESCRIPTION	KSHS. CTS.
A	MATERIALS AND WORKMANSHIP. All materials and workmanship used in the execution of the work shall be of the best quality and description unless otherwise stated. The Contractor shall order all materials to be obtained from overseas immediately after the Contract is signed and shall also ensure they are onsite when required for use in the works. The Bills of Quantities shall not be used for the purpose of ordering materials. The Contractor shall be responsible for the provision of all materials, transport and workmen	
	required for the works except in so far as may be stated otherwise herein and shall allow for the provision of the foregoing except for such items specifically and only required for the use of Nominated Sub-Contractors as described herein. Any Materials for the work condemned by the Project Manager shall be removed immediately from	
	the site at the Contractor's expense.	
В	SIGN FOR MATERIALS SUPPLIED. The Contractor will be required to sign a receipt for all articles and materials supplied by the Project Manager at the time of taking delivery thereof, as having received them in good order and condition, and will thereafter be responsible for any loss or damage and for replacements of any such loss or damage with articles and/or materials which will be supplied by the Project Manager at the current market prices including Customs Duty and V.A.T., all at the Contractor's own cost and expense, to the satisfaction of the Project Manager.	
С	MATERIALS ON SITE All materials for incorporation in the works must be stored on the site before payment is effected unless specifically exempted by the Project Manager. This includes the materials of the Main Contractor, Nominated Sub-Contractors and Nominated Suppliers.	
D	STORAGE OF MATERIALS The Contractor shall provide at his own risk and cost where directed on the site weather proof lock- up sheds and make good damaged or disturbed surfaces upon completion to the satisfaction of the Project Manager. Nominated Subcontractors are to be made liable for the cost of any storage accommodation provided especially for their use.	
E	SAMPLES The Contractor shall furnish at the earliest possible opportunity before work commences and at his own cost any samples of materials or workmanship, including concrete test cubes, required for the works that may be called for by the Project Manager for his approval until such samples are approved by the Project Manager, and the Project Manager may reject any materials or workmanship not in his opinion to be up to approved samples. Such samples when approved shall be deemed to represent the minimum standard for the work to which they apply. The Project Manager shall arrange for the testing of such materials as he may at his discretion deem desirable, but the testing shall be made at the expense of the Contractor and not at the expense of the Project Manager. The Contractor shall pay for the testing in accordance with the current scale of testing charges laid down by the Ministry of Roads, Housing and Public Works.	
	The procedure for submitting samples of materials for testing and the method of marking for identification shall be as laid down by the Project Manager The Contractor shall allow in his tender for such samples and tests except those in connection with nominated sub-contractors' work.	
	CARRIED TO COLLECTION	-
L		

ITEM	DESCRIPTION	KSHS. CTS.
A	 PROGRESS CHART. The Contractor is to prepare and submit within two weeks of possession of site, a time and progress chart (in a format to be agreed with the Project Manager) showing the time and order in which he proposes to carry out the works within the total construction time stated in the contract for the Project Manager's approval. The chart shall show in detail the construction time and order in which each section of the work is to be carried out and be sub-divided into trades or tasks. One copy of said progress chart is to be handed to the Project Manager and a further copy to be retained on Site. Upon letting of sub-contracts, the Contractor shall incorporate times and details of each separate Sub-Contractors' work (which information is to be agreed by the sub-contractors) and the chart shall be so designed to accommodate this information. At the end of each week the Contractor shall mark on the chart in a different colour the actual times taken to complete the respective stages and sections of the work. The Contractor shall also show the anticipated weekly resource mobilization (labour & equipment) required (divided into labourers and craftsmen) and shall similarly mark up the actual numbers employed. The Contractor shall prepare and submit weekly and monthly progress reports (including photographs) in a format to be approved by the Architect. 	
В	HOARDING The Contractor shall enclose all the site under construction with a hoarding 2400 mm high consisting of iron sheets gauge 30 on 100 x 50 mm 2nd grade treated sawn cypress timber posts firmly secured at 1800 mm centres with two 75 x 50 mm 2nd grade treated sawn cypress timber rails. The Contractor is in addition required to take all precautions necessary for the safe custody of the works, materials, plant, public and Employer's property on the site.	
с	AREA TO BE OCCUPIED BY THE CONTRACTOR The area of the site which may be occupied by the Contractor for use of storage and for the purpose of erecting workshops, etc., shall be defined on site by the Project Manager.	
D	OFFICE AND SHEDS The Contractor shall erect and maintain temporary office accommodation for his own use and ample temporary watertight sheds for the proper storage and protection of materials and for the use of artisans and remove when ordered. Floors of sheds shall be at least 150mm above ground level.	
E	OFFICE ETC. FOR THE PROJECT MANAGER The Contractor shall provide, erect and maintain where directed on site and afterwards dismantle the site office of the standard type, complete with furniture. He shall also provide a strong metal trunk complete with strong hasp and staple fastening and two keys. He shall provide, erect and maintain a lock-up type water or bucket closet for the sole use of the Project Manager including making temporary connections to the drain where applicable to the satisfaction of Government and Medical Officer of Health and shall provide services of cleaner and pay all conservancy charges and keep both office and closet in a clean and sanitary condition from commencement to the completion of the works and dismantle and make good disturbed surfaces. The office and closet shall be completed before the Contractor is permitted to commence the works. The Contractor shall make available on the Site as and when required by the Project Manager a modern and accurate level together with levelling staff, ranging rods and 50 metre metallic or linen tape.	
	CARRIED TO COLLECTION	-

ITEM	DESCRIPTION	KSHS. CTS.
A	WATER FOR THE WORKS The Contractor shall provide at his own risk and cost all necessary water required for use in the works, including the work of Sub-Contractors. The Contractor must make his own arrangements for connection to the nearest suitable water main and for metering the water used. He must also provide temporary tanks and meters as required at his own cost and clear away when no longer required and make good on completion to the entire satisfaction of the Project Manager. The Contractor shall pay all fees and obtain all permits in connection herewith. All water shall be fresh, clean and pure, free of earthy, vegetable or organic matter, acid or alkaline substance in solution or suspension. No guarantee is given or implied that sufficient water will be available from mains and the	
	Contractor must make his own arrangements for augmenting this supply at his own cost. Nominated Sub-contractors are to be made liable for the cost of any water used and for any installation provided especially for their own use and recovering payments due from the Sub- Contractors shall be the Contractor's sole responsibility.	
В	LIGHTING AND POWER FOR THE WORKS The Contractor shall allow for providing and maintaining a temporary electricity supply for the works including that required by Sub-Contractors and specialist requirements on site and for connection, metres, wiring and fittings, etc. to give artificial lighting and power necessary for the execution of the work. The Contractor shall pay all charges in connection and clearing away and make good all works disturbed after completion. The Contractor shall pay all fees and obtain all permits in connection therewith. Nominated Sub-contractors are to be made liable for the cost of any electricity used and for any installation provided especially for their own use and recovering payments due from the Sub-Contractors shall be the Contractor's sole responsibility.	
	The Contractor shall allow for upgrading of the temporary power supply, if so required, to meet all the requirements for the completion of the works.	
С	SECURITY OF THE WORKS The Contractor shall be entirely responsible for the security of all the works, stores, materials, plant, personnel etc. both his own and Sub-Contractors and must provide all necessary watching, lighting and other precautions as necessary by day and night to ensure due protection and security of the works against theft, loss or damage and the protection of the public and other persons.	
	He shall provide all barriers, notices and watchmen to prevent access of unauthorised persons into the site. The Contractor will be liable on all consequences of theft from the site of his own or Sub- Contractors' or Suppliers' materials or equipment. Any such theft will not relieve the Contractor of his liability for completion on time. No claim will be entertained from the Contractor for not maintaining adequate security for both the works and the workers.	
D	SANITATION OF THE WORKS The Sanitation of the works shall be arranged and maintained by the Contractor to the satisfaction of the Government and/or Local Authorities, Labour Department and the Project Manager.	
E	SUPERVISION AND WORKING HOURS The works shall be executed under the direction and to the entire satisfaction in all respects of the Project Manager who shall at all times during normal working hours have access to the works and to the yards and workshops of the Contractor and sub-Contractors or other places where work is being prepared for the contract.	
	CARRIED TO COLLECTION	-

ITEM	DESCRIPTION	KSHS. CTS.
А	CONTRACTOR'S SUPERINTENDENT/SITE AGENT The Contractor shall provide full and adequate supervision during the progress of the works and shall constantly keep upon each site of the works a literate English speaking Agent or Representative, competent and experienced in the kind of work involved who shall give his whole experience in the kind of work involved and shall give his whole time to the superintendence of the works. Such Agent or Representative shall receive on behalf of the Contractor all directions and instructions from the Project Manager and such directions shall be deemed to have been given to the Contractor in accordance with the Conditions of Contract.	
В	PROVISIONAL WORK All work described as "Provisional" in these Bills of Quantities is subject to re-measurements in order to ascertain the actual quantity executed for which payment will be made. All Provisional and other work liable to adjustment under this contract shall be left uncovered for a reasonable time to allow all measurements needed for such adjustment to be taken by the Project Manager. Immediately the work is ready for measuring, the Contractor shall give notice to the Project Manager. If the Contractor makes default in these respects he shall, if the Project Manager so directs, uncover the work to enable all measurement to be taken and afterwards reinstate at his own expense.	
С	PROVISIONAL SUMS. The term "Provisional Sum" wherever used in these Bills of Quantities shall have the meaning stated in Section A item A6(i) of the Standard Method of Measurement. Such sums are nett and no addition shall be made to them.	
D	ADJUSTMENT OF PROVISIONAL SUMS. In the final account all Provisional Sums shall be deducted and the value of the work properly executed in respect of them upon the Project Manager's order added to the Contract Sum. Such work shall be valued as described for Variations, but should any part of the work be executed by a Nominated Sub-contractor, the value of such work or articles for the work to be supplied by a Nominated Supplier, the value of such work or articles shall be treated as a Prime Cost Sum, and profit and attendance comparable to that contained in the priced Bills of Quantities for similar items added.	
E	PRIME COST (OR P.C.) SUMS. The term "Prime Cost Sum" or "P.C. Sum" wherever used in these Bills of Quantities shall have the meaning stated in Section A item A6 (ii) of the Standard Method of Measurement. Persons or firms nominated by the Project Manager to execute work or to provide and fix materials or goods are described herein as Nominated Sub-Contractors. Persons or firms so nominated to supply goods or materials are described herein as Nominated Suppliers.	
F	ADJUSTMENT OF PRIME COST SUMS. In the final account all Prime Cost Sums shall be deducted and the amount properly expended upon the Project Manager's order in respect of each of them added to the Contract sum. The Contractor shall produce to the Project Manager such quotations, invoices or bills, properly receipted, as may be necessary to show the actual details of the sums paid by the Contractor. Items of "profit" upon Prime Cost Sums shall be adjusted in the final account proportionately (pro-rata) to the net amount properly expended. Items of "attendance" shall not be subject to proportional adjustment of the Prime Cost Sums but to the physical extent of the work executed. This shall apply even though the Contractor's priced Bills of Quantities show a percentage in the rate column in respect of this item.	
	Should the Contractor be permitted to tender and his tender be accepted of any work for which a Prime Cost Sum is included in these Bill of Quantities, profit and attendance will be allowed at the same rate as it would be if the work were executed by a Nominated Sub-Contractor.	
	CARRIED TO COLLECTION	-

ITEM	DESCRIPTION	KSHS.	CTS.
А	NOMINATED SUB-CONTRACTORS		
	When any work is ordered by the Project Manager to be executed by nominated sub-contractors,		
	the Contractor shall enter into sub-contracts and shall thereafter be responsible for such sub-		
	contractors in every respect. Unless otherwise described the Contractor is to provide for such Sub-		
	Contractors any or all of the facilities described in these Preliminaries. The Contractor should price		
	for these with the nominated Sub-contract Contractor's work concerned in the P.C. Sums under the		
	description "add for Attendance".		
	description add for Attendance .		
В	DIRECT CONTRACTS		
D	Notwithstanding the foregoing conditions, the Government reserves the right to place a "Direct		
	Contract" for any goods or services required in the works which are covered by a Prime Cost Sum in		
	the Bills of Quantities and to pay for the same directly. In any such instances, profit relative to the		
	P.C. Sum in the priced Bills of Quantities will be adjusted as described for P.C. Sums and allowed.		
	r.c. sum in the priced bins of Quantities will be adjusted as described for r.c. sums and anowed.		
С	ATTENDANCE UPON OTHER TRADESMEN, ETC.		
	The Contractor shall allow for the attendance upon trade and shall afford any tradesmen or other		
	persons employed for the execution of any work not included in this Contract every facility for		
	carrying out their work and also for use of his ordinary scaffolding. The Contractor, however, shall		
	not be required to erect any special scaffolding for them. The Contractor shall perform such cutting		
	away for and making good after the work of such tradesmen or persons as may be ordered by the		
	Project Manager and the work will be measured and paid for to the extent executed at rates		
	provided in these Bills.		
А	NOMINATED SUPPLIERS		
A			
	The Contractor shall take delivery as directed by the Project Manager of all materials or goods		
	supplied by the Nominated Suppliers and shall sign a receipt as having received them in good		
	order and condition. The Contractor shall insure, off load, transport to site, unload, hoist, provide		
	safe storage and thereafter be responsible for any loss or damage or replacement of any such lost		
	or damaged articles at his own expense and shall return empty cases if so required.		
В	FIXING ONLY		
	Fix Only:-"Fix Only" shall mean take delivery at nearest railway station (Unless otherwise stated), pay		
	all demurrage charges, load and transport to site where necessary, unload, store in weather		
	protected storage, unpack, assemble as necessary, distribute to position, hoist and fix only.		
	Fixing only items to be supplied under Provisional or Prime Cost Sums or items to be supplied by		
	the Government shall include the above.		
С	BLASTING OPERATIONS		
	Blasting will only be allowed with the express permission of the Project Manager in writing. All		
	blasting activities shall be carried out at the Contractor's sole risk and cost in accordance with any		
	Government regulations in force for the time being, and any special regulations laid down by the		
	Project Manager governing the use and storage of explosives.		
	CARRIED TO COLLECTION		-

ITEM	DESCRIPTION	KSHS. CTS.
A	MATERIALS ARISING FROM EXCAVATIONS Materials of any kind obtained from the excavations shall be the property of the Government. Unless the Project Manager directs otherwise, such materials shall be dealt with as provided in the Contract. Such materials shall only be used in the works, in substitution of materials which the Contractor would otherwise have had to supply with the written permission of the Project Manager. Should such permission be given, the Contractor shall make due allowance for the value of the materials so used at a price to be agreed.	
В	PROTECTION OF THE WORKS. Provide protection of the whole of the works contained in the Bills of Quantities, including casing, casing up, covering or such other means as may be necessary to avoid damage to the satisfaction of the Project Manager and remove such protection when no longer required and make good any damage which may nevertheless have been done at completion free of cost to the Government.	
	In the event of any damage occurring to the works, materials, sewers, drains, gullies, paths or other works on the site in temporary possession of the Contractor for the purpose of this contract either from the weather, want of proper protection, defects or insufficiency of the works of any other cause whatsoever during the progress of the works, the Contractor shall be responsible and shall without extra charge, make good all damage and pay all costs which may be levied.	
С	REMOVAL OF RUBBISH ETC. Removal of rubbish and debris from the Buildings and site as it accumulates and at the completion of the works and remove all plant, scaffolding and unused materials at completion.	
D	WORKS TO BE DELIVERED UP CLEAN Before handing over any building the Contractor shall properly clean and flush all gutters, rainwater and waste pipes, manholes and drains and wash (except where such treatment might cause damage) all floors, sanitary fittings and finished surfaces, clean glass inside and outside and any other parts of the works and remove all marks, blemishes, stains and defects from joinery, fittings and decorated surfaces generally, polish door furniture and bright parts of metal work and leave all sanitary and other appliances in full working order. He shall also cut and weed all grassed areas, clean down external steps, paths and roads and leave the whole in perfect condition ready for occupation. The whole of the building shall be left watertight, clean, perfect and fit for occupation to the approval of the Project Manager.	
Ε	GOVERNMENT ACTS REGARDING WORKPEOPLE ETC. Allow for complying with all Government Acts, Orders and Regulations in connection with the employment of Labour and other matters related to the execution of the works. In particular the Contractor's attention is drawn to the provisions of the Factory Act 1950 and his tender must include for all costs arising or resulting from compliance with any Act, Order or Regulation relating to Insurances, pensions and holidays for workpeople or so the safety, health and welfare of the workpeople.	
	The Contractor must make himself fully acquainted with current Acts and Regulations, including Police Regulations regarding the movement, housing, security and control of labour, labour camps , passes for transport, etc. It is most important that the Contractor, before tendering, shall obtain from the relevant Authority the fullest information regarding all such regulations and/or restrictions which may affect the organisation of the works, supply and control of labour, etc., and allow accordingly in his tender. No claim in respect of want of knowledge in this connection will be entertained.	
	CARRIED TO COLLECTION	-

ITEM	DESCRIPTION	KSHS.	CTS.
A	TRAINING LEVY		
	The Contractor's attention is drawn to legal notice No. 237 of October, 1971, which requires payment by the Contractor of a Training Levy at the rate of 1/4 % of the Contract sum on all contracts of more than Kshs. 50,000.00 in value. His tender must include for all costs arising or resulting therefrom.		
В	STANDARD LEVY The Contractor's attention is drawn to the Legal Notice No. 267 of 22nd June 1990 which require payment by the Contractor of a Standard Levy. His tender must include for all costs arising or resulting therefrom.		
С	THE NCA REGULATIONS The Contractor's attention is drawn to The National Construction Authority Regulations Legal Notice No. 74 dated 6th June 2014. The Contractor must ensure that the project, his workers and site supervisors are registered and accredited under the NCA regulations.		
D	NEMA REQUIREMENTS The Contractor shall be responsible for complying with NEMA requirements and shall allow for all costs arising or resulting therefrom. No claim of extension of time shall be allowed as result of complains regarding NEMA requirements.		
E	COVID-19 REGULATIONS COMPLIANCE The Contractor is required to comply with all COVID-19 regulations and requirements as stipulated in by-laws (and any subsequent revisions) of the Republic of Kenya and any directives issued at any time by the Government of Kenya.		
F	FIRM PRICE CONTRACT Unless otherwise specifically stated, this is a firm price contract and the Contractor must allow in his tender rates for any increase in the cost of labour and/or materials during the currency of the contract.		
G	VALUE ADDED TAX The Contractor's attention is drawn to the Legal Notice in the Finance Act part 3 Section 21(b) operative from 1st September, 1993, and any other amendments thereafter, which requires payment of VAT on all Building Construction Contracts. The Contractor should therefore include allowance in his rates and prices for prices for VAT and any other Government taxes currently in force.		
	The Contractor is to <i>insert tender prices inclusive of VAT</i> and the tender will be deemed to include for all costs arising or resulting therefrom.		
Н	OCCUPATION CERTIFICATE The Contractor's attention is drawn to the requirement of obtaining an occupation certificate from the County Government of Uasin Gshu upon completion of the works and subsequent occupation of the completed premises. The Contractor shall therefore allow for any sums or monies payable to the County for the same including liaising with them to obtain the said Certificate.		
J	STAMP CHARGES The Contractor shall allow for the payment of all stamp charges in connection with the Surety Bond and the Contract Agreement.		
	CARRIED TO COLLECTION		-

ITEM	DESCRIPTION	KSHS. CTS.
A	WARRANTY, GUARANTEES & MAINTENANCE MANUALS The Contractor shall submit all warranties, guarantees and manuals for specialized materials, workmanship and installed equipment, all in their name, to the Employer within the defects liability period.	
В	AS-BUILT DRAWINGS & DOCUMENTATIONS The Contractor is to allow for costs of preparing as-built/ as-installed drawings and requisite documentation (in a format approved by the Project Manager). These shall be submitted within the defects liability period and shall be a true representation of all the works carried out on ground.	
С	GENERAL SPECIFICATION For the full description of materials and workmanship, method of execution of the work and notes for pricing, the Contractor is referred to the Ministry of Roads, Public Works and Housing General Specification dated 1976 or any subsequent revision thereof which is issued as a separate document, and which shall be allowed in all respects unless it conflicts with the General Preliminaries, Trade Preambles or other items in these Bills of Quantities.	
D	COPYRIGHT, DETAILS TO BE PRIVATE AND CONFIDENTIAL The copyright of these Bills of Quantities is vested in the Project Manager and they may not be reproduced in whole or in part without the Project Manager's written permission. The Drawings, Bills of Quantities and Contract documents applicable to this contract are restricted by copyright. The Contractor shall treat the details of this Contract as private and confidential for his own information only and shall not publish or disclose the details of the Contract in any trade or technical paper or elsewhere (except as necessary for the purpose hereof) without the previous consent in writing of the Project Manager.	
	CARRIED TO COLLECTION	-

N	DESCRIPTION	KSHS. CTS.
C	COLLECTION	
В	Brought Forward from Page Bill 1/ 1	
B	Brought Forward from Page Bill 1/ 2	
	iought forward noin Fage bin 1/ 2	
В	Brought Forward from Page Bill 1/ 3	
В	Brought Forward from Page Bill 1/ 4	
В	Brought Forward from Page Bill 1/ 5	
В	Brought Forward from Page Bill 1/ 6	
В	Brought Forward from Page Bill 1/ 7	
В	Brought Forward from Page Bill 1/ 8	
B	Brought Forward from Page Bill 1/ 9	
B	Brought Forward from Page Bill 1/ 10	
	Norwell A Forward for an Dense Dill 1/11	
D	Brought Forward from Page Bill 1/ 11	
	TOTAL	
6	SENERAL PRELIMINARIES	

ITEM	DESCRIPTION	KSHS. CTS.
	BILL NO. 1	
	GENERAL AND PARTICULAR PRELIMINARIES	
	PARTICULAR PRELIMINARIES	
А	PARTIES	
A	(i) Employer	
	The Term "Employer" shall be deemed to mean The Principal Secretary, State Department For Housing and Urban Development (SDHUD), represented by the Secretary, Urban and Metropolitan Development, P.O. Box 30450-00100, NAIROBI.	
	The term "Employer" and "Government" wherever used in the contract document shall be synonymous.	
	(ii) Project Manager	
	The term "Project Manager" or "P.M." wherever used in these Bills of Quantities shall be deemed to imply the Project Manager as defined in the Conditions of Contract or such person or persons as may be duly authorised to represent him on behalf of the Government.	
	(iii) Architect	
	The term "Architect" shall be deemed to mean "The P.M." as defined above whose address unless otherwise notified is Metropolitan Development Department, P.O. Box 30450-00100, NAIROBI.	
	(iv) Quantity Surveyor The term "Quantity Surveyor" shall be deemed to mean "The P.M." as defined above whose address unless otherwise notified is Metropolitan Development Department, P.O. Box 30450-00100, NAIROBI.	
	(v) <u>Electrical Engineer</u> The term "Electrical Engineer" shall be deemed to mean "The P.M." as defined above whose address unless otherwise notified is Metropolitan Development Department, P.O. Box 30450-00100, NAIROBI.	
	(<u>vi) Mechanical Engineer</u> The term "Mechanical Engineer" shall be deemed to mean "The P.M." as defined above whose address unless otherwise notified is Urban Development Department, P.O. Box 30450-00100, NAIROBI.	
	(vii) Civil/ Structural Engineer The term "Structural Engineer" shall be deemed to mean "The P.M." as defined above whose address unless otherwise notified is Metropolitan Development Department, P.O. Box 30450-00100, NAIROBI.	
В	LOCATION OF THE SITE	
5	The site for works is located within the jurisdiction of the County Government of Marsabit. The Tenderer shall be deemed to have visited the site and familiarised himself with all site conditions prior to submission of tenders. No claims arising from tenderer's failure to do so will be entertained.	
	CARRIED TO COLLECTION	-

ITEM	DESCRIPTION	KSHS. CTS.
A	SCOPE OF THE CONTRACT The works to be carried out under this contract comprise of development of 3 No . retail markets each comprising:	
	Rehabilitation of 1 No. steel-framed Market shed; a Public Toilet block; 3-Room Office block; 2- Room ICT & Creche block; Chainlink boundary Walling; Paving & Storm Water drainage; and associated electrical and mechanical installations .	
	Services installations comprise of internal plumbing and drainage, external water reticulation, power and lighting installations.	
В	DESCRIPTION OF THE WORKS The works comprise of development of a retail market with associated facilities as per the above scope to completion to the specifications given.	
с	MEASUREMENTS The measurements for all Contract Bills shall be in accordance with the Standard Method of Measurement of Building and Associated Civil Works for Eastern Africa, published by the Architectural Association of Kenya, Quantity Surveyors Chapter; 2nd Edition Metric; (June 2008).	
	In the event of any discrepancies arising between the Bills of Quantities and the actual works, the site measurements shall generally take precedence. However, such discrepancies between any contract documents shall immediately be referred to the Project Manager in accordance with the Conditions of Contract. The discrepancies shall then be treated as a variation and be dealt with in accordance with the said Conditions.	
D	EXCEPTION TO THE STANDARD METHOD OF MEASUREMENT Attendance; Clause B20(a) of the Standard Method of Measurement is deleted and the following clause is substituted:-	
	Attendance on nominated Sub-Contractors shall be given as an item in each case and shall be deemed to include: allowing use of standing scaffolding, mess rooms, sanitary accommodation and welfare facilities; provision of special scaffolding where necessary; providing space for office accommodation and for storage of plant and materials; providing light and water for their work: clearing away rubbish; unloading checking and hoisting: providing electric power and removing and replacing duct covers, pipe casings and the like necessary for the execution and testing of Sub-Contractors' work and being responsible for the accuracy of the same.	
	CARRIED TO COLLECTION	-

ITEM	DESCRIPTION	KSHS. CTS.
А	TENDER DOCUMENTS	
~	Tender documents are as listed in the Instruction to Tenderers.	
В	PRICING RATES	
	The tenderer shall include for all costs in executing the whole of the works, including transport,	
	replacing damaged items, fixing, all to comply with the said Conditions of Contract.	
с	SIGNING OF THE TENDER DOCUMENTS	
C	The bidder shall append his / her signature and / or company's rubber stamp on <i>each and every</i>	
	page of tender document.	
D	DELIVERY OF TENDER	
	Tenders and all documents in connection therewith must be delivered in an addressed envelope	
	which should be properly sealed and deposited at the offices as specified in the letter	
	accompanying these documents or as indicated in the advertisement.	
	Tenders will be opened at the time specified in the letter accompanying these Tender Documents or	
	as indicated in the advertisement. Tenders delivered/received later than the above time will not be	
	opened.	
E	SUFFICIENCY OF TENDER	
E	The Contractor shall be deemed to have satisfied himself before tendering as to the correctness and	
	sufficiency of his tender for the works, the rates and prices stated in the priced Bills of Quantities,	
	which rates and prices shall cover all his obligations under the contract and all matters and things	
	necessary for the proper execution, completion and maintenance of the works.	
F	CONTRACT PERIOD	
	The contract period in accordance with of the conditions of contract must be adhered to.	
	The Project Manager shall strictly monitor the Contractor's progress in relation to the progress chart	
	and should it be found necessary the Project Manager shall inform the Contractor in writing that his	
	actual performance on site is not satisfactory. In all such cases the Contractor shall accelerate his	
	rate of performance production and progress by all means; such additional labour, plant, etc. and working overtime shall be at the Contractor's cost.	
G	URGENCY OF THE WORKS	
	The Contractor is notified that these "works are urgent" and should be completed within the period	
	stated in these Particular Preliminaries.	
	Where the Contract is commissed of works on more than one site the Contractor is notified that	
	Where the Contract is comprised of works on more than one site, the Contractor is notified that works on all sites must be undertaken simultaneously.	
	······,	
	The Contractor shall allow in his rates for any costs he/ she deems that he/she may incur by having	
	to complete these works within the stipulated contract period.	
н	SIGNBOARD	
	Allow for providing, erecting, maintaining throughout the course of the Contract and afterwards	
	clearing away a signboard per site as designed, specified and approved by the Project Manager.	
J	LABOUR CAMPS	
,	The Contractor shall not be allowed to house labour on site. Allow for transporting workers to and	
	from the site during the tenure of the contract.	
	CARRIED TO COLLECTION	
		-
	1	[

ITEM	DESCRIPTION	KSHS.	CTS.
А	EXISTING SERVICES		
	Prior to the commencement of any work, the Contractor is to ascertain from the relevant authority		
	the exact position, depth and level of all existing services in the area and he/she shall make		
	whatever provisions may be required by the authorities concerned for the support, maintenance		
	and protection of such services.		
В	DEMOLITIONS AND ALTERATIONS		
Б	The Contractor is to allow for all temporary protection required during the works including ordinary		
	and special dust screens, hoardings, barriers, warning signs, etc as directed by the Project Manager		
	and as necessary for the adequate propping and protection of existing property, finishes, workmen		
	employed on the site, employer's agents and the public. Any damage or loss incurred due to the		
	insufficiency of such protection must be made good by the Contractor. All protective devices are to		
	be removed on completion of the works and any necessary making good consequent upon this is		
	to be executed to the satisfaction of the Project Manager.		
	The works shall be propped, strutted and supported as necessary before any alteration or		
	demolition work commences. Prices shall include for all cleaning and preparatory work to structure		
	and finishes and for making good to all finishes on completion whether or not specifically		
	described. Unless described as set aside for re-use all arising debris and surplus materials shall be		
	carefully removed from building and carted away from site. The Contractor shall be entirely		
	responsible for any breakage or damage which may occur to materials required for re-use during		
	their removal unless it is certified by the Project Manager that such damage or breakage was		
	inevitable as a result of the condition of the item concerned.		
C			
C	MATERIALS FROM DEMOLITIONS		
	Any reusable materials arising from demolitions and not re-used in this contract shall become the		
	property of the Government. The Contractor shall allow in his rates the cost of transporting the such		
	materials to the location specified by the Project Manager.		
D	PREVENTION OF ACCIDENT, DAMAGE OR LOSS		
	The Contractor is instructed to take reasonable care in the execution of the works as to prevent		
	accidents, damage or loss and disruption of normal activities being carried out by the Employer.		
	The Contractor shall allow in his rates any expense he deems necessary by taking such care within		
	site.		
E	CLEARING AWAY		
	The Contractor shall remove all temporary works, rubbish, debris and surplus materials from the site		
	as they accumulate and upon completion of the works, remove and clear away all plant, equipment,		
	rubbish, unused materials and stains and leave in a clean and tidy state to the reasonable		
	satisfaction of the Project Manager. The whole of the works shall be delivered up clean, complete		
	and in perfect condition in every respect to the satisfaction of the Project Manager.		
F	WORKING CONDITIONS		
-	The Contractor shall also allow in his rates for any interference that he may encounter in the course		
	of execution of the works for the Government may, in some cases, ask the Contractor not to		
	proceed with the works until some activities within the site are completed.		
	proceed with the works drift some activities within the site are completed.		
	CARRIED TO COLLECTION		-
		1	

ITEM	DESCRIPTION	KSHS.	CTS.
A	PAYMENTS		
	All payments shall be made in accordance with the Conditions of Contract. The tenderer's attention is drawn to the fact that no payments shall be effected other than as prescribed. In order to facilitate this, a list of the general component elements for the works is given at the summary page of these specifications and the tenderer is requested to break down his tender sum commensurate to the said elements.		
В	PAYMENT FOR MATERIALS ON SITE All materials for incorporation in the works must be stored on site before payment is effected, unless specifically exempted by the Project Manager. This is to include materials of the Contractor, nominated sub-Contractors and nominated suppliers.		
с	CLAIMS		
C	It shall be a condition of this contract that upon it becoming reasonably apparent to the Contractor that he has incurred losses and / or expenses due to any of the contract conditions, or by any other reason whatsoever, he shall present such a claim or intent to claim notice to the Project Manager within the contract period. No claim shall be entertained upon the expiry of the said contract period.		
D	FORM OF CONTRACT The Form of Contract shall be as stipulated in the Republic of Kenya's Standard Tender Document for Procurement of Works: Building and Associated Civil Engineering Works (2021 Edition) included herein.		
Е	SPECIAL CONDITIONS OF CONTRACT		
	- Procuring Entity's name and address: <u>As prescribed in the Particular Preliminaries</u>		
	- Name and Ref. NO. of Contract: As prescribed in the Particular Preliminaries		
	- Project Manager name and Address: <u>As prescribed in the Particular Preliminaries</u>		
	- Contrator's Representative name: <u>To be advised by the Contractor upon Contract Award.</u>		
	- Key Personnel names: <u>To be advised upon Contract Award.</u>		
	- Time for completion: <u>To be filled by the Tenderer in the Form of Tender</u>		
	- Defects Notification period: <u>6 months</u>		
	- Sections: To be advised by the Project Manager upon Contract Award.		
	- Electronic Transmission Systems: <u>To be advised by the Project Manager upon Contract Award.</u>		
	- Time for the Parties entering into a Contract Agreement: Within 30 days		
	- Commencement date: <u>To be advised by the Project Manager upon Contract Award.</u>		
	- Time for access to the Site: <u>No later than the Commencement Date, and not later than 14 days</u> <u>after Commencement Date</u>		
	- Project Manager duties and Authority: <u>Variations resulting in an increase of the Accepted</u> Contract Amount in excess of 1% shall require approval of the Procuring Entity.		
	CARRIED TO COLLECTION		-

ITEM	DESCRIPTION	KSHS. CTS.
	Special Conditions of Contract (cont.)	
	 Performance security: <u>5% of the contract amount from a reputable bank/ Financial</u> <u>Institution/Approved Insurance Company</u> 	
	- Liquidated and Ascertained damages: <u>At the rate of Kshs 20,000 per week or part thereof</u>	
	- Maximum amount of damages: 10 <u>% of the final Contract Price.</u>	
	- Provisional Sums: N/A	
	- Adjustment for changes in cost: To be advised by the Project Manager upon Contract Award.	
	- Total Advance Payment: <u>N/A</u>	
	- Repayment amortization rate of advance payment: <u>To be advised by the Project Manager upon</u> <u>Contract Award.</u>	
	- Percentage of Certified Value Retained: <u>10% of the Contract Price</u>	
	- Limit of Retention: 5% of the Contract Price	
	- Plant and Materials: <u>To be advised by the Contractor upon Contract Award.</u>	
	- Minimum amount of Interim Payment Certificates: 20 <u>% of the Contract Price</u>	
	- Publishing source of commercial interest rates for financial charges in case of delayed payment: <u>To be advised by the Project Manager upon Contract Award.</u>	
	- Maximum total liability of the Contractor to the Procuring Entity : <u>To be advised by the Project</u> <u>Manager upon Contract Award.</u>	
	- Periods for submission of insurance: <u>30 days</u>	
	- Maximum amount of deductibles for insurance of the Procuring Entity's risks: <u>To be advised by the</u> <u>Project Manager upon Contract Award.</u>	
	- Minimum amount of third-party insurance: <u>To be advised by the Project Manager upon Contract</u> <u>Award.</u>	
	- The place of arbitration : Nairobi <u>Kenya</u>	
	CARRIED TO COLLECTION	
		-

м	DESCRIPTION	KSHS. CTS.
COL	LECTION	
Brou	ught forward from page Bill 1/13	-
Brou	ught forward from page Bill 1/14	-
Brou	ught forward from page Bill 1/15	
ыос	agin forward nom page bin 1/15	
Brou	ught forward from page Bill 1/16	· · · · ·
Brou	ught forward from page Bill 1/17	
Brou	ught forward from page Bill 1/18	
TOT	AL RTICULAR PRELIMINARIES	
	RED TO SUMMARY OF BILL NO. 1	

Μ	DES	SCRIPTION	KSHS. CTS.
	PROPOSED CONSTRUCTION OF ESP MARKI	ETS IN MARSABIT COUNTY	
	<u>BILL NO. 1</u>		
	GENERAL AND PARTICULAR PRELIMINARIE	<u>=S</u>	
	BILL SUMMARY		
		PAGE NO.	
	1. GENERAL PRELIMINARIES	: Bill 1/12	
	2. PARTICULAR PRELIMINARIES	: Bill 1/19	
	TOTAL		
	GENERAL AND PARTICULAR PRELIMNARIE	S	-
	CARRIED TO GRAND SUMMARY		

<u>BILL NO. 2:</u>

LAISAMIS ESP MARKET

REHABILITATION WORKS

BILL 2; SECTION NO. 1:

ITEM		UNIT	QTY	RATE	KSHS. CTS.
	SECTION NO. 1				
	REHABILITATION WORKS				
	ELEMENT NO. 1				
	PREPARATORY WORKS				
	(ALL PROVISIONAL)				
	The tenderer is advised to visit the site before pricing and ascertain the nature of the existing buildings and services. No claims arising from the tenderer's ignorance will be entertained.				
	Materials arising from demolitions will not be used in permanent works without express written permission from the Architect: All salvaged materials shall become the property of the Employer and the tenderer shall allow in his rates the cost				
	of transporting such materials as directed by the Architect. All debris arising from the demolition works shall be cart away from site and all existing works disturbed made good to the Architect's satisfaction.				
	Tenderers should allow a discount for the recovery of salvaged materials that can be re-used elsewhere during the currency of the project.				
	Allow for protection, removal and/or re-location of existing_ services.				
	Demolitions and Alterations				
	To Existing Shed:				
A	Roofing Carefully bring down any existing damaged roofing sheets, gutters and downpipes, including connectors and clips, as directed; load and cart away all arising debris; make good all disturbed surfaces.	SM	60		
В	Rub down existing painted MS roofing members; allow for cleaning of rusted surfaces with acid, repairs to damaged members to approval as necessary; apply one coat grey oxide and prepare metal surfaces to receive new finish (m.s), member girths 300-400mm (max.).	LM	1,101		
С	Structural Steel Superstructure Rub down existing MS superstructure members; repair breaks/ bends as necessary, all welded joints ground smooth; apply one coat grey oxide to prepared areas and prepare members to receive new finish (m.s), member girths 300-400mm (max.).	LM	176		
D	<u>Floor</u> Hack floor to remove existing chipped screed; load and cart away all arising debris; prepare surfaces to receive new finish (m.s).	SM	480		
	CARRIED TO COLLECTION				

ITEM		UNIT	QTY	RATE	KSHS. CTS.
	To Existing Ablution Block:				
A	Roofing Carefully bring down any existing damaged roofing sheets, gutters and downpipes, including connectors and clips, as directed; load and cart away all arising debris; make good all disturbed surfaces.	SM	10		
В	<u>Ceiling</u> Carefully bring down existing timber ceiling, including brandering framework, timber cornice and all other related fixtures; load and cart away all arising debris; make good all disturbed surfaces; prepare area to receive new finish (m.s).	SM	59		
C	<u>Walling</u> Rub down existing internal painted concrete/ masonry walls/ columns; repair and fill dents and voids with approved cement filler, sanded smooth, and apply a scheming coat to approval; prepare wall to receive new finish (m.s).	SM	124		
D	Hack wall to remove existing wall tiles; load and cart away all arising debris; prepare surfaces to receive new finish (m.s).	SM	62		
E	<u>Floor</u> Hack floor to remove existing floor tiles, including skirting; prepare surfaces to receive new finish (m.s).	SM	59		
F	Windows and Doors Rub down existing painted metal window frames and grilles; allow for cleaning of rusted surfaces with acid, repairs to damaged frames and grilles and replacement of damaged/ missing ironmongery to approval where necessary; allow for replacement of broken glazing panes; prepare metal surfaces to receive new finish (m.s).	SM	22		
G	Rub down existing painted metal doors including frames; allow for cleaning of rusted surfaces with acid, repairs to damaged panels and frames and replacement of damaged/ missing ironmongery to approval where necessary; allow for replacement of broken glazing panes; prepare metal surfaces to receive new finish (m.s).	SM	18		
Н	Carefully remove existing doors (approx. size 900 X 2,400mm high), including associated framework, ironmongery, and glazing where necessary; load and cart away all arising debris; make good all disturbed surfaces.	NO	-		
J	Carefully remove existing windows (approx. size 900 X 1,200mm high), including associated framework, ironmongery, and glazing where necessary; load and cart away all arising debris; make good all disturbed surfaces.	NO	-		
	CARRIED TO COLLECTION				

ITEM		UNIT	QTY	RATE	KSHS. CTS.
	To Existing Office Block:				
A	Roofing Carefully bring down any existing damaged roofing sheets, gutters and downpipes, including connectors and clips, as directed; load and cart away all arising debris; make good all disturbed surfaces.	SM	10		
В	<u>Ceiling</u> Carefully bring down existing timber ceiling, including brandering framework, timber cornice and all other related fixtures; load and cart away all arising debris; make good all disturbed surfaces; prepare area to receive new finish (m.s).	SM	65		
С	Walling Rub down existing internal painted concrete/ masonry walls/ columns; repair and fill dents and voids with approved cement filler, sanded smooth, and apply a scheming coat to approval; prepare wall to receive new finish (m.s).	SM	142		
D	Hack wall to remove existing wall tiles; load and cart away all arising debris; prepare surfaces to receive new finish (m.s).	SM	-		
E	<u>Floor</u> Hack floor to remove existing floor tiles, including skirting; prepare surfaces to receive new finish (m.s).	SM	65		
F	Windows and Doors Rub down existing painted metal window frames and grilles; allow for cleaning of rusted surfaces with acid, repairs to damaged frames and grilles and replacement of damaged/ missing ironmongery to approval where necessary; allow for replacement of broken glazing panes; prepare metal surfaces to receive new finish (m.s).	SM	13		
G	Rub down existing painted metal doors including frames; allow for cleaning of rusted surfaces with acid, repairs to damaged panels and frames and replacement of damaged/ missing ironmongery to approval where necessary; allow for replacement of broken glazing panes; prepare metal surfaces to receive new finish (m.s).	SM	18		
Н	Carefully remove existing doors (approx. size 900 X 2,400mm high), including associated framework, ironmongery, and glazing where necessary; load and cart away all arising debris; make good all disturbed surfaces.	NO	-		
J	Carefully remove existing windows (approx. size 900 X 1,200mm high), including associated framework, ironmongery, and glazing where necessary; load and cart away all arising debris; make good all disturbed surfaces.	NO	-		
	CARRIED TO COLLECTION				

To Existing Waste Collection Cubicle:WallingRub down existing internal painted concrete/ masonry walls/ columns; repair and fill dents and voids with approved cement filler, sanded smooth, and apply a scheming coat to approval; prepare wall to receive new finish (m.s).SM67BGates Rub down existing painted metal gate including frames; allow for cleaning of rusted surfaces with acid, repairs to damaged panels and frames and replacement of damaged/ missing ironmongery to approval where necessary; allow for replacement of broken glazing panes; prepare metal surfaces to receive new finish (m.s).SM9	
prepare wall to receive new finish (m.s). Gates B Rub down existing painted metal gate including frames; allow for cleaning of rusted surfaces with acid, repairs to damaged panels and frames and replacement of damaged/ missing ironmongery to approval where necessary; allow for replacement of broken glazing panes; prepare metal surfaces to SM 9	
ironmongery to approval where necessary; allow for replacement of broken glazing panes; prepare metal surfaces to	
C Carefully remove existing gate (approx. size 2,500 X 1,800mm	
high), including associated framework, ironmongery, and glazing where necessary; load and cart away all arising debris; make good all disturbed surfaces.	
CARRIED TO COLLECTION	

Generally Existing Services Installations. Allow for linkon with relevant Authorities where exquired. proper temporary disconnections of service concention where required. Sterilize outlets of appliances with chirole of line, and flush oid pipe runs, conduits or chases with cement matter and flush oid pipe runs. Conduits or chases with cement matter required. Allow for checking and inspection of wring and fittings. ITEM B Remove existing selectical fittings including associated conduits and an environmental subscription of service concention where required. Allow for checking and inspection of wring and fittings. ITEM C Allow a provisional sum of Kerrya Shillings One Hundred Thousand only (Kisk to be expended as directed by the Project Manager. ITEM IDEM ITEM ITEM	ITEM		UNIT	QTY	RATE	KSHS. CTS.
Allow for linison with relevant Authorities where required. aroanextion therewith. A Remove existing sanitary fittings including associated pipework, accessories and ancillates; blocking of service connection where required. Sterilize outlets of appliances with choide of lime, and flush old pipe runs, conduits or chases with cement motar. B Remove existing decircle fittings including associated conduits and ancillate; disconnection of service connection where required. Allow for checking and inspection of wiring and fittings. C MIow a provisional sum of Kenya Shillings One Hundred Thousand only (Kisk, 25,000,00) for any incidental/ unforseen Proparatory Works to be expended as directed by the Project Manager. TEM		<u>Generally</u>				
arcpartemporary disconnection of service and pay all charges in connection therewith. A Remove existing sanitary fittings including associated pipework, accessorias and ancillaries; blocking of service connection where required. Sterilize outlets of appliances with choiride of lime, and flush old pipe runs, conduits or chases with cement motar. B Remove existing electrical fittings including associated conduits and ancillaries; disconnection of service connection where required. Allow for brecking and inspection of wiring and fittings. C Allow a provisional sum of Kenya Shillings One Hundred Thousand only (K4h. 25,000.00) for any incidental/ unforscen Preparatory Works to be expended as directed by the Project Manager. ITEM		Existing Services Installations,				
A Remove existing sanitary fittings including associated pipework, accessories and ancillaries; blocking of service connection where required. Sterilize outlets or chases with cement mottar. ITEM B Remove existing electrical fittings including associated conduits and ancillaries; disconnection of service connection where required. Allow for checking and inspection of wiring and littings. ITEM C Allow a provisional sum of Kenya Shillings One Hundred Thousand only (Kdts. 25,000.00) for any incidental/unforseen Preparatory Works to be expended as directed by the Project ITEM ITEM ITEM ITEM		proper temporary disconnections of service and pay all charges				
accessories and ancillaries; blocking of service connection where required. Sterilize outlets of appliances with chloride of lime, and flush old pipe runs, conduits or chases with cement mottar. ITEM B Remove existing electrical fittings including associated conduits and ancillaries; disconnection of service connection where required. Allow a provisional sum of Kenya Shillings One Hundred Thousand only (Khs, 25,00.00) for any incidental/ unforseen Preparatory Works to be expended as directed by the Project ITEM C Allow a provisional sum of Kenya Shillings One Hundred Thousand only (Khs, 25,00.00) for any incidental/ unforseen Preparatory Works to be expended as directed by the Project ITEM INTEM INTEM INTEM		in connection therewith.				
and ancillaries; disconnection of service connection where required. Allow for checking and inspection of wiring and fittings. C Allow a provisional sum of Kenya Shillings One Hundred Thousand only (Kshz. 25,000.00) for any incidental/ unforseen Preparatory Works to be expended as directed by the Project Manager. TEM	A	accessories and ancillaries; blocking of service connection where required. Sterilize outlets of appliances with chloride of lime,				
Thousand only (Kshs. 25,000.00) for any incidental/ unforseen Preparatory Works to be expended as directed by the Project Manager.	В	and ancillaries; disconnection of service connection where required. Allow for checking and inspection of wiring and	ITEM			
CARRIED TO COLLECTION	С	Thousand only (Kshs. 25,000.00) for any incidental/ unforseen Preparatory Works to be expended as directed by the Project	ITEM			
CARRIED TO COLLECTION						
CARRIED TO COLLECTION						
CARRIED TO COLLECTION						
CARRIED TO COLLECTION						
CARRIED TO COLLECTION						
CARRIED TO COLLECTION						
CARRIED TO COLLECTION						
CARRIED TO COLLECTION						
		CARRIED TO COLLECTION				

ITEM		UNIT	QTY	RATE	KSHS. CTS.
	COLLECTION				
	Brought forward from Bill 2/S1/1				
	Brought forward from Bill 2/S1/2				
	Brought forward from Bill 2/S1/3				
	Brought forward from Bill 2/S1/4				
	Brought forward from Bill 2/S1/5				
	TOTAL				
	PREPARATORY WORKS				
	CARRIED TO SUMMARY OF SECTION NO. 1				
L	И	I	1		l

ITEM		UNIT	QTY	RATE	KSHS. CTS.
	<u>SECTION NO. 1</u>				
	REHABILITATION WORKS				
	ELEMENT NO. 2				
	ROOFING & RAINWATER DISPOSAL				
	(ALL PROVISIONAL)				
	To Existing Shed:				
	Roof Covering				
	IT5 26 gauge prepainted galvanized corrugated iron sheets as MRM or other equal and approved equivalent, with overall width of 1,020mm, effective cover width of 910mm and end laps of 250mm (all measured net): crimped to form curve; fixed to mild steel zed-purlins (m.s.) with and including nails or 8mm dia. corroshield self-tapping screws; with rubber washers and capping; complete with raking cutting as necessary; all fixed in accordance with manufacturer's printed instructions.	SM	60		
	Roof Structure				
В	Prepare and apply 3 coats gloss oil paint as "Crown Paint" or other equal approved equivalent to metal surfaces in approved colour to: Prepared metal surfaces, 300 - 400mm (max.) girth.	LM	1,101		
	Rainwater Goods				
	22 Gauge galvanised mild steel primed and prepainted (m.s) gutters, pipes and fittings				
	250 x 300mm High purpose made box gutters, with and including colas lining, jointed with mastic and bolts and fixed to roof trusses (m.s) with and including approved brackets at 900mm centres, laid to falls to fulbora outlets (m.s).	LM	20		
D	Extra over for closed ends.	NO	1		
E	Extra over for 75mm fulbora outlets.	NO	1		
F	75mm Dia. Pressed steel rainwater down pipe jointed with hemp gasket and cold caulking compound fixed to columns with approved holderbats.	LM	4		
G	Extra over for swanneck.	NO	1		
н	Extra over for shoe.	NO	1		
	Prepare and apply 3 coats gloss oil paint as "Crown Paint" or other equal approved equivalent to metal surfaces in approved colour to:				
J	Metal surfaces, 300 - 400mm (max.) girth.	SM	48		
	CARRIED TO COLLECTION				

ITEM		UNIT	QTY	RATE	KSHS. CTS.
	To Existing Ablution Block:				
	TO EXISTING ADUITON DIOLK.				
	Roof Covering				
	IT5 26 gauge prepainted galvanized corrugated iron sheets as MRM or other equal and approved equivalent, with overall width of 1,020mm, effective cover width of 910mm and end laps of 250mm (all measured net): crimped to form curve; fixed to mild steel zed-purlins (m.s.) with and including nails or 8mm dia. corroshield self-tapping screws; with rubber washers and capping; complete with raking cutting as necessary; all fixed in accordance with manufacturer's printed instructions.		10		
	Roof Structure				
	Prepare and apply one coat wood primer, one undercoat and two finishing coats of "Crown' first quality gloss oil paint: Timber Fascia/barge boards, 200 - 300 mm girth. Rainwater Goods	LM	41		
	22 Gauge galvanised mild steel primed and prepainted (m.s) gutters, pipes and fittings 250 x 300mm High purpose made box gutters, with and				
	including colas lining, jointed with mastic and bolts and fixed to fascia boards with and including approved brackets at 900mm centres, laid to falls to fulbora outlets (m.s).	LM	-		
D	Extra over for closed ends.	NO	-		
E	Extra over for 75mm fulbora outlets.	NO	-		
F	75mm Dia. Pressed steel rainwater down pipe jointed with hemp gasket and cold caulking compound fixed to columns with approved holderbats.	LM	-		
G	Extra over for swanneck.	NO	-		
Н	Extra over for shoe.	NO	-		
	Prepare and apply 3 coats gloss oil paint as "Crown Paint" or other equal approved equivalent to metal surfaces in approved colour to: Metal surfaces, 300 - 400mm (max.) girth.	SM	-		
	CARRIED TO COLLECTION				

ITEM		UNIT	QTY	RATE	KSHS. CTS.
	To Existing Office Block:				
	TO Existing Office Block.				
	Roof Covering				
A	IT5 26 gauge prepainted galvanized corrugated iron sheets as MRM or other equal and approved equivalent, with overall width of 1,020mm, effective cover width of 910mm and end laps of 250mm (all measured net): crimped to form curve; fixed to mild steel zed-purlins (m.s.) with and including nails or 8mm dia. corroshield self-tapping screws; with rubber washers and capping; complete with raking cutting as necessary; all fixed in accordance with manufacturer's printed instructions.		10		
	Roof Structure				
	Prepare and apply one coat wood primer, one undercoat and				
	two finishing coats of "Crown' first quality gloss oil paint:				
В	Timber Fascia/barge boards, 200 - 300 mm girth.	LM	36		
	Rainwater Goods				
	22 Gauge galvanised mild steel primed and prepainted (m.s) gutters, pipes and fittings				
С	250 x 300mm High purpose made box gutters, with and including colas lining, jointed with mastic and bolts and fixed to fascia boards with and including approved brackets at 900mm centres, laid to falls to fulbora outlets (m.s).	LM	-		
D	Extra over for closed ends.	NO	-		
E	Extra over for 75mm fulbora outlets.	NO	-		
F	75mm Dia. Pressed steel rainwater down pipe jointed with hemp gasket and cold caulking compound fixed to columns with approved holderbats.	LM	-		
G	Extra over for swanneck.	NO	-		
н	Extra over for shoe.	NO	-		
	Prepare and apply 3 coats gloss oil paint as "Crown Paint" or other equal approved equivalent to metal surfaces in approved colour to:				
J	Metal surfaces, 300 - 400mm (max.) girth.	SM	-		
	CARRIED TO COLLECTION				

EM		UNIT	QTY	RATE	KSHS.	CTS.
	COLLECTION					
	Brought forward from Bill 2/S1/7					
	Brought forward from Bill 2/S1/8					
	Brought forward from Bill 2/S1/9					
	TOTAL					
	ROOFING & RAINWATER DISPOSAL					
	CARRIED TO SUMMARY OF SECTION NO. 1					

SECTION NO.1ABLUTION BLOCKELEMENT NO.3WINDOWS(ALL PROVISIONAL)To Existing Ablution Block:CalazingProvide sizes as per detail x 5 mm thick clear glass unit complete with nubber gasket and rubber beadings all round.SMBDitto, obscure.BDitto, obscure.CTo metal surfaces; both sides measured flat.CDitto, obscure.Glazing nd approved equivalent:: complete with nubber gasket and rubber beadings all round.GDPrevide Sizes as per detail x 5 mm thick clear glass unit complete with nubber gasket and rubber beadings all round.GTo metal surfaces; both sides measured flat.CDProvide sizes as per detail x 5 mm thick clear glass unit complete with rubber gasket and rubber beadings all round.GDProvide sizes as per detail x 5 mm thick clear glass unit complete with rubber gasket and rubber beadings all round.GDDProvide gaivalent:: rometal surfaces, both sides measured flat.FThree costs first quality gloss oil paint to Crown Paints or equal and approved equivalent:: To metal surfaces, both sides measured flat.FTo metal surfaces, both sides measured flat.FDD <th>KSHS. CTS.</th> <th>RATE</th> <th>QTY</th> <th>UNIT</th> <th></th> <th>ITEM</th>	KSHS. CTS.	RATE	QTY	UNIT		ITEM
ABLUTION BLOCK Image: Section of the section of th				ĺ	SECTION NO. 1	
ELEMENT NO. 3 Image: Second Secon				Í		
WINDOWS Image: Construction of the section of the				Í	ABLUTION BLOCK	
(ALL PROVISIONAL)IIO Existing Ablution Block:IGlazing Provide sizes as per detail x 5 mm thick clear glass unit complete with rubber gasket and rubber beadings all round.SMBDitto, obscure.SMBThree coats first quality gloss oil paint to Crown Paints or equal: and approved equivalent:: To metal surfaces; both sides measured flat.SMCGlazing Provide sizes as per detail x 5 mm thick clear glass unit complete with rubber gasket and rubber beadings all round.SMBDitto, obscure.SMCThree coats first quality gloss oil paint to Crown Paints or equal: and approved equivalent:: To metal surfaces; both sides measured flat.SMCGlazing Provide sizes as per detail x 5 mm thick clear glass unit complete with rubber gasket and rubber beadings all round.SMEDitto, obscure.SMAFDitto, obscure.SMAAThree coats first quality gloss oil paint to Crown Paints or equal: and approved equivalent::SMA					ELEMENT NO. 3	
Image: Non-Section Constraints of the section Constraints o				Í	WINDOWS	
AGlazing Provide sizes as per detail x 5 mm thick clear glass unit complete with rubber gasket and rubber beadings all round.SM-BDitto, obscure.SM8Three coats first quality gloss oil paint to Crown Paints or equal and approved equivalent:- To metal surfaces; both sides measured flat.SM22DGlazing Provide sizes as per detail x 5 mm thick clear glass unit complete with rubber gasket and rubber beadings all round.SM22DGlazing Provide sizes as per detail x 5 mm thick clear glass unit complete with rubber gasket and rubber beadings all round.SM-EDitto, obscure.SM4Three coats first quality gloss oil paint to Crown Paints or equal and approved equivalent:-SM4					(ALL PROVISIONAL)	
AProvide sizes as per detail x 5 mm thick clear glass unit complete with rubber gasket and rubber beadings all round.SM-BDitto, obscure.SM8CThree coats first quality gloss oil paint to Crown Paints or equal and approved equivalent:- To metal surfaces; both sides measured flat.SM22CTo Existing Office Block: Complete with rubber gasket and rubber beadings all round.SM22DGlazing Provide sizes as per detail x 5 mm thick clear glass unit complete with rubber gasket and rubber beadings all round.SM-EDitto, obscure.SM4Three coats first quality gloss oil paint to Crown Paints or equal and approved equivalent:-SM4					To Existing Ablution Block:	
Three coats first quality gloss oil paint to Crown Paints or equal and approved equivalent:- To metal surfaces; both sides measured flat.SM22To Existing Office Block:Image: Complete Block:SMImage: Complete Block:DGlazing Provide sizes as per detail x 5 mm thick clear glass unit complete with rubber gasket and rubber beadings all round.SM-EDitto, obscure.SM4Three coats first quality gloss oil paint to Crown Paints or equal and approved equivalent:-SM4			-	SM	Provide sizes as per detail x 5 mm thick clear glass unit	A
Three coats first quality gloss oil paint to Crown Paints or equal and approved equivalent:- To metal surfaces; both sides measured flat.SM22To Existing Office Block:Image: Complete Block:SMImage: Complete Block:DGlazing Provide sizes as per detail x 5 mm thick clear glass unit complete with rubber gasket and rubber beadings all round.SM-EDitto, obscure.SM4Three coats first quality gloss oil paint to Crown Paints or equal and approved equivalent:-SM4			8	SM	Ditto, obscure.	В
And approved equivalent:- To metal surfaces; both sides measured flat.SM22To Existing Office Block:-Blazing Provide sizes as per detail x 5 mm thick clear glass unit complete with rubber gasket and rubber beadings all round.SMEDitto, obscure.SMThree coats first quality gloss oil paint to Crown Paints or equal and approved equivalent:-SM				ĺ		
To Existing Office Block: Image: Complexity of the sizes as per detail x 5 mm thick clear glass unit complete with rubber gasket and rubber beadings all round. SM - E Ditto, obscure. SM 4 Three coats first quality gloss oil paint to Crown Paints or equal and approved equivalent:- SM 4				Í	and approved equivalent:-	
Glazing D Glazing Provide sizes as per detail x 5 mm thick clear glass unit SM complete with rubber gasket and rubber beadings all round. SM E Ditto, obscure. Three coats first quality gloss oil paint to Crown Paints or equal and approved equivalent:- SM			22	SM	To metal surfaces; both sides measured flat.	С
D Provide sizes as per detail x 5 mm thick clear glass unit complete with rubber gasket and rubber beadings all round. SM - E Ditto, obscure. SM 4 Three coats first quality gloss oil paint to Crown Paints or equal and approved equivalent:- Image: Complete co					To Existing Office Block:	
complete with rubber gasket and rubber beadings all round. SM - E Ditto, obscure. SM 4 Three coats first quality gloss oil paint to Crown Paints or equal and approved equivalent:- Image: Complete with rubber gasket and rubber beadings all round. SM						
Three coats first quality gloss oil paint to Crown Paints or equal and approved equivalent:-			-	SM		D
and approved equivalent:-			4	SM	Ditto, obscure.	E
and approved equivalent:-				ĺ	Three coats first quality gloss oil paint to Crown Paints or equal	
			12	SM.	and approved equivalent:-	F
			15	2141	no metal surfaces, both sides measured hat.	г
				Í		
				Í		
TOTAL					TOTAL	
WINDOWS						
CARRIED TO SUMMARY OF SECTION NO. 1					CARRIED TO SUMMARY OF SECTION NO. 1	

	SECTION NO. 1 ABLUTION BLOCK ELEMENT NO. 4 DOORS (ALL PROVISIONAL) To Existing Ablution Block: Mild Steel Doors			
	ABLUTION BLOCK ELEMENT NO. 4 DOORS (ALL PROVISIONAL) To Existing Ablution Block:			
	ELEMENT NO. 4 DOORS (ALL PROVISIONAL) To Existing Ablution Block:			
	DOORS (ALL PROVISIONAL) To Existing Ablution Block:			
	(ALL PROVISIONAL) To Existing Ablution Block:			
	To Existing Ablution Block:			
	Mild Steel Doors			
	Three coats first quality gloss oil paint to Crown Paints or equal and approved:-			
	To doors; both sides measured flat.	SM	18	
В	Ditto, 100 - 200mm girth.	LM	23	
	Timber doors			
	Prepare surfaces: apply three coats first quality gloss oil paint or			
	<u>other equal approved to:</u> General timber surfaces.	SM	36	
D	Ditto: 100mm - 200 mm girth.	LM	56	
	Not exceeding 100 mm girth.	LM	69	
Ľ	Not exceeding 100 min girth.	LIVI	09	
	To Existing Office Block:			
	Mild Steel Doors			
	Three coats first quality gloss oil paint to Crown Paints or equal			
	<u>and approved:-</u> To doors; both sides measured flat.	SM	18	
G	Ditto, 100 - 200mm girth.	LM	23	
	Timber doors			
	Prepare surfaces: apply three coats first quality gloss oil paint or			
	other equal approved to:	C M		
	General timber surfaces.	SM	-	
J	Ditto: 100mm - 200 mm girth.	LM	-	
к	Not exceeding 100 mm girth.	LM	-	
	TOTAL			
	DOORS			

ITEM		UNIT	QTY	RATE	KSHS. CTS.
	SECTION NO. 1				
	REHABILITATION WORKS				
	<u>ELEMENT NO. 5</u>				
	FINISHES				
	(ALL PROVISIONAL)				
	To Existing Shed:				
	Floor Finishes				
A	Screed: cement and sand (1:4) on concrete: Power float finished To prepared surfaces; 50mm Thick screed with approved integral dust proofing and concrete hardener additives; laid on concrete surface bed a.b.d to falls and cross falls; power floated finish, with and including all labours of floating and finishing.	SM	480		
	MS Superstructure Paintworks				
	Prepare and apply 3 coats gloss oil paint as "Crown Paint" or other equal approved equivalent to metal surfaces in approved colour to:				
	Metal surfaces, 300 - 400mm (max.) girth.	LM	176		
	CARRIED TO COLLECTION				

		UNIT	QTY	RATE	KSHS. CTS.
	To Existing Ablution Block:				
	Floor Finishes				
	Screed: cement and sand (1:4) on concrete: wood floated.				
	32mm Thick screed with approved integral dust proofing				
	additive; laid to falls and cross falls, wood float finished; to receive terrazzo finish (m.s).	SM	59		
r	receive terrazzo imism (m.s).				
	<u>Terrazzo Paving</u> 15mm Thick insitu terrazzo paving which chippings of colours				
	approved by the Project Manager and to Project Manager's	SM	59		
c	design and patterns on screeded bed (m.s.)				
C 1	100 x 20mm Thick terrazzo skirting.	LM	99		
D		LM	248		
		LIVI	240		
	Wall Finishes				
	Internal wall finishes				
(Ceramic wall tiles to regular pattern bedded and jointed in				
	cement mortar (1:4). Grouting joints with matching colour				
	<u>cement</u> 300 x 600 x 6mm non-slip ceramic tiles to prepared surfaces.	SM	124		
	Prepare surfaces and apply three coats silk vinyl emulsion paint of approved colour as 'Crown Paints' or similar approved				
	equivalent to:				
FF	Prepared surfaces.	SM	62		
<u>E</u>	External wall finishes				
F	Painting and decoration				
	Prepare and apply three coats of exterior quality emulsion	CM.	15		
	permacote paint with Teflon as "Crown Paints" or equal and approved equivalent; to existing surfaces.	SM	15		
	Ceiling				
	Gypsum Ceiling				
H S	9mm Thick gypsum ceiling edged with approved scrim joint				
	filler, fixed at specified centres to and including steel	SM	59		
	hangers/25x25 timber eggcrate framework to Archiect's approval with and including approved screws. Ceiling height as	2101	39		
	per Architectural sections.				
JE	Ex. 75 x 75 mm Gypsum cornice, moulded.	LM	99		
	Prepare surfaces, apply three coats silk vinyl emulsion paint as				
	"Crown Paint" or other equal and approved equivalent: to	CM	50		
К	Gypsum surfaces.	SM	59		
L	Ditto, 100-200mm girth.	LM	99		
	CARRIED TO COLLECTION				
├ ─- [*]					

ITEM		UNIT	QTY	RATE	KSHS. CTS.
	To Existing Office Block:				
	Floor Finishes				
	Screed: cement and sand (1:4) on concrete: wood floated.				
А	32mm Thick screed with approved integral dust proofing				
	additive; laid to falls and cross falls, wood float finished; to receive terrazzo finish (m.s).	SM	65		
В	Terrazzo Paving 15mm Thick insitu terrazzo paving which chippings of colours				
	approved by the Project Manager and to Project Manager's	SM	65		
	design and patterns on screeded bed (m.s.)				
С	100 x 20mm Thick terrazzo skirting.	LM	58		
D	32 x 3 mm Plastic dividing strips to Project Manager's design.	LM	73		
	Wall Finishes				
	Internal wall finishes				
	Ceramic wall tiles to regular pattern bedded and jointed in				
	cement mortar (1:4). Grouting joints with matching colour cement				
E	300 x 600 x 6mm non-slip ceramic tiles to prepared surfaces.	SM	-		
	Prepare surfaces and apply three coats silk vinyl emulsion paint				
	of approved colour as 'Crown Paints' or similar approved				
	<u>equivalent to:</u> Prepared surfaces.	SM	142		
		5111	112		
	External wall finishes				
	Painting and decoration				
	Prepare and apply three coats of exterior quality emulsion permacote paint with Teflon as "Crown Paints" or equal and	SM	15		
	approved equivalent; to existing surfaces.				
	<u>Ceiling</u>				
	Gypsum Ceiling				
	9mm Thick gypsum ceiling edged with approved scrim joint filler,fixed at specified centres to and including steel				
	hangers/25x25 timber eggcrate framework to Archiect's	SM	65		
	approval with and including approved screws. Ceiling height as per Architectural sections.				
J	Ex. 75 x 75 mm Gypsum cornice, moulded.	LM	58		
	Prepare surfaces, apply three coats silk vinyl emulsion paint as				
к	"Crown Paint" or other equal and approved equivalent: to	SM	65		
ĸ	Gypsum surfaces.	JIVI	60		
L	Ditto, 100-200mm girth.	LM	58		
	CARRIED TO COLLECTION				

ITEM		UNIT	QTY	RATE	KSHS. CTS.
	To Existing Waste Collection Cubicle:				
	Floor Finishes				
А	Screed: cement and sand (1:4) on concrete: Power float finished To prepared surfaces; 50mm Thick screed with approved integral dust proofing and concrete hardener additives; laid on concrete surface bed a.b.d to falls and cross falls; power floated finish, with and including all labours of floating and finishing.	SM	25		
	Wall Finishes				
	Internal wall finishes				
В	Plaster; 9mm first coat of cement, lime putty and sand (1:2:9); 4mm second coat of cement lime putty and sand (1:1:6); wood floated 12mm Thick to concrete (maconny curfaces	SM	67		
Б	13mm Thick to concrete/ masonry surfaces.	21/1	67		
	CARRIED TO COLLECTION				

В	COLLECTION Brought forward from Bill 2/S1/13 Brought forward from Bill 2/S1/14		
В	Brought forward from Bill 2/S1/13 Brought forward from Bill 2/S1/14		
В	Brought forward from Bill 2/S1/13 Brought forward from Bill 2/S1/14		
В	rought forward from Bill 2/S1/14		
В	rought forward from Bill 2/S1/14		
В			
В			1
В			
	rought forward from Bill 2/S1/15		
	Brought forward from Bill 2/S1/15		
В			
В			
	rought forward from Bill 2/S1/16		
	-		
	OTAL		
C	ARRIED TO SUMMARY OF SECTION NO. 1		

ITEM		UNIT QTY	RATE	KSHS.	CTS.
	SECTION NO. 1				
	REHABILITATION WORKS				
	SECTION SUMMARY				
	ELEMENT				
1	PREPARATORY WORKS	:			
2	ROOFING & RAINWATER DISPOSAL	:			
3	WINDOWS	:			
4	DOORS	:			
5	FINISHES	:			
	TOTAL				
	CARRIED TO SUMMARY OF BILL 2				

ABLUTION BLOCK

BILL 2; SECTION NO. 3:

ITEM		UNIT	QTY	RATE	KSHS. CTS.
	SECTION NO. 3				
	ABLUTION BLOCK				
	<u>ELEMENT NO. 1</u>				
	<u>SUBSTRUCTURES</u>				
	(ALL PROVISIONAL)				
А	Site Clearance Clear site of all vegetation including small trees, scrubs and bushes; grub up roots; load and cart away material to spoil.	SM	109		
	<u>Excavation</u> Oversite excavation to reduce levels; average depth of 200mm.	SM	109		
	Bulk excavation in red cotton soil: depth not exceeding 1.50m commmencing from stripped level.	СМ	-		
	Excavate trenches for strip foundation: depth not exceeding 1.50m commencing from stripped level.	СМ	47		
E	Excavate pits for column bases: ditto.	СМ	27		
F	<u>Rock excavation</u> Extra over all excavation for breaking up rock irrespective of class of rock.	СМ	19		
G	<u>Return, fill and ram</u> Approved fillings around columns and sub-walls: backfill, water and compact in 150 mm layers; selected excavated materials.	СМ	46		
н	<u>Removal of surplus materials</u> Remove surplus excavated spoil from site to a place approved by the local authority.	СМ	52		
J	Plunking and strutting Allow for upholding and supporting sides of excavations including any necessary plunking and strutting.	ITEM			
К	<u>Disposal of Water</u> Remove stagnant water and maintain all substructural works free from water by any means necessary including pumping, baling, etc.	ITEM			
	<u>Mass concrete class 15: in</u> 50mm Thick blinding under column bases.	SM	18		
М	Ditto under strip foundation.	SM	32		
	CARRIED TO COLLECTION				

ITEM		UNIT	QTY	RATE	KSHS. CTS.
А	<u>Vibrated reinforced concrete class 25/20 in:-</u> Column bases.	СМ	6		
В	Columns.	СМ	1		
С	Strip foundation footing.	СМ	7		
D	150mm Thick floor slab.	SM	59		
	Bar reinforcement: High tensile reinforcement to BS. 4461 including cutting, bending, overlaps, spacer blocks and tying stirrups:				
E	Assorted.	KG	599		
F	<u>Sawn formwork: to</u> Sides: column bases.	SM	15		
G	Sides: columns.	SM	9		
н	Sides: strip footing.	SM	21		
J	Edges: floor slab, 75 - 150mm wide	LM	32		
К	BRC Fabric mesh reinforcement Ref. A142 laid in concrete surface bed with minimum 150mm side and end laps (measured nett - no allowances made for laps; including bends tying wire and distance blocks) - Allow for laps and connection to existing mesh reinforcement. To floor slab.	SM	59		
L	Approved load bearing square shaped natural stones from approved quarry minimum crushing strength 7.5 N/mm2, medium chisel dressed on both sides, built to courses in cement/ sand (1:3) mortar; as described in:- 200mm Thick walling.	SM	76		
М	<u>Hardcore</u> 300mm Thick hardcore filling in making up levels; laid, well levelled and compacted in 150 mm thick (maximum) layers.	SM	48		
Ν	<u>Blinding</u> 50mm Thick approved quality murram blinding to surfaces of hardcore, rolled smooth.	SM	48		
	Anti-termite treatment Termidor 25EC Anti-termite chemical treatment, or other equal and approved anti-termite insecticide: applied by approved professional pest control specialist: applied strictly in accordance with the manufacturer's instructions: 10 year guarantee.	SM	48		
	<u>Damp Proof Membrane</u> 1000 Gauge polythene sheet damp proofing membrane laid over hardcore bed, laid in minimum 150mm side laps; (measured nett - no allowances made for laps) - Allow for laps.	SM	59		
	CARRIED TO COLLECTION				

ITEM		UNIT	QTY	RATE	KSHS. CTS.
A	<u>Plinth Finish</u> 16mm Thick cement/sand (1:3) render to plinth; wood float finish.	SM	10		
В	Approved bituminous paint to rendered plinths.	SM	10		
С	Precast Concrete Slabs 600 x 600 x 80 mm Thick precast concrete paving slabs square patterns pointed in cement/sand (1:4) mortar and bedded on 50 mm sand bed on and including hardcore bed.	SM	44		
	CARRIED TO COLLECTION				
	COLLECTION				
	Brought forward from Bill 2/S3/1				
	Brought forward from Bill 2/S3/2				
	Brought down from above				
 					
	SUBSTRUCTURES				
	CARRIED TO SUMMARY OF SECTION NO. 3				

ITEM		UNIT	QTY	RATE	KSHS. CTS.
	SECTION NO. 3				
	ABLUTION BLOCK				
	ELEMENT NO. 2				
	<u>SUPERSTRUCTURES</u>				
	Reinforced Concrete Superstructures				
	<u>Sawn formwork: to</u>				
А	Sides and soffits: beams.	SM	53		
В	Sides: columns.	SM	18		
	Bar reinforcement: High tensile reinforcement to BS. 4461				
	including cutting bending overlaps spacer blocks and tying stirrups				
	Assorted.	KG	588		
	<u>Vibrated reinforced concrete class 25/20 in:-</u>				
	Ring beams.	СМ	4		
E	Columns.	СМ	1		
		1			
		1			
	TOTAL	1			
	SUPERSTRUCTURES				
	CARRIED TO SUMMARY OF SECTION NO. 3				

ITEM		UNIT	QTY	RATE	KSHS. CTS.
	SECTION NO. 3				
	ABLUTION BLOCK				
	ELEMENT NO. 3				
	WALLING				
A	Approved load bearing square shaped natural stones from approved quarry, machine cut on both sides, built to courses in cement/ sand (1:3) mortar; complete with fair raking cutting to top of wall and labour and materials in eaves filling: including_ reinforcing with 20 gauge galvanised mild steel butterfly tie hoop iron at every alternate course for walling less than 200mm thick; as described in:- 200mm Thick walling. Externally.	SM	58		
В	Ditto, Internally.	SM	31		
С	150mm Thick walling. Internally.	SM	33		
D	Hessian based bituminous felt 3 ply membrane damp proof course or other equal approved damp-proof course; laid on and including cement and sand (1:4) mortar:- 200 mm Wide.	LM	47		
E	150 mm Wide.	LM	20		
	TOTAL				
	WALLING				
	CARRIED TO SUMMARY OF SECTION NO. 3				

ITEM		UNIT	QTY	RATE	KSHS. CTS.
	SECTION NO. 3				
	ABLUTION BLOCK				
	<u>ELEMENT NO. 4</u>				
	ROOFING & RAINWATER DISPOSAL				
	(ALL PROVISIONAL)				
	Roof Covering				
А	IT5 26 gauge prepainted galvanized corrugated iron sheets with overall width of 1,020mm, effective cover width of 910mm and end laps of 250mm (all measured net): fixed to mild steel zed- purlins (m.s.) with and including nails or 8mm dia. corroshield self-tapping screws; with rubber washers and capping; complete with raking cutting as necessary; all fixed in accordance with manufacturer's printed instructions.	SM	73		
В	Ridge /hip cover accessory in IT5 profile 26 gauge; fixed in accordance with manufacturer's printed instructions.	LM	16		
с	Flashing accessory ditto, to valleys.	LM	11		
	Roof Structure				
	Sawn cypress second grade; pressure impregnated; hoisted to a height of approx. 2,700 mm above ground level; all nails, hoop iron, splice plates and other jointing accessories: treated with approved preservative; in trusses to structural engineer's				
D	<u>approval:</u> 100 x 50 mm Rafters.	LM	111		
E	100 x 50 mm Tie beam or Joist.	LM	89		
F	100 x 50 mm King post.	LM	22		
G	75 x 50mm Struts/ ties.	LM	122		
	Independent members				
н	100 x 50mm Purlins.	LM	214		
J	100 x 50mm Ridge/hip board.	LM	16		
К	Ditto Common Rafters.	LM	111		
L	Ditto, Valley rafters.	LM	11		
М	100 x 50 mm Wall plate on and including cement and sand (1:4) bed; plugged and fixed to concrete ring beam with and including 24 gauge hoop iron lapped over and nailed to wall plate and 100 mm dia. x 150 mm long mild steel fish tailed bolts at 1200mm c/c.	LM	67		
	CARRIED TO COLLECTION				

ITEM		UNIT	QTY	RATE	KSHS. CTS.
	<u>Wrot cypress; knot primed and stopped; fixed to trusses</u> 25 x 225mm Wide fascia/barge boards.	LM	41		
	Prepare and apply one coat wood primer, one undercoat and				
	two finishing coats of "Crown' first quality gloss oil paint:				
В	Fascia/barge boards, 200 - 300 mm girth.	LM	41		
	Rainwater Goods				
	14 Gauge galvanised mild steel primed and prepainted (m.s) gutters, pipes and fittings				
	250 x 300mm High purpose made box gutters, with and				
	including colas lining, jointed with mastic and bolts and				
	fixed to fascia boards (m.s) with and including approved	LM	16		
	brackets at 900mm centres, laid to falls to fulbora outlets				
	(m.s).				
D	Extra over for closed ends.	NO	4		
E	Extra over for 75mm fulbora outlets.	NO	4		
			-		
	75mm Dia. Pressed steel rainwater down pipe jointed with				
	hemp gasket and cold caulking compound fixed to columns with approved holderbats.	LM	11		
G	Extra over for swanneck.	NO	4		
н	Extra over for shoe.	NO	4		
	Prepare and apply 3 coats gloss oil paint as "Crown Paint" or				
	other equal approved equivalent to metal surfaces in approved colour to:				
J	Metal surfaces, generally.	SM	11		
	In wrot cypress				
	20mm Thick T&G boarding in 75mm widths to eaves on and				
	including 50 x 50mm sawn treated cypress brandering at	SM	25		
	600mm c/c and 75 x 50mm timber brackets at 1800mm centres.	2101	25		
	25mm Wrot cypress quadrant, bedded, plugged and fixed to wall/fascia at junction with T&G boarding (m.s).	LM	41		
	Prepare and apply three coats premium quality clear varnish				
	from an approved manufacturer				
М	Timber surfaces.	SM	25		
Ν	Ditto, 0-100mm girth.	LM	41		
	CARRIED TO COLLECTION				

1	UNIT	QTY	RATE	KSHS. CTS
COLLECTION				
Brought forward from Bill 2/S3/6				
Brought forward from Bill 2/S3/7				
TOTAL				
ROOFING & RAINWATER DISPOSAL			1	

ITEM		UNIT	QTY	RATE	KSHS. CTS.
	SECTION NO. 3				
	ABLUTION BLOCK				
	ELEMENT NO. 5				
	<u>WINDOWS</u>				
	Window moulds/ cill in cement sand 1:4 mix; cill fair faced, twice throated, twice weathered:	-			
А	100 x 50 mm Thick.	LM	11		
	Prepare surfaces, apply three coats 'Crown Solo' vinyl emulsion				
В	<u>paint or other equal approved equivalent: to</u> Concrete surfaces.	LM	11		
	Purpose made mild steel metal casement windows; comprising 25 x 25 x 3 mm Z-sections mullions and transoms, 50mm dia. x. 3mm thick mild steel louvres welded to and including 50 x 50 x 2mm mild steel frames at specified centres; all neatly cut, bent and welded to pattern; complete with brass fixing lugs, stay				
	bars, fasteners and all other ironmongery, and with permanent. vents with 3-ply mosquito gauze at the top; with one coat red oxide primer: build into masonry including bedding frames in cement and sand (1:3) mortar and pointing in mastic all round:				
С	Window overall size 2,100mm x 900mm high; to Project Manager's detail.	NO	2		
D	Ditto size 1,200mm x 900mm high; ditto.	NO	3		
E	Ditto size 1,200mm x 1,500mm high; ditto.	NO	2		
F	<u>Glazing</u> Provide sizes as per detail x 5 mm thick clear glass unit complete with rubber gasket and rubber beadings all round.	SM	4		
G	Ditto, obscure.	SM	8		
Н	<u>Three coats first quality gloss oil paint to Crown Paints or equal</u> <u>and approved equivalent:-</u> To metal surfaces; both sides measured flat.	SM	22		
	TOTAL				
	WINDOWS				
	CARRIED TO SUMMARY OF SECTION NO. 3				

ITEM		UNIT	QTY	RATE	KSHS. CTS.
	SECTION NO. 3				
	ABLUTION BLOCK				
	<u>ELEMENT NO. 6</u>				
	<u>DOORS</u>				
	Mild Steel Doors				
	Mild steel door overall size 2,000 x 2,100 mm high; with 2no.				
	equal openable leaves: each leaf comprising 50mm dia. x 3mm thick mild steel louvres welded to and including 50 x 50 x 2mm				
	mild steel frames at specified centres; all neatly cut, bent and				
	welded to pattern; with one coat red oxide primer and including fixing to and making good masonry/ concrete surfaces; to				
	Project Manager's detail				
A	Door overall size 900 x 2,400 mm high ; to Project Manager's detail. Externally.	NO	4		
	In mild steel				
В	50 x 50 x 2mm RHS frame bedded in masonry/ concrete surfaces.	LM	23		
	Three coats first quality gloss oil paint to Crown Paints or equal				
C	<u>and approved:-</u> To doors; both sides measured flat.	SM	18		
С	To doors, both sides measured hat.	2101	10		
D	Ditto, 100 - 200mm girth.	LM	23		
	Supply and fix: 'UNION' or other equal approved ironmongery:				
	matching screws: locks to include a set of 3 keys: available from their authorised local dealers; to Project Manager's approval; welded to frame.				
E	100mm Soldered mild steel washered hinges.	PRS	1.5		
F	Union master keyed cylinder lock.	NO	1		
G	Stainless steel lever handles.	NO	2		
	Timber doors				
Н	45mm Thick solid core ordinary flush door overall size 900 x 2,400mm high: to Project Manager's detail.	NO	8		
J	Ditto, overall size 1,200 x 2,400mm high: to Project Manager's detail.	NO	1		
	In wrot cypress, prime grade				
к	Ex. 120 x 25mm moulded frames.	LM	47		
L	Ex. 75 x 25mm moulded architrave.	LM	47		
М	Ex. 100 x 25mm transomes.	LM	9		
Ν	Ex. 25 x 25mm beading to glazing (m.s).	LM	23		
	CARRIED TO COLLECTION				

ITEM		UNIT	QTY	RATE	KSHS. CTS.
	Durana and annu case set of all minium word miner hafers				
	Prepare and apply one coat of aluminium wood primer before fixing: to back of wood				
А	Over 100 but not exceeding 200 mm girth.	LM	47		
В	Not exceeding 100 mm girth.	LM	47		
	Prepare surfaces: apply three coats first quality gloss oil paint or				
	other equal approved to:				
С	General timber surfaces.	SM	36		
D	Ditta: 100mm 200 mm sinth	LM	56		
D	Ditto: 100mm - 200 mm girth.	LIVI	20		
E	Not exceeding 100 mm girth.	LM	69		
F	<u>Glazing</u> Provide sizes as per detail x 5 mm thick clear glass unit to				
'	timber glazing beads (m.s).	SM	3		
	Supply and fix: 'UNION' or other equal approved ironmongery:				
	matching screws: locks to include a set of 3 keys: available from				
	their authorised local dealers; to Project Manager's approval;				
G	<u>welded to frame.</u> 100mm Brass butt hinges.	PRS	13.5		
0	loonin blass batt ninges.		1010		
Н	Indicator lock "Vacant/Engaged".	NO	9		
		NO	10		
J	Door handles.	NO	18		
К	Rubber door stop (floor/ wall mounted).	NO	9		
	CARRIED TO COLLECTION				
	COLLECTION				
	Brought forward from Bill 1(C)/S4/9				
	Brought down from above				
	TOTAL DOORS				
	CARRIED TO SUMMARY OF SECTION NO. 3				
L	0	I	1		1

ITEM		UNIT	QTY	RATE	KSHS. CTS.
	SECTION NO. 3				
	ABLUTION BLOCK				
	ELEMENT NO. 7				
	<u>FINISHES</u>				
	Floor Finishes				
A	Screed: cement and sand (1:4) on concrete: wood floated. 32mm Thick screed with approved integral dust proofing additive; laid to falls and cross falls, wood float finished; to receive terrazzo finish (m.s).	SM	59		
В	<u>Terrazzo Paving</u> 15mm Thick insitu terrazzo paving which chippings of colours approved by the Project Manager and to Project Manager's	SM	59		
	design and patterns on screeded bed (m.s.)				
С	100 x 20mm Thick terrazzo skirting.	LM	99		
D	32 x 3 mm Plastic dividing strips to Project Manager's design.	LM	248		
	Wall Finishes				
	Internal wall finishes				
	Plaster; 9mm first coat of cement, lime putty and sand (1:2:9); 4mm second coat of cement lime putty and sand (1:1:6); wood floated				
Е	13mm Thick to concrete/ masonry surfaces.	SM	124		
F	<u>Backing; cement and sand 1:4 with approved integral dust</u> proofing additive wood floated. 15mm Thick to receive ceramic tiles.	SM	62		
	Ceramic wall tiles to regular pattern bedded and jointed in cement mortar (1:4). Grouting joints with matching colour				
G	<u>cement</u> 300 x 600 x 6mm non-slip ceramic tiles to plastered surfaces.	SM	62		
	Prepare surfaces and apply three coats silk vinyl emulsion paint of approved colour as 'Crown Paints' or similar approved equivalent to:				
н	Plastered surfaces.	SM	124		
	External wall finishes				
	Cement and sand(1:3) render:				
J	To concrete/ masonry surfaces.	SM	15		
	CARRIED TO COLLECTION				

ITEM		UNIT	QTY	RATE	KSHS. CTS.	
A	Painting and decoration Prepare and apply three coats of exterior quality emulsion permacote paint with Teflon as "Crown Paints" or equal and approved equivalent; to rendered surfaces.	SM	15			
В	<u>Key pointing</u> Extra over walling for key pointing with neat half round recessed horizontal and flush vertical joints in cement and sand (1:4) mortar.	SM	58			
	Ceiling					
с	<u>Gypsum Ceiling</u> 9mm Thick gypsum ceiling edged with approved scrim joint filler,fixed at specified centres to and including steel hangers/25x25 timber eggcrate framework to Archiect's approval with and including approved screws. Ceiling height as per Architectural sections.	SM	59			
D	Ex. 75 x 75 mm Gypsum cornice, moulded.	LM	99			
E	Prepare surfaces, apply three coats silk vinyl emulsion paint as "Crown Paint" or other equal and approved equivalent: to Gypsum surfaces.	SM	59			
F	Ditto, 100-200mm girth.	LM	99			
	CARRIED TO COLLECTION					
	COLLECTION					
	Brought forward from Bill 1(C)/S4/11					
	Brought down from above					
	TOTAL					
 						┥
						4
	FINISHES CARRIED TO SUMMARY OF SECTION NO. 3					

ITEM		UNIT QTY	RATE	KSHS.	CTS.
	SECTION NO. 3				
	ABLUTION BLOCK				
	SECTION SUMMARY				
	<u>ELEMENT</u>				
1	SUBSTRUCTURES	:			
2	SUPERSTRUCTURES	:			
3	WALLING	:			
4	ROOFING & RAINWATER DISPOSAL	:			
5	WINDOWS	:			
6	DOORS	:			
7	FINISHES	:			
	TOTAL				
	CARRIED TO SUMMARY OF BILL 2				

OFFICE BLOCK

BILL 2; SECTION NO. 4:

ITEM		UNIT	QTY	RATE	AMOUNT
	SECTION NO. 4				
	OFFICE BLOCK				
	ELEMENT NO. 1				
	<u>SUBSTRUCTURES</u>				
	(ALL PROVISIONAL)				
A	<u>Site Clearance</u> Clear site of all vegetation including small trees, scrubs and bushes; grub up roots; load and cart away material to spoil.	SM	56		
В	<u>Excavation</u> Oversite excavation to reduce levels; average depth of 200mm.	SM	56		
С	Bulk excavation in red cotton soil: depth not exceeding 1.50m commmencing from stripped level.	СМ	-		
D	Excavate trenches for strip foundation: depth not exceeding 1.50m commencing from stripped level.	СМ	32		
E	Excavate pits for column bases: ditto.	СМ	14		
F	Rock excavation Extra over all excavation for breaking up rock irrespective of class of rock.	СМ	12		
	<u>Return, fill and ram</u> Approved fillings around columns and sub-walls: backfill, water and compact in 150 mm layers; selected excavated materials.	СМ	28		
Н	<u>Removal of surplus materials</u> Remove surplus excavated spoil from site to a place approved by the local authority.	СМ	30		
J	<u>Plunking and strutting</u> Allow for upholding and supporting sides of excavations including any necessary plunking and strutting.	ITEM			
К	<u>Disposal of Water</u> Remove stagnant water and maintain all substructural works free from water by any means necessary including pumping, baling, etc.	ITEM			
	<u>Mass concrete class 15: in</u> 50mm Thick blinding under column bases.	SM	9		
М	Ditto under strip foundation.	SM	21		
	CARRIED TO COLLECTION				

ITEM		UNIT	QTY	RATE	AMOUNT
	Vibrated reinforced concrete class 25/20 in:-				
А	Column bases.	СМ	3		
В	Columns.	СМ	1		
С	Strip foundation footing.	СМ	5		
D	150mm Thick floor slab.	SM	50		
	Bar reinforcement: High tensile reinforcement to BS. 4461 including cutting, bending, overlaps, spacer blocks and tying stirrups:				
E	Assorted.	KG	343		
	Sawn formwork: to				
F	Sides: column bases.	SM	8		
G	Sides: columns.	SM	5		
н	Sides: strip footing.	SM	14		
J	Edges: floor slab, 75 - 150mm wide	LM	30		
К	BRC Fabric mesh reinforcement Ref. A142 laid in concrete. surface bed with minimum 150mm side and end laps (measured nett - no allowances made for laps; including bends tying wire and distance blocks) - Allow for laps and connection to existing mesh reinforcement. To floor slab.	SM	50		
L	Approved load bearing square shaped natural stones from approved quarry minimum crushing strength 7.5 N/mm2, medium chisel dressed on both sides, built to courses in cement/ sand (1:3) mortar; as described in:- 200mm Thick walling.	SM	51		
	<u>Hardcore</u> 300mm Thick hardcore filling in making up levels; laid, well levelled and compacted in 150 mm thick (maximum) layers.	SM	44		
Ν	<u>Blinding</u> 50mm Thick approved quality murram blinding to surfaces of hardcore, rolled smooth.	SM	44		
	<u>Anti-termite treatment</u> Termidor 25EC Anti-termite chemical treatment, or other equal and approved anti-termite insecticide: applied by approved professional pest control specialist: applied strictly in accordance with the manufacturer's instructions: 10 year guarantee.	SM	44		
Q	Damp Proof Membrane 1000 Gauge polythene sheet damp proofing membrane laid over hardcore bed, laid in minimum 150mm side laps; (measured nett - no allowances made for laps) - Allow for laps.	SM	50		
	CARRIED TO COLLECTION				

ITEM		UNIT	QTY	RATE	AMOUNT
A	<u>Plinth Finish</u> 16mm Thick cement/sand (1:3) render to plinth; wood float finish.	SM	9		
В	Approved bituminous paint to rendered plinths.	SM	9		
с	<u>Precast Concrete Slabs</u> 600 x 600 x 80 mm Thick precast concrete paving slabs square patterns pointed in cement/sand (1:4) mortar and bedded on 50 mm sand bed on and including hardcore bed.	SM	44		
	CARRIED TO COLLECTION				
	COLLECTION				
	Brought forward from Bill 2/S4/1				
	Brought forward from Bill 2/S4/2				
	Brought down from above				
	TOTAL				
 	SUBSTRUCTURES				
1	CARRIED TO SUMMARY OF SECTION NO. 4				

ITEM		UNIT	QTY	RATE	AMOUNT
	SECTION NO. 4				
	OFFICE BLOCK				
	ELEMENT NO. 2				
	<u>SUPERSTRUCTURES</u>				
	Reinforced Concrete Superstructures				
	<u>Sawn formwork: to</u>				
	Sides and soffits: beams.	SM	33		
В	Sides: columns.	SM	9		
	Bar reinforcement: High tensile reinforcement to BS. 4461_				
	including cutting bending overlaps spacer blocks and tying				
	<u>stirrups</u> Assorted.	KG	343		
C	Assorited.	KO	545		
	Vibrated reinforced concrete class 25/20 in:-	CM I	2		
D	Ring beams.	СМ	3		
Е	Columns.	СМ	1		
	SUPERSTRUCTURES				
	CARRIED TO SUMMARY OF SECTION NO. 4				

SECTION NO. 4Image: section No. 4OFFICE BLOCKImage: section No. 3Image: section No. 3Male No. 3VALUNGNapproved load bearing square shaped natural stones from a concept swith fuir caling sutting to concept section port will anotate course for walling including terminotic sector port will anotate course for walling less than 200mm thick as described in:A200mm Thick walling. Externally.A5M200mm Thick walling. Internally.5MC150mm Thick walling Internally.D200 mw Wide.D200 mw Wide.D200 mw Wide.D100 mw Wide. <td< th=""><th>ITEM</th><th></th><th>UNIT</th><th>QTY</th><th>RATE</th><th>AMOUNT</th></td<>	ITEM		UNIT	QTY	RATE	AMOUNT
OFFICE BLOCKELEMENT NO. 3WALLINGApproved load bearing square shaped natural stones from approved quary, machine cut on both sides, built to courses in cement/ sand (1:3) mortar, complete with fair raking cutting to top of wall and labour and materials in eaves filling: including. reinforcing with 20 gauge galvanised mild steel butterfly tie. hoop iron at every alternate course for walling less than 200mm thick; as described in:- 200mm Thick walling. Internally.SM444BDitto, Internally.SMC150mm Thick walling. Internally.SM266Hessian based bituminous felt 3 ply membrane damp proof. course or other equal approved damp-proof course; laid on and including cement and sand (1:4) mortar:-LM207		SECTION NO. 4				
ELEMENT NO. 3Image: Constraint of the second se						
WALLINGApproved load bearing square shaped natural stones from approved quary, machine cut on both sides, built to courses in cement/ sand (1:3) mortar; complete with fair raking cutting to top of wall and labour and materials in eaves filling: including, reinforcing with 20 gauge galvanised mild steel butterfly tie hoop iron at every alternate course for walling less than 200mm thick; as described in:- 200mm Thick walling. Externally.SM44BDitto, Internally.SMC150mm Thick walling. Internally.SM26Hessian based bituminous felt 3 ply membrane damp proof. course or other equal approved damp-proof course; laid on and including cement and sand (1:4) mortar:-LM27		OFFICE BLOCK				
Approved load bearing square shaped natural stones from approved quary, machine cut on both sides, built to courses in. cement/ sand (1:3) mortar; complete with fair raking cutting to top of wall and labour and materials in eaves filling; including. reinforcing with 20 gauge galvanised mild steel butterfly tie hoop iron at every alternate course for walling less than 200mm thick; as described in:- 200mm Thick walling. Externally.SM44BDitto, Internally.SM-C150mm Thick walling. Internally.SM26Hessian based bituminous felt 3 ply membrane damp proof course or other equal approved damp-proof course; laid on and including cement and sand (1:4) mortar:- 200 mm Wide.LM27		ELEMENT NO. 3				
approved quarry, machine cut on both sides, built to courses in cement/ sand (1:3) mortar; complete with fair raking cutting to top of wall and labour and materials in eaves filling; including. reinforcing with 20 gauge galvanised mild steel butterfly tie hoop iron at every alternate course for walling less than 200mm thick; as described in:- 200mm Thick walling. Externally.SM44BDitto, Internally.SM-C150mm Thick walling. Internally.SM26Hessian based bituminous felt 3 ply membrane damp proof. course or other equal approved damp-proof course; laid on and including cement and sand (1:4) mortar:- 200 mm Wide.LM27		WALLING				
C150mm Thick walling. Internally.SM26Hessian based bituminous felt 3 ply membrane damp proof. course or other equal approved damp-proof course; laid on and including cement and sand (1:4) mortar:- DLM27	А	approved quarry, machine cut on both sides, built to courses in cement/ sand (1:3) mortar; complete with fair raking cutting to top of wall and labour and materials in eaves filling; including reinforcing with 20 gauge galvanised mild steel butterfly tie hoop iron at every alternate course for walling less than 200mm thick; as described in:-	SM	44		
C150mm Thick walling. Internally.SM26Hessian based bituminous felt 3 ply membrane damp proof. course or other equal approved damp-proof course; laid on and including cement and sand (1:4) mortar:- 200 mm Wide.LM27	В	Ditto, Internally.	SM	-		
Hessian based bituminous felt 3 ply membrane damp proof course or other equal approved damp-proof course; laid on and including cement and sand (1:4) mortar:- D 200 mm Wide.				26		
E 150 mm Wide. LM 11		Hessian based bituminous felt 3 ply membrane damp proof course or other equal approved damp-proof course; laid on and including cement and sand (1:4) mortar:-				
	E	150 mm Wide.	LM	11		
TOTAL		TOTAL				
WALLING		WALLING				
CARRIED TO SUMMARY OF SECTION NO. 4		CARRIED TO SUMMARY OF SECTION NO. 4				

ITEM		UNIT	QTY	RATE	AMOUNT
	SECTION NO. 4				
	<u>OFFICE BLOCK</u>				
	ELEMENT NO. 4				
	ROOFING & RAINWATER DISPOSAL				
	(ALL PROVISIONAL)				
	Roof Covering				
A	IT5 26 gauge prepainted galvanized corrugated iron sheets with overall width of 1,020mm, effective cover width of 910mm and end laps of 250mm (all measured net): fixed to mild steel zed- purlins (m.s.) with and including nails or 8mm dia. corroshield self-tapping screws; with rubber washers and capping; complete with raking cutting as necessary; all fixed in accordance with manufacturer's printed instructions.	SM	63		
В	Ridge /hip cover accessory in IT5 profile 26 gauge; fixed in accordance with manufacturer's printed instructions.	LM	11		
С	Flashing accessory ditto, to valleys.	LM	-		
	Roof Structure				
	Sawn cypress second grade; pressure impregnated; hoisted to a height of approx. 2,700 mm above ground level; all nails, hoop iron, splice plates and other jointing accessories: treated with approved preservative; in trusses to structural engineer's				
D	<u>approval:</u> 100 x 50 mm Rafters.	LM	63		
E	100 x 50 mm Tie beam or Joist.	LM	51		
F	100 x 50 mm King post.	LM	15		
G	75 x 50mm Struts/ ties.	LM	70		
	Independent members				
н	100 x 50mm Purlins.	LM	123		
J	100 x 50mm Ridge/hip board.	LM	11		
К	Ditto Common Rafters.	LM	63		
L	Ditto, Valley rafters.	LM	-		
М	100 x 50 mm Wall plate on and including cement and sand (1:4) bed; plugged and fixed to concrete ring beam with and including 24 gauge hoop iron lapped over and nailed to wall plate and 100 mm dia. x 150 mm long mild steel fish tailed bolts at 1200mm c/c.	LM	38		
	CARRIED TO COLLECTION				

ITEM		UNIT	QTY	RATE	AMOUNT
	Wrot cypress; knot primed and stopped; fixed to trusses				
А	25 x 225mm Wide fascia/barge boards.	LM	21		
	Prepare and apply one coat wood primer, one undercoat and				
	two finishing coats of "Crown' first quality gloss oil paint:				
В	Fascia/barge boards, 200 - 300 mm girth.	LM	21		
	Rainwater Goods				
	14 Gauge galvanised mild steel primed and prepainted (m.s)				
	gutters, pipes and fittings				
С	250 x 300mm High purpose made box gutters, with and				
	including colas lining, jointed with mastic and bolts and				
	fixed to fascia boards (m.s) with and including approved	LM	21		
	brackets at 900mm centres, laid to falls to fulbora outlets (m.s).				
D	Extra over for closed ends.	NO	2		
2					
Е	Extra over for 75mm fulbora outlets.	NO	2		
F	75mm Dia. Pressed steel rainwater down pipe jointed with				
	hemp gasket and cold caulking compound fixed to columns	LM	6		
	with approved holderbats.				
G	Extra over for swanneck.	NO	2		
Н	Extra over for shoe.	NO	2		
	Duanava and anniu 2 apate class ail point as "Canum Daint" ar				
	Prepare and apply 3 coats gloss oil paint as "Crown Paint" or other equal approved equivalent to metal surfaces in approved.				
	<u>colour to:</u>				
J	Metal surfaces, generally.	SM	13		
	In wrot cypress				
К	20mm Thick T&G boarding in 75mm widths to eaves on and				
	including 50 x 50mm sawn treated cypress brandering at	SM	13		
	600mm c/c and 75 x 50mm timber brackets at 1800mm centres.				
L	25 mm West surveys superiors bedded, shupped and fixed to				
L	25mm Wrot cypress quadrant, bedded, plugged and fixed to wall/fascia at junction with T&G boarding (m.s).	LM	21		
	Prepare and apply three coats premium quality clear varnish				
М	<u>from an approved manufacturer</u> Timber surfaces.	SM	13		
			24		
Ν	Ditto, 0-100mm girth.	LM	21		
	CARRIED TO COLLECTION				

N		UNIT	QTY	RATE	AMOUNT
со	LLECTION				
Bro	ught forward from Bill 2/S4/6				
Bro	ught forward from Bill 2/S4/7				
то	TAL				
	OFING & RAINWATER DISPOSAL				
	RRIED TO SUMMARY OF SECTION NO. 4	1			

ITEM		UNIT	QTY	RATE	AMOUNT
	SECTION NO. 4				
	OFFICE BLOCK				
	ELEMENT NO. 5				
	<u>WINDOWS</u>				
	Window moulds/ cill in cement sand 1:4 mix; cill fair faced, twice throated, twice weathered:				
А	100 x 50 mm Thick.	LM	12		
	Prepare surfaces, apply three coats 'Crown Solo' vinyl emulsion				
В	<u>paint or other equal approved equivalent: to</u> Concrete surfaces.	LM	12		
D	Concrete surfaces.	LIVI	12		
	Purpose made mild steel metal casement windows; comprising				
	$25 \times 25 \times 3$ mm Z-sections mullions and transoms, 50mm dia. x 3mm thick mild steel louvres welded to and including 50 x 50 x				
	2mm mild steel frames at specified centres; all neatly cut, bent				
	and welded to pattern; complete with brass fixing lugs, stay bars, fasteners and all other ironmongery, and with permanent.				
	vents with 3-ply mosquito gauze at the top; with one coat red				
	oxide primer: build into masonry including bedding frames in				
	cement and sand (1:3) mortar and pointing in mastic all round:				
С	Window overall size 1,200mm x 1,200mm high; to Project	NO	4		
	Manager's detail.				
D	Ditto size 900mm x 1,200mm high; ditto.	NO	3		
	Glazing				
F	Provide sizes as per detail x 5 mm thick clear glass unit	SM	6		
	complete with rubber gasket and rubber beadings all round.	5101	0		
G	Ditto, obscure.	SM	-		
	Three coats first quality gloss oil paint to Crown Paints or equal_				
	and approved equivalent:-				
н	To metal surfaces; both sides measured flat.	SM	26		
	TOTAL				
L					
	CARRIED TO SUMMARY OF SECTION NO. 4				
L				1	ll

ITEM		UNIT	QTY	RATE	AMOUNT
	SECTION NO. 4				
	OFFICE BLOCK				
	ELEMENT NO. 6				
	DOORS				
	Mild Steel Doors				
	Mild steel door overall size 2,000 x 2,100 mm high; with 2no. equal openable leaves: each leaf comprising 50mm dia. x 3mm thick mild steel louvres welded to and including 50 x 50 x 2mm mild steel frames at specified centres; all neatly cut, bent and welded to pattern; with one coat red oxide primer and including fixing to and making good masonry/ concrete surfaces; to				
A	<u>Project Manager's detail</u> Door overall size 900 x 2,400 mm high ; to Project Manager's detail. Externally.	NO	4		
В	<u>In mild steel</u> 50 x 50 x 2mm RHS frame bedded in masonry/ concrete surfaces.	LM	23		
	Three coats first quality gloss oil paint to Crown Paints or equal				
С	<u>and approved:-</u> To doors; both sides measured flat.	SM	18		
D	Ditto, 100 - 200mm girth.	LM	23		
Е	Supply and fix: 'UNION' or other equal approved ironmongery: matching screws: locks to include a set of 3 keys: available from their authorised local dealers; to Project Manager's approval; welded to frame. 100mm Soldered mild steel washered hinges.	PRS	6.0		
			0.0		
F	Union master keyed cylinder lock.	NO	4		
G	Stainless steel lever handles.	NO	8		
	Timber doors				
н	45mm Thick solid core ordinary flush door overall size 900 x 2,400mm high: to Project Manager's detail.	NO	-		
J	Ditto, overall size 1,200 x 2,400mm high: to Project Manager's detail.	NO	-		
К	<u>In wrot cypress, prime grade</u> Ex. 120 x 25mm moulded frames.	LM	-		
L	Ex. 75 x 25mm moulded architrave.	LM	-		
М	Ex. 100 x 25mm transomes.	LM	-		
Ν	Ex. 25 x 25mm beading to glazing (m.s).	LM	-		
	CARRIED TO COLLECTION				

ITEM		UNIT	QTY	RATE	AMOUNT
	Prepare and apply one coat of aluminium wood primer before				
	fixing: to back of wood				
А	Over 100 but not exceeding 200 mm girth.	LM	-		
В	Not exceeding 100 mm girth.	LM	-		
	Prepare surfaces: apply three coats first quality gloss oil paint or				
	other equal approved to:				
С	General timber surfaces.	SM	-		
D	Ditto: 100mm - 200 mm girth.	LM	-		
Е	Not exceeding 100 mm girth.	LM	-		
	Not exceeding 100 min girth.	LIVI			
	Glazing				
F	Provide sizes as per detail x 5 mm thick clear glass unit to	SM	_		
	timber glazing beads (m.s).	5101			
	Supply and fix: 'UNION' or other equal approved ironmongery:				
	matching screws: locks to include a set of 3 keys: available from their authorised local dealers; to Project Manager's approval;				
	welded to frame.				
G	100mm Brass butt hinges.	PRS	-		
Н	Indicator lock "Vacant/Engaged".	NO	-		
	Door handles.	NO			
J	Door handles.	NO	-		
К	Rubber door stop (floor/ wall mounted).	NO	-		
	CARRIED TO COLLECTION				
	COLLECTION				
	Brought forward from Bill 1(C)/S4/9				
	Brought forward from Bill T(C)/34/9				
	Brought down from above				
	DOORS CARRIED TO SUMMARY OF SECTION NO. 4				
	CAMLED TO SUMMARY OF SECTION NO. 4				
L	1		1	1	1

ITEM		UNIT	QTY	RATE	AMOUNT
	SECTION NO. 4				
	OFFICE BLOCK				
	OFFICE BLOCK				
	ELEMENT NO. 7				
	FINISHES				
	Floor Finishes				
A	Screed: cement and sand (1:4) on concrete: wood floated. 32mm Thick screed with approved integral dust proofing additive; laid to falls and cross falls, wood float finished; to receive terrazzo finish (m.s).	SM	50		
	Terrazzo Paving				
В	15mm Thick insitu terrazzo paving which chippings of colours approved by the Project Manager and to Project Manager's design and patterns on screeded bed (m.s.)	SM	50		
с	100 x 20mm Thick terrazzo skirting.	LM	49		
D	 32 x 3 mm Plastic dividing strips to Project Manager's design.	LM	146		
	Wall Finishes				
	Internal wall finishes				
	Plaster; 9mm first coat of cement, lime putty and sand (1:2:9); 4mm second coat of cement lime putty and sand (1:1:6); wood				
E	floated 13mm Thick to concrete/ masonry surfaces.	SM	96		
	Backing; cement and sand 1:4 with approved integral dust proofing additive wood floated.				
F	15mm Thick to receive ceramic tiles.	SM	-		
	Ceramic wall tiles to regular pattern bedded and jointed in cement mortar (1:4). Grouting joints with matching colour cement				
G	300 x 600 x 6mm non-slip ceramic tiles to plastered surfaces.	SM	-		
	Prepare surfaces and apply three coats silk vinyl emulsion paint of approved colour as 'Crown Paints' or similar approved equivalent to:				
н	Plastered surfaces.	SM	96		
	External wall finishes				
	Cement and sand(1:3) render:				
J	To concrete/ masonry surfaces.	SM	14		
	CARRIED TO COLLECTION				

ITEM		UNIT	QTY	RATE	AMOUNT
A	Painting and decoration Prepare and apply three coats of exterior quality emulsion permacote paint with Teflon as "Crown Paints" or equal and approved equivalent; to rendered surfaces.	SM	14		
В	Key pointing Extra over walling for key pointing with neat half round recessed horizontal and flush vertical joints in cement and sand (1:4) mortar.	SM	44		
	Ceiling				
с	<u>Gypsum Ceiling</u> 9mm Thick gypsum ceiling edged with approved scrim joint filler,fixed at specified centres to and including steel hangers/25x25 timber eggcrate framework to Archiect's approval with and including approved screws. Ceiling height as per Architectural sections.	SM	50		
D	Ex. 75 x 75 mm Gypsum cornice, moulded.	LM	49		
E	Prepare surfaces, apply three coats silk vinyl emulsion paint as "Crown Paint" or other equal and approved equivalent: to Gypsum surfaces.	SM	50		
F	Ditto, 100-200mm girth.	LM	49		
	CARRIED TO COLLECTION				
	COLLECTION				
	Brought forward from Bill 1(C)/S4/11				
	Brought down from above				
	TOTAL			<u> </u>	
	FINISHES				
	CARRIED TO SUMMARY OF SECTION NO. 4				

ITEM		UNIT QTY	RATE	AMOUNT
	SECTION NO. 4			
	<u>OFFICE BLOCK</u>			
	SECTION SUMMARY			
	<u>ELEMENT</u>			
1	SUBSTRUCTURES	:		
2	SUPERSTRUCTURES	:		
3	WALLING	:		
J	WALLING			
4	ROOFING & RAINWATER DISPOSAL	:		
5	WINDOWS	:		
6	DOORS	:		
7	FINISHES	:		
	TOTAL			
	OFFICE BLOCK			
	CARRIED TO SUMMARY OF BILL 2			

WASTE CUBICLE

BILL 2; SECTION NO. 5:

SECTION NO. 5Image: section of the sectio	ITEM		UNIT	QTY	RATE	KSHS. CTS.
LEMENT NO. 1SubstructuresALL PROVISIONAL)		SECTION NO. 5				
SUBSTRUCTURES (AL PROVISIONAL)SUBSTRUCTURES (AL PROVISIONAL)Substructures (Provisional)Substructures (Provi		WASTE CUBICLE				
IALL PROVISIONAL)Image: set of all vegetation including small trees, scrubs and busies; grub up roots; load and cart away material to spoil.SM45BExcavation Oversite excavation to reduce levels; average depth of 200mm. commencing from stripped level.SM45CBuk excavation in red cotton soil: depth not exceeding 1.50m commencing from stripped level.CM18DExcavate trenches for strip foundation: depth not exceeding 1.50m commencing from stripped level.CM18EExcavate pits for column bases: ditto.CM14FExcavation Extra over all excavation for breaking up rock irrespective of class of rock.CM21HRemoval of surplus materials not compact in 150 mm layers; selected excavated materials.CM21JAllow for upholding and supporting sides of excavations including any necessary plunking and strutting.ITEMITEMLSong roft water and maintain all substructural works free from water by any means necessary including pumping. bating, etc.SM9		ELEMENT NO. 1				
ASite Clearance Clear site of all vegetation including small trees, scrubs and bushes; grub up roots; load and cart away material to spoil.SM45BExcavation Oversite excavation to reduce levels; average depth of 200mm. commencing from stripped level.SM45CBulk excavation in red cotton soil: depth not exceeding 1.50m to commencing from stripped level.CM.DExcavate trenches for strip foundation: depth not exceeding 1.50m commencing from stripped level.CM18EExcavate pits for column bases: ditto.CM14FExtra over all excavation for breaking up rock irrespective of class of rock.CM21GApproved fillings around columns and sub-walls: backfill, water and compact in 150 mm layers; selected excavated materials.CM21HRemoval of surplus materials by the local authority.ITEMITEMJAllow for upholding and supporting sides of excavations including any necessary plunking and strutting.ITEMKRemove surplus excavated spoil from site to a place approved by the local authority.ITEMJAllow for upholding and supporting sides of excavations including any necessary plunking and strutting.ITEMLSom Thick blinding under column bases.SM9		<u>SUBSTRUCTURES</u>				
A Clear site of all vegetation including small trees, scrubs and bushes; grub up roots; load and cart away material to spoil. SM 45 B Oversite excavation to reduce levels; average depth of 200mm. SM 45 C Bulk excavation to reduce levels; average depth of 200mm. SM 45 D Excavation in red cotton soil: depth not exceeding 1.50m cmmencing from stripped level. CM 18 E Excavate trenches for strip foundation: depth not exceeding 1.50m commencing from stripped level. CM 14 F Excavate pits for column bases: ditto. CM 14 F Rock excavation for breaking up rock irrespective of class of rock. CM 8 G Approved fillings around columns and sub-walls: backfill, water and compact in 150 mm layers; selected excavated materials. CM 21 H Removal of surplus materials point from site to a place approved by the local authority. ITEM 21 J Allow for upholding and strutting. ITEM ITEM 21 J Remove starplus materials and maintain all substructural works free from water by any means necessary including pumping, baing, etc. SM 9 L S0mm Thick blinding under column bases. SM 9		(ALL PROVISIONAL)				
BOversite excavation to reduce levels; average depth of 200mm.SM445CBulk excavation in red cotton soil: depth not exceeding 1.50m commencing from stripped level.CM.DExcavate trenches for strip foundation: depth not exceeding 1.50m commencing from stripped level.CM118EExcavate trenches for strip foundation: depth not exceeding 1.50m commencing from stripped level.CM118EExcavate pits for column bases: ditto.CM114FExtra over all excavation for breaking up rock irrespective of class of rock.CM8GApproved fillings around columns and sub-walls: backfill, water and compact in 150 mm layers; selected excavated materials.CM21HRemoval of surplus materials network upholding and supporting sides of excavations including any necessary plunking and strutting.ITEMITEMJAllow for upholding and supporting sides of excavations including any meessary including pumping, baling, etc.ITEMITEMLSomm Thick blinding under column bases.SM99	A	Clear site of all vegetation including small trees, scrubs and	SM	45		
commencing from stripped level.CMImage: CMDExcavate trenches for strip foundation: depth not exceeding 1.50m commencing from stripped level.CM18EExcavate pits for column bases: ditto.CM14FExtra over all excavation for class of rock.CM14GReturn, fill and ram Approved fillings around columns and sub-walls: backfill, water and compact in 150 mm layers; selected excavated materials.CM21HRemoval of surplus materials by the local authority.CM21JAllow for upholding and supporting sides of excavations including any necessary plunking and strutting.ITEMLSomm Thick blinding under column bases.SM9	В		SM	45		
1.50m commencing from stripped level.CM18EExcavate pits for column bases: ditto.CM14FExtra over all excavation for breaking up rock irrespective of class of rock.CM8GReturn, fill and ram Approved fillings around columns and sub-walls: backfill, water and compact in 150 mm layers; selected excavated materials.CM21HRemoval of surplus materials by the local authority.CM21JAllow for upholding and supporting sides of excavations including any necessary plunking and strutting.ITEMKDisposal of Water Remove stagnant water and maintain all substructural works free from water by any means necessary including pumping, baling, etc.ITEMLSomm Thick blinding under column bases.SM9	С		СМ	-		
Reck excavationCMFExtra over all excavation for breaking up rock irrespective of class of rock.CM8GReturn, fill and ram Approved fillings around columns and sub-walls: backfill, water and compact in 150 mm layers; selected excavated materials.CM21HRemoval of surplus materials Remove surplus excavated spoil from site to a place approved by the local authority.CM21JPlunking and strutting Allow for upholding and supporting sides of excavations including any necessary plunking and strutting.ITEMKDisposal of Water Remove stagnant water and maintain all substructural works free from water by any means necessary including pumping, baling, etc.ITEMLMass concrete class 15: in S0mm Thick blinding under column bases.SM9	D		СМ	18		
FExtra over all excavation for breaking up rock irrespective of class of rock.CM8GReturn, fill and ram Approved fillings around columns and sub-walls: backfill, water and compact in 150 mm layers; selected excavated materials.CM21HRemoval of surplus materials Remove surplus excavated spoil from site to a place approved by the local authority.CM21JPlunking and strutting Allow for upholding and supporting sides of excavations including any necessary plunking and strutting.ITEMKDisposal of Water Remove stagnant water and maintain all substructural works free from water by any means necessary including pumping, baling, etc.ITEMLMass concrete class 15: in S0mm Thick blinding under column bases.SM9	E	Excavate pits for column bases: ditto.	СМ	14		
GApproved fillings around columns and sub-walls: backfill, water and compact in 150 mm layers; selected excavated materials.CM21HRemoval of surplus materials Remove surplus excavated spoil from site to a place approved by the local authority.CM21JPlunking and strutting Allow for upholding and supporting sides of excavations including any necessary plunking and strutting.ITEMKDisposal of Water Remove stagnant water and maintain all substructural works free from water by any means necessary including pumping, baling, etc.ITEMLMass concrete class 15: in SOmm Thick blinding under column bases.SM9	F	Extra over all excavation for breaking up rock irrespective of	СМ	8		
HRemove surplus excavated spoil from site to a place approved by the local authority.CM21JPlunking and strutting Allow for upholding and supporting sides of excavations including any necessary plunking and strutting.ITEMKDisposal of Water Remove stagnant water and maintain all substructural works free from water by any means necessary including pumping, baling, etc.ITEMLMass concrete class 15: in 50mm Thick blinding under column bases.SM9		Approved fillings around columns and sub-walls: backfill, water	СМ	21		
JAllow for upholding and supporting sides of excavations including any necessary plunking and strutting.ITEMKDisposal of Water Remove stagnant water and maintain all substructural works free from water by any means necessary including pumping, baling, etc.ITEMLMass concrete class 15: in 50mm Thick blinding under column bases.SM9	н	Remove surplus excavated spoil from site to a place approved	СМ	21		
K Remove stagnant water and maintain all substructural works free from water by any means necessary including pumping, baling, etc. ITEM L Mass concrete class 15: in 50mm Thick blinding under column bases. SM 9	J	Allow for upholding and supporting sides of excavations	ITEM			
L 50mm Thick blinding under column bases. SM 9	К	Remove stagnant water and maintain all substructural works free from water by any means necessary including pumping,	ITEM			
M Ditto under strip foundation. SM 12			SM	9		
	М	Ditto under strip foundation.	SM	12		
CARRIED TO COLLECTION		CARRIED TO COLLECTION				

ITEM		UNIT	QTY	RATE	KSHS. CTS.
А	<u>Vibrated reinforced concrete class 25/20 in:-</u> Column bases.	СМ	3		
В	Columns.	СМ	1		
С	Strip foundation footing.	СМ	3		
D	150mm Thick floor slab.	SM	45		
	Bar reinforcement: High tensile reinforcement to BS. 4461 including cutting, bending, overlaps, spacer blocks and tying stirrups:				
Е	Assorted.	KG	272		
F	<u>Sawn formwork: to</u> Sides: column bases.	SM	8		
G	Sides: columns.	SM	5		
н	Sides: strip footing.	SM	8		
J	Edges: floor slab, 75 - 150mm wide	LM	20		
К	BRC Fabric mesh reinforcement Ref. A142 laid in concrete. surface bed with minimum 150mm side and end laps (measured nett - no allowances made for laps; including bends tying wire and distance blocks) - Allow for laps and connection to existing mesh reinforcement. To floor slab.	SM	45		
L	Approved load bearing square shaped natural stones from approved quarry minimum crushing strength 7.5 N/mm2, medium chisel dressed on both sides, built to courses in cement/ sand (1:3) mortar; as described in:- 200mm Thick walling.	SM	29		
М	<u>Hardcore</u> 300mm Thick hardcore filling in making up levels; laid, well levelled and compacted in 150 mm thick (maximum) layers.	SM	41		
N	<u>Blinding</u> 50mm Thick approved quality murram blinding to surfaces of hardcore, rolled smooth.	SM	41		
Ρ	Anti-termite treatment Termidor 25EC Anti-termite chemical treatment, or other equal and approved anti-termite insecticide: applied by approved professional pest control specialist: applied strictly in accordance with the manufacturer's instructions: 10 year guarantee.	SM	41		
Q	Damp Proof Membrane 1000 Gauge polythene sheet damp proofing membrane laid over hardcore bed, laid in minimum 150mm side laps; (measured nett - no allowances made for laps) - Allow for laps.	SM	45		
	CARRIED TO COLLECTION				

		UNIT	QTY	RATE	KSHS. CTS.
А	<u>Plinth Finish</u> 16mm Thick cement/sand (1:3) render to plinth; wood float finish.	SM	6		
В	Approved bituminous paint to rendered plinths.	SM	6		
С	<u>Precast Concrete Slabs</u> 600 x 600 x 80 mm Thick precast concrete paving slabs square patterns pointed in cement/sand (1:4) mortar and bedded on 50 mm sand bed on and including hardcore bed.	SM	20		
	CARRIED TO COLLECTION				
	COLLECTION				
	Brought forward from Bill 2/S5/1				
	Brought forward from Bill 2/S5/2				
	Brought down from above				
	TOTAL				
	SUBSTRUCTURES				
	CARRIED TO SUMMARY OF SECTION NO. 5				

Reinforced ofSawn formwerASides and sorBSides: columnBar reinforceincluding_custirrupsCAssorted.Vibrated reinDRing beams.EColumns.Structural SiAll steel wornprimer beforPrices shall inposition andplates, bracksundries is agthey are attaManager's diThe following1,500mm Higsteel gusset pand 4 No. 25(m.s): stanchiD100 x 100 x 44E60 x 60 x 4mFEittingsF250 x 250 x 6(2 No. to anddrilling of 4 NG25mm Diame		UNIT	QTY	RATE	KSHS. CTS.
ELEMENT NSUPERSTRUReinforced fReinforced fSides and sorBSides: columnBar reinforceincluding_custirrupsCAssorted.Vibrated reinDRing beams.EColumns.BStructural SiAll steel wornprimer beforPrices shall inposition andplates, bracksundries is authey are attaManager's diThe following1,500mm Higsteel gusset iand 4 No. 25(m.s); stanchiD100 x 100 x 40E60 x 60 x 4mF250 x 250 x 60(2 No. to anddrilling of 4 hG25mm Diame	<u>DN NO. 5</u>				
ELEMENT NSUPERSTRUReinforced fReinforced fSides and sorBSides: columnBar reinforceincluding_custirrupsCAssorted.Vibrated reinDRing beams.EColumns.BStructural SiAll steel wornprimer beforPrices shall inposition andplates, bracksundries is authey are attaManager's diThe following1,500mm Higsteel gusset jand 4 No. 25(m.s): stanchiD100 x 100 x 40E60 x 60 x 4mF250 x 250 x 60(2 No. to anddrilling of 4 No.G25mm Diame					
SUPERSTRUReinforced ofReinforced ofSides and soreBSides: columnBar reinforceincluding_custirrupsCAssorted.Vibrated reinDRing beams.EColumns.Structural SiAll steel wornprimer beforPrices shall inposition andplates, bracksundries is agthey are attaManager's diThe following1,500mm Higsteel gusset painand 4 No. 25(m.s.): stanchiD100 x 100 x 40E60 x 60 x 4mF250 x 250 x 60(2 No. to anddrilling of 4 No.G25mm Diame					
Reinforced ofASawn formwerSides and sorBSides: columnBar reinforceincluding_custirrupsCAssorted.Vibrated reinDRing beams.EColumns.EColumns.Structural SiA// steel wornprimer beforPrices shall inposition andplates, bracksundries is agthey are attaManager's diThe following1,500mm Higsteel gusset jand 4 No. 25(m.s): stanchiD100 x 100 x 4E60 x 60 x 4mFFittingsFSto x 250 x 6(2 No. to anddrilling of 4 NG25mm Diame	<u>NT NO. 2</u>				
 A Sawn formwa Sides and so Sides and so Sides: column Bar reinforce including cu stirrups C Assorted. Vibrated rein Ring beams. E Columns. E Columns. Structural Si All steel worm primer befor Prices shall in position and plates, brack sundries is au they are atta Manager's di Its (manager's di Its (<u>STRUCTURES</u>				
ASides and solBSides: columnBar reinforce including_cu stirrupsCAssorted.Vibrated reinDRing beams.EColumns.EColumns.BStructural Si All steel worn primer befor Prices shall in position and plates, brack sundries is ag they are atta Manager's diDIne following steel gusset p and 4 No. 25 (m.s): stanchiD100 x 100 x 4 E 60 x 60 x 4mF250 x 250 x 6 (2 No. to and drilling of 4 No.	rced Concrete Superstructures				
 B Sides: column Bar reinforce including curstirrups C Assorted. Vibrated rein D Ring beams. E Columns. E Columns. Structural Sting beams. E Columns. Structural Sting beams. E Columns. Structural Sting beams. E Columns. The following 1,500 mm Hig steel gusset pand 4 No. 25 (m.s); stanchi D 100 x 100 x 44 E 60 x 60 x 4m F 1250 x 250 x 60 (2 No. to and drilling of 4 No. 25 (m.s); stanchi 	ormwork: to				
Bar reinforce including_cu stirrups C Assorted. Vibrated rein D Ring beams. E Columns. Structural Si All steel worn primer befor Prices shall in position and plates, brack sundries is ag they are atta Manager's di The following 1,500mm Hig steel gusset parts and 4 No. 25 (m.s); stanchi D 100 x 100 x 4 E 60 x 60 x 4m F 250 x 250 x 6 (2 No. to and drilling of 4 N G 25mm Diame	nd soffits: beams.	SM	16		
including cu stirrupsCAssorted.Vibrated rein Ring beams.DRing beams.EColumns.Structural St All steel word primer befor Prices shall in position and plates, brack sundries is au they are atta Manager's diDInfe following steel gusset p and 4 No. 25 (m.s): stanchiD100 x 100 x 4E60 x 60 x 4mF250 x 250 x 6 (2 No. to and drilling of 4 No.	olumns.	SM	5		
C Assorted. Vibrated rein D Ring beams. E Columns. E Columns. Structural St All steel word primer befor Prices shall in position and plates, brack sundries is au they are atta Manager's di The following 1,500mm Hig steel gusset p and 4 No. 25 (m.s): stanchi D 100 x 100 x 4 E 60 x 60 x 4m Fittings F 250 x 250 x 60 (2 No. to and drilling of 4 N	forcement: High tensile reinforcement to BS. 4461				
CAssorted.Vibrated reinDRing beams.EColumns.Structural SiAll steel wornprimer beforPrices shall inposition andplates, bracksundries is agthey are attaManager's diThe following1,500mm Higsteel gusset 1and 4 No. 25(m.s): stanchiD100 x 100 x 4E60 x 60 x 4mFittingsF250 x 250 x 6(2 No. to anddrilling of 4 NG25mm Diame	ng cutting bending overlaps spacer blocks and tying				
DRing beams.EColumns.EColumns.Structural Si All steel worn primer beforn Prices shall in position and plates, brack sundries is au they are atta Manager's daThe following steel gusset p and 4 No. 25 (m.s); stanchiD100 x 100 x 40E60 x 60 x 4mF250 x 250 x 6 (2 No. to and drilling of 4 NG25mm Diame		KG	176		
EColumns.Structural St All steel word primer befor Prices shall in position and plates, brack sundries is au they are atta Manager's diThe following steel gusset p and 4 No. 25 (m.s): stanchiD100 x 100 x 4E60 x 60 x 4mF250 x 250 x 6 (2 No. to and drilling of 4 NG25mm Diame	d reinforced concrete class 25/20 in:-				
Structural SiAll steel wordprimer beforprices shall inposition andplates, bracksundries is authey are attaManager's diThe following1,500mm Higsteel gusset pand 4 No. 25(m.s); stanchiD100 x 100 x 44E60 x 60 x 4mFittingsF250 x 250 x 6(2 No. to anddrilling of 4 NG25mm Diame	eams.	СМ	2		
All steel word primer beford Prices shall if position and plates, brack sundries is au they are attan Manager's data The following 1,500mm Hig steel gusset p and 4 No. 25 (m.s); stanchiD100 x 100 x 40 ED100 x 100 x 40 EF250 x 250 x 60 (2 No. to and drilling of 4 N G	ns.	СМ	1		
All steel word primer beford Prices shall if position and plates, brack sundries is au they are attand Manager's data The following 1,500mm Hig steel gusset p and 4 No. 25 (m.s); stanchiD100 x 100 x 40 ED100 x 100 x 40 EF250 x 250 x 60 (2 No. to and drilling of 4 No. 250 (m.s); stanchi					
primer beforPrices shall inposition andplates, bracksundries is authey are attaManager's diThe following1,500mm Higsteel gusset pand 4 No. 25(m.s); stanchiD100 x 100 x 4E60 x 60 x 4mFittingsF250 x 250 x 6(2 No. to anddrilling of 4 hG25mm Diame	ural Steel Superstructures I work shall be primed with two coats zinc chromate				
position and plates, brack sundries is a they are atta 	before fixing and touched up with one coat after fixing.				
plates, bracksundries is agthey are attaManager's diThe following1,500mm Higsteel gusset pand 4 No. 25(m.s); stanchiD100 x 100 x 4E60 x 60 x 4mFittingsF250 x 250 x 6(2 No. to anddrilling of 4 NG25mm Diame	shall include cost of steel members, assembling, fixing in				
sundries is ag they are atta Manager's di The following 1,500mm Hig steel gusset p and 4 No. 25 (m.s); stanchi D 100 x 100 x 4 E 60 x 60 x 4m Fittings F 250 x 250 x 6 (2 No. to and drilling of 4 N	n and of all associated gusset plates, cleats, caps, splice				
they are atta Manager's di The following <u>1,500mm Hig</u> steel gusset p and 4 No. 25 (m.s): stanchi D 100 x 100 x 4 E 60 x 60 x 4m <u>Fittings</u> F 250 x 250 x 6 (2 No. to and drilling of 4 N G 25mm Diame	brackets, stiffeners and any other sundries; weight of the as is aggregated with the weight of the member to which				
Manager's diThe following1,500mm Higsteel gusset iand 4 No. 25(m.s): stanchiD100 x 100 x 4E60 x 60 x 4mFittingsF250 x 250 x 6(2 No. to anddrilling of 4 NG25mm Diame	e attached; All to be in accordance to the Project				
1,500mm Hig steel gusset ; and 4 No. 25 (m.s); stanchi D 100 x 100 x 4 E 60 x 60 x 4m <u>Fittings</u> F 250 x 250 x 6 (2 No. to and drilling of 4 N G 25mm Diame	er's details and approval				
steel gusset iand 4 No. 25(m.s); stanchiD100 x 100 x 4E60 x 60 x 4mF250 x 250 x 6(2 No. to and drilling of 4 NG25mm Diame	lowing in Grade 43A structural steel:-				
and 4 No. 25 (m.s); stanchi D 100 x 100 x 4 E 60 x 60 x 4m F 250 x 250 x 6 (2 No. to and drilling of 4 No. 4) G 25mm Diame	m High steel stanchions, with 250 x 250 x 6mm thick				
(m.s); stanchi D 100 x 100 x 4 E 60 x 60 x 4m Fittings 250 x 250 x 6 (2 No. to and drilling of 4 N) G	usset plates (m.s) welded to top and bottom of stanchion,	-			
 D 100 x 100 x 4 E 60 x 60 x 4m <u>Fittings</u> F 250 x 250 x 6 (2 No. to and drilling of 4 N G 25mm Diame 	No. 25mm diameter x 250mm long steel anchor bolts tanchion bottom bolted to stub column, to:-				
E 60 x 60 x 4m <u>Fittings</u> F 250 x 250 x 6 (2 No. to and drilling of 4 N G 25mm Diame					
Fittings F 250 x 250 x 6 (2 No. to and drilling of 4 N G 25mm Diame	00 x 4mm Thick SHS columns.	KG	81		
F 250 x 250 x 6 (2 No. to and drilling of 4 N G 25mm Diame	x 4mm thick RHS tie beams.	KG	159		
(2 No. to and drilling of 4 N G 25mm Diame					
drilling of 4 f G 25mm Diame	50 x 6mm thick MS gusset plate welded to SHS columns,	NO	10		
	to anchor trusses, 2 No. to anchor foundation); including of 4 No. holes for bolts.	NO	16		
	Diameter 250mm long bolts with head, nut and washer.	NO	32		
Painting	đ				
H Prepare and	e and apply 3 coats of gloss oil paint to metal, 300 - n (max.) girth.	LM	26		
TOTAL					
SUPERSTRU	STRUCTURES				

SECTION NO. 5 WASTE CUBICLE ELEMENT NO. 3 WALLING A pproved load bearing square shaped natural stones from approved dumy, machine cut an bath sides, built to course in the second dumy, machine cut an bath sides, built to course in the pop ion at entry alternate course for walling less than 200mm indice: a described in: A 200mm Thick walling: Externally. SM 200mm Wide. UM 200mW W	ITEM		UNIT	QTY	RATE	KSHS. CTS.
ELEMENT NO. 3 WALLING Approved load bearing square shaped natural stones from approved duary. machine cut on both sides, built to courses in the port soul and labour and materials in awas filling, including, memory alternate course for walling less than 200mm. Thick are described in: SM 27 A 200mm Thick walling. Externally. SM 27 Hessian based bituminous felt 3 ply membrane damp proof. course and the thing is greater shaped natural stones from including greater and and (1:4) mortar: LM 20 B 200 mm Wide. LM 20 C Recently cash and thin tommsteel bars: 300 x 100 mm Thick course jalout on the think and thin tomm steel bars: 300 x 100 mm Thick course jalout on the throaded bedded in cement stand (1:3) mortar. To Planters and Kitchen Yard dwarf wall. LM 20 C Total Total Varian dialog (1:3) mortar. To Planters and Kitchen Yard dwarf wall. LM 20		SECTION NO. 5				
ELEMENT NO. 3 MALLING Approved load bearing square shaped natural stones from: spored quary, machine cut on both sides built to course in tenforcing with 20 gauge galaxies dmil steeles thing including, reinforcing with 20 gauge galaxies dmil steeles the butterfly tie hoop iron at every alternate course for xalling less than 200mm. Thick adscribed in: SM 27 A 200mm Thick walling. Externally. SM 27 Hessian based bituminous felt 3 ply membrane damp proof. course or other equal approved damp-proof course. laid on and including centent and sand (1/3).mortac: LM 20 B 200 mm Wide. LM 20 C Precast/ Cast insitu concrete class 20. including moulds and. formwork and reinforced with 10mm steel bars: a00 x 100 mm Thick coups is play cut and twice throated: bedded in cenent/ sand (1:3) mortar. To Planters and Kitchen Yard dwarf wall. LM 20 C TotaL TotaL LM 20						
WALLING Approved load bearing square shaped natural stones from approved quary, machine cut on both sides, built to courses in, response will and labour and materials in easiers filing including, reinforcing with 20 gauge galvanised mild steel butterfly tie hoop iron at every alternate course for walling less than 200mm, thick, as described in: SM 27 A 200mm Thick walling. Externally. SM 27 Hessian based bituminous felt 3 ply membrane damp proof. course in including cement and sand (14) membrane damp proof. including cement and sand (14) membrane damp proof. S00 mm Wide. UM 20 B 200 mm Wide. UM 20 C The easian based bituminous felt 3 ply membrane damp proof. course in all control for output proof course. Jaid on and. The materia and (14) metrac. UM 20 B 200 mm Wide. UM 20 C Bain and color and thill nom rate. UM 20 A 200 mm Wide. UM 20 Varied dwarf wall. DM 20 C Bain and thill contract. UM 20 A SM × 100 mm Thick coping: splay cut and twice throated: bedded in cement of sand (13) motrat. To Planters and Kitchen Varied dwarf wall. UM 20 Varied dwarf wall. Hessian based bitumebrane damp proof.coping play cut and twice throateding planter damp plan						
Approved load bearing square shaped natural stones from approved quary, machine cut on both sides, built to courses in. rement/ sand (13) motar, complete with fair raking cutting to top of wall and labour and materials in exercisifing, including. http://s.ad.decribed.in: SM 27 A 200mm Thick walling. Externally. SM 27 Hessian based bituminous fielt 3 ply membrane damp proof. course or other equal approved damp-proof course: laid on and including cement and sand (1/4) montar: LM 20 B 200 mm Wide. LM 20 C 300 x 100 mm Thick coping: splay cut and twice throated: bedded in cement/ sand (1:3) mortar. To Planters and Kitchen LM 20 Varid dwarf wall. SM 20 SM 20		ELEMENT NO. 3				
approved quarry, machine cut on both sides, built to courses in. sement/sand (1:3) motar. complete with fair raking cutting to hoto prior and every alternate course for walling less than 200mm thick; as described in: 200mm Thick walling. Externally. SM 200mm Thick copies for walling less than 200mm including cement and sand (1:4) mortar: B 200 mm Wide. LM 200 mm Wide. Precast/Cast insitu concrete class 20, including moulds and formoritar. To Planters and Kitchen SM 20 Yard dwarf wall. C Vard dwarf wall. Vard dwarf wall.		WALLING				
B including cement and sand (1:4) mortar: B 200 mm Wide. Precast/ Cast insitu concrete class 20, including moulds and formwork and reinforced with 10mm steel bars: C 300 x 100 mm Thick coping: splay cut and twice throated: bedded in cement/ sand (1:3) mortar. To Planters and Kitchen Yard dwarf wall. LM Vard dwarf wall. LM TotAL TotAL		approved quarry, machine cut on both sides, built to courses in cement/ sand (1:3) mortar; complete with fair raking cutting to top of wall and labour and materials in eaves filling; including reinforcing with 20 gauge galvanised mild steel butterfly tie hoop iron at every alternate course for walling less than 200mm thick; as described in:- 200mm Thick walling. Externally. Hessian based bituminous felt 3 ply membrane damp proof	SM	27		
C 300 × 100 mm Thick coping: splay cut and twice throated; bedded in cement/ sand (1:3) mortar. To Planters and Kitchen Yard dwarf wall.		including cement and sand (1:4) mortar:-				
C 300 x 100 mm Thick coping: splay cut and twice throated; bedded in cement/ sand (1:3) mortar. To Planters and Kitchen Yard dwarf wall. ToTAL	В	200 mm Wide.	LM	20		
	с	formwork and reinforced with 10mm steel bars: 300 x 100 mm Thick coping: splay cut and twice throated; bedded in cement/ sand (1:3) mortar. To Planters and Kitchen	LM	20		
		TOTAL				
CARRIED TO SUMMARY OF SECTION NO. 5						

ITEM		UNIT	QTY	RATE	KSHS. CTS.
	SECTION NO. 5				
	<u>WASTE CUBICLE</u>				
	ELEMENT NO. 4				
	ROOFING & RAINWATER DISPOSAL				
	(ALL PROVISIONAL)				
	Roof Covering				
А	IT5 26 gauge prepainted galvanized corrugated iron sheets with overall width of 1,020mm, effective cover width of 910mm and end laps of 250mm (all measured net): fixed to mild steel zed- purlins (m.s.) with and including nails or 8mm dia. corroshield self-tapping screws; with rubber washers and capping; complete with raking cutting as necessary; all fixed in accordance with manufacturer's printed instructions.	SM	56		
В	Ridge /hip cover accessory in IT5 profile 26 gauge; fixed in accordance with manufacturer's printed instructions.	LM	7		
	Roof Structure				
	All steel work shall be primed with two coats zinc chromate				
	primer before fixing and touched up with one coat after fixing.				
	Prices shall include cost of steel members, assembling, fixing in				
	position and of all associated gusset plates, cleats, caps, splice plates, brackets, stiffeners and any other sundries; weight of the				
	sundries is aggregated with the weight of the member to which				
	they are attached; All to be in accordance to the Project				
	Manager's details and approval				
	The following in Grade 43A structural steel, hoisted and fixed				
	approximately 4,000mm high, including truss to beam/ column				
	connection:				
	Independent members				
С	76.1mm Dia. x 3.25mm thick CHS upper chord, curved to profile	KG	67		
	(m.s).	KG	07		
D	Ditto, to lower chord.	KG	67		
E	48.3mm Dia. x 2.9mm thick CHS infils, curved to profile.	KG	48		
F	50 x 50 x 4mm Thick angle line bracing.	KG	60		
G	152.4 x 50.8 x 22 x 2mm Thick Z - purlins fixed to rafters with				
	and including purlin cleats at 1,300mm c/c, with and including	KG	241		
	all fixing labours and accessories.				
н	M16 antisug rods.	KG	30		
	CARRIED TO COLLECTION				

ITEM		UNIT	QTY	RATE	KSHS. CTS.
A	<u>Painting</u> Prepare and apply 3 coats of gloss oil paint to metal, 300 - 400mm (max.) girth.	LM	129		
	Rainwater Goods				
	14 Gauge galvanised mild steel primed and prepainted (m.s) gutters, pipes and fittings 250 x 300mm High purpose made box gutters, with and including colas lining, jointed with mastic and bolts and fixed to fascia boards (m.s) with and including approved brackets at 900mm centres, laid to falls to fulbora outlets (m.s).	LM	7		
с	Extra over for closed ends.	NO	2		
D	Extra over for 75mm fulbora outlets.	NO	2		
E	75mm Dia. Pressed steel rainwater down pipe jointed with hemp gasket and cold caulking compound fixed to columns with approved holderbats.	LM	6		
F	Extra over for swanneck.	NO	2		
G	Extra over for shoe.	NO	2		
н	Prepare and apply 3 coats gloss oil paint as "Crown Paint" or other equal approved equivalent to metal surfaces in approved colour to: Metal surfaces, generally.	SM	5		
	CARRIED TO COLLECTION				
	COLLECTION				
	Brought forward from Bill 2/S5/6				
	Brought down from above				
	TOTAL				
	ROOFING & RAINWATER DISPOSAL				
	CARRIED TO SUMMARY OF SECTION NO. 5				
		I			

		UNIT	QTY	RATE	KSHS. CTS.
	SECTION NO. 5				
	WASTE CUBICLE				
	<u>ELEMENT NO. 5</u>				
	DOORS				
	Mild Steel Doors				
	Purpose-made mild steel grille gate; comprising 50 x 50 x 2mm mild steel door frames, 40 x 25 x 2mm RHS forming the frames of the opening leaf and 25mm dia. vertical internal members welded at 100mm centres and including 300mm wide x 2mm thick M.S sheet fixed centrally to receive locks; all neatly cut, bent and welded to pattern; with one coat grey oxide primer and fixing to and making good masonry/ concrete surfaces; to Project Manager's detail				
	Door overall size 2,500 x 2,100 mm high; to Project Manager's detail.	NO	1		
В	<u>In mild steel</u> 50 x 50 x 2mm RHS frame bedded in masonry/ concrete surfaces.	LM	5		
	Three coats first quality gloss oil paint to Crown Paints or equal and approved:-				
С	To doors; both sides measured flat.	SM	6		
D	Ditto, 100 - 200mm girth.	LM	5		
	Supply and fix: 'UNION' or other equal approved ironmongery: matching screws: locks to include a set of 3 keys: available from their authorised local dealers; to Project Manager's approval; welded to frame. 100mm Soldered MS washered hinges.	PRS	3.0		
F	MS barrel bolt slide lock with padlock clasp.	NO	1		
	Heavy duty pull handles.	NO	2		
	TOTAL				
	DOORS				
	CARRIED TO SUMMARY OF SECTION NO. 5				

ITEM		UNIT	QTY	RATE	KSHS. CTS.
	SECTION NO. 5				
	WASTE CUBICLE				
	ELEMENT NO. 6				
	<u>FINISHES</u>				
	Floor Finishes				
А	Screed: cement and sand (1:4) on concrete: Power float finished 50mm Thick screed with approved integral dust proofing and concrete hardener additives; laid on concrete surface bed a.b.d to falls and cross falls; power floated finish, with and including	SM	45		
	all labours of floating and finishing.				
	Wall Finishes				
	Internal wall finishes				
	Plaster; 9mm first coat of cement, lime putty and sand (1:2:9); 4mm second coat of cement lime putty and sand (1:1:6); wood floated				
В	13mm Thick to concrete/ masonry surfaces.	SM	27		
	Prepare surfaces and apply three coats silk vinyl emulsion paint of approved colour as 'Crown Paints' or similar approved equivalent to:				
	Plastered surfaces.	SM	27		
	<u>External wall finishes</u>				
	Cement and sand(1:3) render:	614			
D	To concrete/ masonry surfaces.	SM	9		
	Painting and decoration Prepare and apply three coats of exterior quality emulsion				
	permacote paint with Teflon as "Crown Paints" or equal and approved equivalent; to rendered surfaces.	SM	9		
F	Key pointing Extra over walling for key pointing with neat half round recessed horizontal and flush vertical joints in cement and sand (1:4)	SM	27		
	mortar.	0			
	TOTAL				
	FINISHES				
	CARRIED TO SUMMARY OF SECTION NO. 5				

ITEM		UNIT QTY	RATE	KSHS.	CTS.
	SECTION NO. 5				
	WASTE CUBICLE				
	SECTION SUMMARY				
	ELEMENT				
1	SUBSTRUCTURES	:			
2	SUPERSTRUCTURES	:			
3	WALLING	:			
4	ROOFING & RAINWATER DISPOSAL	:			
5	DOORS	:			
6	FINISHES	:			
	TOTAL				
	WASTE CUBICLE				
	CARRIED TO SUMMARY OF BILL 2				

BILL 2; SECTION NO. 6:

EXTERNAL WORKS

SECTION NO. 5 SCETERNAL WORKS ELEMENT NO. 1 FINCING ALL PROVISIONAL) FINCING CALL PROVISIONAL) FINCING CALL PROVISIONAL) FINCING Discovered pits for fencing post bases; depth not exceeding 1,500 mm deeping free from water, mud and fallen materials. CM 16 B Discovered free from water, mud and fallen materials. CM 16 C Reinforced concrete class 20/20 aggregate as described in:- end including structs straining posts every and a 30mm mortised and dats into mass concrete class 20/20 aggregate as described in:- end including structs straining posts every all height 2.400mm hight 2.100m high above the ground and 30mm mortised and dats into mass concrete class 20/20 bases (m.s.), fixed a 3.0m centeres and including structs straining posts every all height 2.400mm hight 2.100m high above the ground and 30mm mortised and dats into mass concrete class 20/20 bases (m.s.), fixed a 3.0m centeres and including structs straining posts every all height 2.400mm hight 2.100m high above the ground and 30mm mortised and dats into mass concrete class 20 bases (m.s.), fixed a 3.0m centeres and including structs straining posts every all height 2.400mm hight 2.100m high above the ground and 30mm mortised and ast including all above the ground and pointing, and all necessary including structs straining posts with and including all fixing laboves and accessories. NO 2.75 F Fence requal and approved equivalent: training posts with and including all fixing laboves and accessories. SM 1.470 2	ITEM		UNIT	QTY	RATE	KSHS. CTS.
FLEMENT NO.1 FERCING ALL PROVISIONAL) Eachworks Eachworks CM Backwate pits for frencing post bases; depth not exceeding 1,500 miceeping free from water, mud and fallen materials. CM CM Disposal B Concrete Works Concrete Works CM Fencing Posts CM Into Join Disposition of a second and a 300mm mortised and cast including and supporting sides and including and supporting sides and the prevision of the second and cast including and support bases. CM C Reinforced concrete: CM 14 In precast Concrete: More directed. NO 275 In the precast Concrete: SM 1.470 275 In the following in galvanised steel as: "Wire Products" or other. SM 1.470 E The following in galvanised steel as: "Wire Products" or other. SM 1.470 It is a Amn (S0 x S0mm) x GH High chain-link freingin, fixed to instand precision wire strands pulled through and including all fixing labours and accessories. SM 1.470 F Stock is not strands pulled through and including all fixing labours and accessories. SM 1.470 F Stock 3 No. tension wire strands pulled through and includ		SECTION NO. 6				
ELEMENT NO.1 ENCING ALL PROVISIONALJ Earthworks Earthworks CM Earthworks CM B Disposal CA Encode concrete class 20/20 aggregate as described in:- fencing posts bases. CM CA Encing Posts CA Encing Posts CA Encing Posts CD In precase concrete: 10 100 migh above the ground and 300mm mortised and cast into migh above the ground and 300mm mortised and cast including antities to straining posts every 18.0m c/c; with and including all labours of cutting and jointing, and all necessary reinforcement. NO 2.275 E The following in galvanised steel as "Wire Products" or other: agual and approved equivalent: stating posts with and including all fixing iabours and accessories. SM 1.470 F 12.5 G x 3 No. tension wire strands pulsed through and including steel hook stirrups fixed to timber poles (m.s). LM 2.100		EXTERNAL WORKS				
FENCING (ALL PROVISIONAL) Earthworks						
(ALL PROVISIONAL) Earthworks Excavations Excavations A Excavate pits for fencing post bases; depth not exceeding 1,500 mm deep including maintaining and supporting sides and keeping free from water, mud and fallen materials. CM 16 Disposal C.M 16 B Load and cart away surplus excavated materials and dispose where directed. CM 16 Concrete Works CM 16 E Reinforced concrete class 20/20 aggregate as described in:: CM 14 E In precast concreter. CM 14 D 100 × 100mm High cranked posts, overall height 2.400mm high; 2.100m high above the ground and 300mm mortised and cast into mass concrete class 20 bases (m.s.): fixed at 3.0m centres and including stuts to straining posts event 31.0m c/c, with and including stuts to straining posts event 31.0m c/c, with and including all labours of cutting and jointing, and all necessary reinforcement. NO 275 F 11 G x 4mm (50 × 50mm) & 6ft High chain-link fencing, fixed to straining posts event and including all fixing labours and accessories. SM 1.470 F 12.5 G x 3 No. tension wire strands pulled through and including all fixing labours and accessories. SM 1.470 F 12.5 G x 3 No. tension wire strands pulled through and including all fixing labours for this straines fixed to timb		ELEMENT NO. 1				
A Excavations A Excavations B Excavations pois for forcing post bases; depth not exceeding 1,500 mm deep including maintaining and supporting sides and keeping free from water, mud and fallen materials. CM 16 B Disposal CM 16 Concrete Works CM 16 C Fencing Posts CM 14 Fencing Posts CM 14 D 100x 100mm High cranked posts, overall height 2,400mm high; 2,100mm High cranked post as every 180m c/c, with and including at labours of cutting and jointing, and all necessary reinforcement. No 275 F 11 G x 4mm (50 x 50mm) x 6ft High chain-link fencing, fixed to 3M SM 1,470 accessories. F 12 S G x 3 No. tension wire strands pulled through and including LM LM 2,100 F 12 S G x 3 No. tension wire strands pulled through and including LM LM 2,100 F 12 S G x		FENCING				
A Excavations Lexavate pits for fencing post bases; depth not exceeding 1,500 mm deep including maintaining and supporting sides and keeping free from water, mud and fallen materials. CM 16 B Load and cart away surplus excavated materials and dispose where directed. CM 16 C Reinforced concrete class 20/20 aggregate as described in:: CM 14 Fencing Posts CM 14 D 100x 100mm High cranked posts, overall height 2,400mm high; 2,100m high bacve the ground and 300mm mortised and cast into mass concrete class 20 bases (m.s.); fived at 3.0m centers and including struts to staining posts town? 180m c/c; with and including all labours of cutting and jointing, and all necessary reinforcement. No 275 Fence The following in galvanised steel as "Wire Products" or other. equal and approved equivalent: SM 1,470 E 11 G x 4mm (50 x 50mm) x 6ft High chain-link fencing, fixed to straining posts with and including all fixing labours and accessories. SM 1,470 F 12.5 G x 3 No: tension wire strands pulled through and including strut to timber poles (m.s). LM 2,100		(ALL PROVISIONAL)				
A Excavate pits for fencing post bases; depth not exceeding 1,500 mm deep including maintaining and supporting sides and keeping free from water, mud and fallen materials. CM 16 B Load and cart away surplus excavated materials and dispose where directed. CM 16 C Reinforced concrete class 20/20 aggregate as described in:- Fencing Posts CM 14 D In precast concrete: 100 x 100m High cranked posts, overall height 2,400mm high; 2,100m high above the ground and 300mm motised and cast into mass concrete class 20 posts every 18.0m c/c with and including structs to straining posts every 18.0m c/c with and including structs to straining posts every 18.0m c/c with and including all abours of cutting and jointing, and all necessary reinforcement. NO 275 E The following in galvanised steel as "Wire Products" or other: equal and approved equivalent: 11 G x 4mm (50 x 50mm) x 6ft High chain-link fencing, fixed to straining posts with and including all fixing labours and accessories. SM 1.470 F 12.5 G x 3 No. tension wire strands pulled through and including steel hook stirrups fixed to timber poles (m.5). LM 2,100		<u>Earthworks</u>				
Execute pincluding maintaining and supporting sides and keeping free from water, mud and fallen materials. CM 16 B Disposal CM 16 Concrete Works CM 16 Concrete Works CM 16 C Fencing Posts CM 14 D In precast concrete: CM 14 D 100 x 100mm High crower and posts, overall height 2,400mm high, 2,100m high above the ground and 300mm mortised and cast into mass concrete class 20 bases (m.s.); fixed at 3.0m centres and including atrust to straining posts servery 18.0m c/c, with and including atrust to straining posts every 18.0m c/c, with and including all labours of cutting and jointing, and all necessary reinforcement. NO 275 E The following in galvanised steel as "Wire Products" or other. equal and approved equivalent: SM 1,470 E The following in galvanised steel as "Wire Products" or other. equal and approved equivalent: SM 1,470 F 12.5 G x 3 No. tension wire strands pulled through and including steel hook stirrups fixed to timber poles (m.s). SM 1,470 F 12.5 G x 3 No. tension wire strands pulled through and including steel hook stirrups fixed to timber poles (m.s). LM 2,100		Excavations				
B Load and cart away surplus excavated materials and dispose where directed. CM 16 Concrete Works Reinforced concrete class 20/20 aggregate as described in:-Fencing post bases. CM 14 C Fencing Posts CM 14 D 100 x100mn High cranked posts, overall height 2,400mn high; 2,100m high boxe the ground and 300mm mortised and cast into mass concrete class 20 bases (m.s.); fixed at 3.0m centres and including strus to straining posts every 18.0m c/c; with and including all labours of cutting and jointing, and all necessary reinforcement. NO 275 Encce The following in galvanised steel as "Wire Products" or other equal and approved equivalent: SM 1,470 E 11 S x 4mm (50 x 50mm) x 6ft High chain-link fencing, fixed to straining posts with and including all fixing labours and accessories. SM 1,470 F 12.5 G x 3 No. tension wire strands pulled through and including steel hook stirrups fixed to timber poles (m.s). LM 2,100	A	mm deep including maintaining and supporting sides and	СМ	16		
C Reinforced concrete class 20/20 aggregate as described in:- Fencing post bases. CM 14 D In precast concrete:: 100 x 100mm High cranked posts, overall height 2,400mm high; 2,100m high above the ground and 300mm mortised and cast into mass concrete class 20 bases (m.s.); fixed at 3.0m centres and including stutis to straining posts every 18.0m /cr, with and including stutis to straining posts every 18.0m /cr, with and including stutis to straining and jointing, and all necessary reinforcement. NO 275 E 11 G x 4mm (50 x 50mm) x 6ft High chain-link fencing, fixed to straining posts with and including all fixing labours and accessories. SM 1,470 F 12.5 G x 3 No. tension wire strands pulled through and including steel hook stirrups fixed to timber poles (m.s). LM 2,100 TOTAL TOTAL TOTAL Interval Interval		Load and cart away surplus excavated materials and dispose	СМ	16		
C Fencing post bases. CM 14 Fencing Posts In precast concrete:- 100 × 100mm High cranked posts, overall height 2,400mm high; 2,100m High cranked posts, overall height 2,400mm high; NO 275 D 2,100m high above the ground and 300mm mortised and cast into mass concrete class 20 bases (m.s.); fixed at 3.0m centres and including struts to straining posts every 18.0m c/c; with and including all labours of cutting and jointing, and all necessary reinforcement. NO 275 Fence The following in galvanised steel as "Wire Products" or other. equal and approved equivalent: NI 1,470 E The following struth and including all fixing labours and accessories. SM 1,470 F 12.5 G x 3 No. tension wire strands pulled through and including steel hook stirrups fixed to timber poles (m.s). LM 2,100 TOTAL TOTAL Implementation of the structure fixed to timber poles (m.s). Implementation of the structure fixed to timber poles (m.s).		Concrete Works				
In precast concrete:- 100 × 100mm High cranked posts, overall height 2,400mm high; 2,100m high above the ground and 300mm mortised and cast into mass concrete class 20 bases (m.s.); fixed at 3.0m centres and including struts to straining posts every 18.0m c/c; with and including all labours of cutting and jointing, and all necessary reinforcement. NO 275 Fence The following in galvanised steel as "Wire Products" or other. equal and approved equivalent: E NI G x 50mm) x 6ft High chain-link fencing, fixed to straining posts with and including all fixing labours and accessories. SM 1,470 F 12.5 G x 3 No. tension wire strands pulled through and including steel hook stirrups fixed to timber poles (m.s). LM 2,100			СМ	14		
D 100 x 100mm High cranked posts, overall height 2,400mm high; 2,100m high above the ground and 300mm mortised and cast into mass concrete class 20 bases (m.s.); fixed at 3.0m centres and including strust to straining posts every 18.0m c/c; with and including all labours of cutting and jointing, and all necessary reinforcement. NO 275 Fence The following in galvanised steel as "Wire Products" or other. equal and approved equivalent: NO SM 1,470 E 11 G x 4mm (50 x 50mm) x 6ft High chain-link fencing, fixed to straining posts with and including all fixing labours and accessories. SM 1,470 F 12.5 G x 3 No. tension wire strands pulled through and including steel hook stirrups fixed to timber poles (m.s). LM 2,100		Fencing Posts				
The following in galvanised steel as "Wire Products" or other equal and approved equivalent: I1 G x 4mm (50 x 50mm) x 6ft High chain-link fencing, fixed to straining posts with and including all fixing labours and accessories. SM 1,470 F 12.5 G x 3 No. tension wire strands pulled through and including steel hook stirrups fixed to timber poles (m.s). LM 2,100	D	100 x 100mm High cranked posts, overall height 2,400mm high; 2,100m high above the ground and 300mm mortised and cast into mass concrete class 20 bases (m.s.); fixed at 3.0m centres and including struts to straining posts every 18.0m c/c; with and including all labours of cutting and jointing, and all necessary	NO	275		
E 11 G x 4mm (50 x 50mm) x 6ft High chain-link fencing, fixed to straining posts with and including all fixing labours and accessories. SM 1,470 F 12.5 G x 3 No. tension wire strands pulled through and including steel hook stirrups fixed to timber poles (m.s). LM 2,100 TOTAL TOTAL Image: constraint of the strand straint of the straint of th		Fence				
E 11 G x 4mm (50 x 50mm) x 6ft High chain-link fencing, fixed to straining posts with and including all fixing labours and accessories. SM 1,470 F 12.5 G x 3 No. tension wire strands pulled through and including steel hook stirrups fixed to timber poles (m.s). LM 2,100 TOTAL TOTAL Image: constraint of the strand straint of the straint of th		The following in galvanised steel as "Wire Products" or other				
steel hook stirrups fixed to timber poles (m.s).	Е	equal and approved equivalent: 11 G x 4mm (50 x 50mm) x 6ft High chain-link fencing, fixed to straining posts with and including all fixing labours and	SM	1,470		
	F		LM	2,100		
I FENCING						
		FENCING				
CARRIED TO SUMMARY OF SECTION NO. 6		CARRIED TO SUMMARY OF SECTION NO. 6				

ITEM		UNIT	QTY	RATE	KSHS. CTS.
	SECTION NO. 6				
	EXTERNAL WORKS				
	ELEMENT NO. 2				
	PARKING, PAVED SIDEWALK, LOADING ZONE				
	A. Site Clearance and Top soil Stripping				
A	Clear site including removal of trees, hedges, bushes and other vegetation and other deleterious materials, grub up roots and backfilling of holes left by removal of stumps and roots in accordance with the Specifications, as shown on the drawings and as instructed by Engineer.	SM	3,200		
	<u>B. Earthworks</u>				
	No separate payments shall be made for the overhaul of the material and the cost of such haulage shall be included in the rates and or prices.				
В	Excavation in soft material to formation level n.e 1.5m deep ,transport over any distance and stockpile for re-use or spoil andcompaction of the formation level to 95% modified AASHTO and to the approval of the Engineer.	СМ	2,560		
С	Ditto item 2 in Hard material	СМ	640		
	<u>C. Natural Material for Subgrade, Sub-base and Base</u>				
D	Provide, spread, water, process and compact 300 mm improved subgrade to 100% MDD (AASHTO T99) in two layers of 150 mm thickness.	СМ	960		
E	Provide, place, water and compact Natural Gravel Material to 95% MDD (AASHTO T180) of sub base quality for base for the walkways of thickness 100mm and on the carriageway and parking to a consolidated thickness of not more than 300mm as shown in the drawings and as instructed by the Engineer	СМ	960		
F	Prepare surface provide, place, handpack (200mm in One layer)and compact quarry chips (natural blue stone) to refusal densities on the carriageway and parking as directed by the Engineer.	СМ	640		
	CARRIED TO COLLECTION				

ITEM		UNIT	QTY	RATE	KSHS. CTS.
	D. Concrete Works				
	D. CONCIENCE WORKS				
A	Provide and fix on the carriageway and parking interlocking concrete paved unishaped blocks (monolithic single layer precast concrete blocks) of any specified colour/size & shape, with approved pattern of 60 mm thick having average crushing strength of 50 N/mm2 on average thickness of 50 mm complete with uniformly graded river sand cushioning properly compacted with a mechanical compactor to required level, grade and camber as instructed by Engineer. Rate to include bedding sand and that to fill the joints, ties and edge restraints	SM	3,200		
	Provide, lay in place and joint 600x600x50mm well cured paving slabs on 50mm well compacted sand/quarry dust bed to footpaths/islands and around the blocks as stipulated in the special Specifications.	SM	-		
	E. Drainage works				
С	No separate payment shall be made for the haulage of surplus or unsuitable excavated material and the cost of such haulage shall be included in the rates and/or prices Clear site and excavate for minor drainage structures including access Culverts in soft material, compaction of the invert of the excavation and backfilling of the excavated material or removing the excavated material to spoil	СМ	4		
D	Provide, Lay and Joint Pipes with Concrete class 15/20 to Beds, Sorrounds and Haunches as per the specification and as directed by the Engineer (a) 900mm diameter (b) 600mm diameter	LM LM	6		
	(b) 450mm diameter <u>Concrete class 25/20 to Headwalls, Wingwalls, Aprons, Toe</u> <u>Beams and other Drainage Structures</u>	LM	-		
E	Provide and place concrete class 20/20, including reinforcement and shuttering; all in accordance with the specifications and in conformity with the Engineer's instructions.	СМ	1		
F	<u>Invert Block Drains</u> Provide and place invert block drains with two course side slabs including bedding and backfilling with selected material; all in accordance with the specifications and in conformity with the Engineer's instructions.	LM	100		
G	<u>Shallow IBD</u> Provide all materials lay and joint shallow IBD as directed by the	1 6 4	100		
	Engineer to form mitre drains. Rate to include provision of 100mm well compacted bed and jointed by 1:3 cement mortar	LM	100		
	CARRIED TO COLLECTION				

ITEM		UNIT	QTY	RATE	KSHS. CTS.
A	Untrapped gully pot and polyresin frames Provide all materials and construct standard untrapped gully pot in concrete class 20/20 reinforced with BRC A142 and with 350x500mm polyresin frames and covers conforming with standard specifications	NO	5		
	F. Road Furniture				
	Concrete road Kerbs				
В	Provide material, transport, handle, mix and place (a) Raised straight precast kerbs 130mmx220mm	LM	237		
	Channel blocks				
С	Provide, lay and joint 125 x 100mm channel blocks to roads, footpaths and shoulders.	LM	237		
	Quadrants				
D	Provide and lay quadrants of radius less than 1.0m	LM	60		
E	<u>PCC bollards - Provisional</u> Provide and erect PCC bollards in class 20/20 concrete of size 1.2 x 2 x 0.2mm, embeded to a depth of 0.3m at place and as directed by Engineer.	NO	8		
F	Road marking in thermoplastic paint Prepare road and parking area surface, supply approved tack coat and road thermoplastic paint, spray approved tack coat, mark out and paint as instructed by the Engineer: (a) White paint (b) Yellow paint	SM SM	25 25		
	Road signs				
G	Provide, excavate for and erect road signs, including backfill as instructed by the Engineer.	NO	2		
	CARRIED TO COLLECTION				
	COLLECTION				
	Brought forward from Bill 2/S6/2				
	Brought forward from Bill 2/S6/3				
	Brought down from above				
	TOTAL				
Ļ	PARKING, PAVED SIDEWALK, LOADING ZONE				
	CARRIED TO SUMMARY OF SECTION NO. 6				
		1			

ITEM		UNIT	QTY	RATE	KSHS.	CTS.
	SECTION NO. 6	<u> </u>				
	EXTERNAL WORKS					
	SECTION SUMMARY					
	ELEMENT					
1	FENCING		:			
2	PARKING, PAVED SIDEWALK, LOADING ZONE		:			
	TOTAL					
	EXTERNAL WORKS CARRIED TO SUMMARY OF BILL 2					

SERVICES INSTALLATIONS

BILL 2; SECTION NO. 7:

cabing installations to be expended as directed by the Project Manager, Generally. Plumbing & Drainage Installations Provide a Provisional Sum of Kenya Shillings Five Hundred Thousand only (Kshs. 500,000/) for plumbing and drainage installation works to be expended as directed by the Project ITEM Borehole Drilling C C Provide a Provisional Sum of Kenya Shillings Four Million only (Kshs. 400,000/) for borehole drilling and equiping, including undertaking a hydro-geological survey on the proposed drill site and preparing a report. ITEM Water Storage Tanks ITEM 4,000,000 D Provide a Provisional Sum of Kenya Shillings Two Million only (Kshs. 2000,000/-) for high level water tank in galvanised iron, complete with 18 might MS platform and plumbing accessories to be expended as directed by the Project Manager. ITEM 2,000,000 E Provide a Provisional Sum of Kenya Shillings Three Million Five Hundred Thousand only (Kshs. 3,500,000/-) for rection of a 30 metre high mast with all associated accessories to be expended as directed by the Project Manager. ITEM 3,500,000 F Provide a Provisional Sum of Kenya Shillings One Million only (Kshs. 1,000,000/-) for construction of a sepit cank and soak pit to be expended as directed by the Project Manager. ITEM 3,500,000 F Provide a Provisional Sum of Kenya Shillings One Million only (Kshs. 1,000,000/-) for construction of a sepit cank and soak pit to be expended as directed by the Pro	ITEM		UNIT	QTY	RATE	KSHS. CTS.
A Provide a Provisional Sum of Kenya Shillings Six Hundred Thousand only (Khs. 600,000/-) for electrical and structured cabling installations to be expended as directed by the Project Manager; Generally. ITEM 600,000 B Provide a Provisional Sum of Kenya Shillings Five Hundred Thousand only (Khs. 500,000/-) for plumbing and drainage installation works to be expended as directed by the Project Manager; Generally. ITEM 500,000 C Provide a Provisional Sum of Kenya Shillings Five Hundred Thousand only (Khs. 500,000/-) for borehole drilling and drainage installation works to be expended as directed by the Project Manager; Generally. ITEM 500,000 C Provide a Provisional Sum of Kenya Shillings Four Million only (Khs. 4,000,000/-) for borehole drilling and equipping. including undertaking a hydro-geological survey on the proposed drill site and preparing a report. ITEM 4,000,000 D Provide a Provisional Sum of Kenya Shillings Two Million only (Khs. 2,000,000/-) for high level water tank in galvanited iron, complete with Tam ing in Kplatform and plumbing accessories to be expended as directed by the Project Manager. ITEM 2,000,000 E Provide a Provisional Sum of Kenya Shillings Twoe Million Five Hundred Thousand only (Khs. 3,000,000/-) for exection of a 30- metre high mast with all associated accessories to be expended as directed by the Project Manager. ITEM 3,500,000 F Provide a Provisional Sum of Kenya Shillings One Million only (Khs. 1,000,000 ITEM 1,000,000 <t< td=""><td></td><td>SECTION NO. 7</td><td></td><td></td><td></td><td></td></t<>		SECTION NO. 7				
A Provide a Provisional Sum of Kenya Shillings Six Hundred Thousand only (Khs. 600,000/-) for electrical and structured cabling installations to be expended as directed by the Project Manager; Generally. ITEM 600,000 B Provide a Provisional Sum of Kenya Shillings Five Hundred Thousand only (Khs. 500,000/-) for plumbing and drainage installation works to be expended as directed by the Project Manager; Generally. ITEM 500,000 C Provide a Provisional Sum of Kenya Shillings Five Hundred Thousand only (Khs. 500,000/-) for borehole drilling and drainage installation works to be expended as directed by the Project Manager; Generally. ITEM 500,000 C Provide a Provisional Sum of Kenya Shillings Four Million only (Khs. 4,000,000/-) for borehole drilling and equipping. including undertaking a hydro-geological survey on the proposed drill site and preparing a report. ITEM 4,000,000 D Provide a Provisional Sum of Kenya Shillings Two Million only (Khs. 2,000,000/-) for high level water tank in galvanited iron, complete with Tam ing in Kplatform and plumbing accessories to be expended as directed by the Project Manager. ITEM 2,000,000 E Provide a Provisional Sum of Kenya Shillings Twoe Million Five Hundred Thousand only (Khs. 3,000,000/-) for exection of a 30- metre high mast with all associated accessories to be expended as directed by the Project Manager. ITEM 3,500,000 F Provide a Provisional Sum of Kenya Shillings One Million only (Khs. 1,000,000 ITEM 1,000,000 <t< td=""><td></td><td>SERVICES INSTALLATIONS</td><td></td><td></td><td></td><td></td></t<>		SERVICES INSTALLATIONS				
A Provide a Provide a Providenal Sum of Kenya Shillings Six Hundred Thousand only (Khs 600,000/-) for electrical and structured cabling installations to be expended as directed by the Project Manager; Generally. ITEM 600,000 B Provide a Provisional Sum of Kenya Shillings Five Hundred Thousand only (Khs. 500,000/-) for plumbing and drainage installation works to be expended as directed by the Project Manager; Generally. ITEM 500,000 C Provide a Provisional Sum of Kenya Shillings Four Million only (Khs. 4,000,000/-) for borehole ciriling and equipping, including undertaking a hydro-geological survey on the proposed drill site and preparing a report. ITEM 4,000,000 D Provide a Provisional Sum of Kenya Shillings Two Million only (Khs. 2,000,000/-) for borehole ciriling and equipping, including undertaking a hydro-geological survey on the proposed drill site and preparing a report. ITEM 2,000,000 D Provide a Provisional Sum of Kenya Shillings Two Million only (Khs. 2,000,000/-) for high level water tank in galvanised iron, complete with 18m high MS platform and plumbing accessories to be expended as directed by the Project Manager. ITEM 3,500,000 E Provide a Provisional Sum of Kenya Shillings Three Million Five Hundred Thousand only (Khs. 3,500,000/-) for cerestions to be expended as directed by the Project Manager. ITEM 3,500,000 F Provide a Provisional Sum of Kenya Shillings One Million only (Khs. 1,000,000/-) for construction of a septic tank and scak pit to be expended as directed by the Project Manage						
Tousand only (Kshs. 600.000/-) for electrical and structured dailing installations to be expended as directed by the Project Manager, Generally. ITEM 600,000 B Provide a Provisional Sum of Kenya Shillings Five Hundred Thousand only (Kshs. 500,000/-) for plumbing and drainage installation works to be expended as directed by the Project Manager, Generally. ITEM 500,000 C Provide a Provisional Sum of Kenya Shillings Fuer Million only (Kshs. 4.000,000/-) for borehole drilling and equipping, including undertaking a hydro-geological survey on the proposed drill site and preparing a report. ITEM 4,000,000 D Provide a Provisional Sum of Kenya Shillings Two Million only (Kshs. 2.000,000/-) for high level water tank in galvanised iron, complete with 18m high MS platform and plumbing accessories to be expended as directed by the Project Manager. ITEM 2,000,000 E Provide a Provisional Sum of Kenya Shillings Two Million Five Hundred Thousand only (Kshs. 3,000,000/-) for erection of a 300, metre high mast with all associated accessories to be expended as directed by the Project Manager. ITEM 3,500,000 F Provide a Provisional Sum of Kenya Shillings One Million only (Kshs. 1,000,000/-) for construction of a septic tank and seak pit to be expended as directed by the Project Manager. ITEM 1,000,000 F Provide a Provisional Sum of Kenya Shillings One Million only (Kshs. 10,00,000/-) for construction of a septic tank and seak pit to be expended as directed by the Project Manager. ITEM 1,000,000		Electrical Installations				
B Provide a Provisional Sum of Kenya Shillings Five Hundred Thousand only (Ksh: 500,000/=) for plumbing and drainage installation works to be expended as directed by the Project Manager, Generally. ITEM 500,000 C Borehole Drilling ITEM 4,000,000 C Provide a Provisional Sum of Kenya Shillings Four Million only (Ksh: 4,000,000/-) for borehole drilling and equipping, including undertaking a hydro-geological survey on the proposed drill site and preparing a report. ITEM 4,000,000 Water Storage Tanks Provide a Provisional Sum of Kenya Shillings Two Million only (Ksh: 2,000,000/-) for high level water tank in galvanised iron, complete with 18m high MS platform and plumbing accessories to be expended as directed by the Project Manager. ITEM 2,000,000 E Provide a Provisional Sum of Kenya Shillings Three Million Five Hundred Thousand only (Ksh: 3,500,000/-) for erection of a 30- metre high mast with all associated accessories to be expended as directed by the Project Manager. ITEM 3,500,000 F Provide a Provisional Sum of Kenya Shillings One Million only (ksh: 1,000,000/-) for construction of a septic tank and soak pit to be expended as directed by the Project Manager. ITEM 1,000,000 F Provide a Provisional Sum of Kenya Shillings One Million only (ksh: 1,000,000/-) for construction of a septic tank and soak pit to be expended as directed by the Project Manager. ITEM 1,000,000 F Provide a Provisional Sum of Kenya Shillings One Million	A	Thousand only (Kshs. 600,000/=) for electrical and structured cabling installations to be expended as directed by the Project	ITEM			600,000
Thousand only (Kshs. 500,000/=) for plumbing and drainage installation works to be expended as directed by the Project. ITEM \$500,000 Borehole Drilling Provide a Provisional Sum of Kenya Shillings Four Million only (Kshs. 4,000,000/=) for borehole drilling and equipping, including undertaking a hydro-geological survey on the proposed drill site and preparing a report. ITEM 4,000,000 D Provide a Provisional Sum of Kenya Shillings Two Million only (Kshs. 2,000,000/=) for high level water tank in galvanised iron, complete with 18m high MS platform and plumbing accessories to be expended as directed by the Project Manager. ITEM 2,000,000 E Provide a Provisional Sum of Kenya Shillings Three Million Five Hundred Thousand only (Kshs. 3,00,000/=) for recetion of a 30-metre high mast with all associated accessories to be expended as directed by the Project Manager. ITEM 3,500,000 F Provide a Provisional Sum of Kenya Shillings Three Million Five Million Complete with 18 masociated accessories to be expended as directed by the Project Manager. ITEM 3,500,000 F Provide a Provisional Sum of Kenya Shillings One Million only (Kshs. 1,000,000/-) for construction of a septic tank and soak pit to be expended as directed by the Project Manager. ITEM 1,000,000 F Provide a Provisional Sum of Kenya Shillings One Million only (Kshs. 1,000,000/-) for construction of a septic tank and soak pit to be expended as directed by the Project Man		Plumbing & Drainage Installations				
C Provide a Provisional Sum of Kenya Shillings Four Million only (Kshs. 4,000,000/=) for borehole drilling and equipping, including undertaking a hydro-geological survey on the proposed drill site and preparing a report. ITEM 4,000,000 D Provide a Provisional Sum of Kenya Shillings Two Million only (Kshs. 2,000,000/=) for high level water tank in galvanised iron, complete with 18m high MS platform and plumbing accessories to be expended as directed by the Project Manager. ITEM 2,000,000 E Provide a Provisional Sum of Kenya Shillings Three Million Five Hundred Thousand only (Kshs. 3,500,000/=) for erection of a 30-metre high mast with all associated accessories to be expended as directed by the Project Manager. ITEM 3,500,000 F Provide a Provisional Sum of Kenya Shillings One Million only (Kshs. 1,000,000/=) for construction of a septic tank and soak pit to be expended as directed by the Project Manager. ITEM 3,500,000 F Provide a directed by the Project Manager. ITEM 1,000,000 F Provide a Revisional Sum of Kenya Shillings One Million only (Kshs. 1,000,00/=) for construction of a septic tank and soak pit to be expended as directed by the Project Manager. ITEM 1,000,000 F Provide a directed by the Project Manager. ITEM 1,000,000 1,000,000 F Septic Tank Septic Tank ITEM 1,000,000 1,000,000 F Septic Tank </td <td>В</td> <td>Thousand only (Kshs. 500,000/=) for plumbing and drainage installation works to be expended as directed by the Project</td> <td>ITEM</td> <td></td> <td></td> <td>500,000</td>	В	Thousand only (Kshs. 500,000/=) for plumbing and drainage installation works to be expended as directed by the Project	ITEM			500,000
Image: services installations (Kshs. 4,000,000/=) for borehole drilling and equipping, including undertaking a hydro-geological survey on the proposed drill site and preparing a report. ITEM 4,000,000 D Water Storage Tanks ITEM ITEM 2,000,000 D Provide a Provisional Sum of Kenya Shillings Two Million only (Kshs. 2,000,000/=) for high level water tank in galvanised iron, complete with 18m high MS platform and plumbing accessories to be expended as directed by the Project Manager. ITEM 2,000,000 E Provide a Provisional Sum of Kenya Shillings Three Million Five Hundred Thousand only (Kshs. 3,500,000/-) for erection of a 30-metre high mast with all associated accessories to be expended as directed by the Project Manager. ITEM 3,500,000 F Provide a Provisional Sum of Kenya Shillings One Million only (Kshs. 1,000,000/=) for construction of a septic tank and soak pit to be expended as directed by the Project Manager. ITEM 1,000,000 F Provide a Provisional Sum of Kenya Shillings One Million only (Kshs. 1,000,000/=) for construction of a septic tank and soak pit to be expended as directed by the Project Manager. ITEM 1,000,000 F Provide a Simeted by the Project Manager. ITEM 1,000,000 1,000,000 F Septic Tank ITEM 1,000,000 1,000,000 1,000,000 F Septic Tank ITEM ITEM<		Borehole Drilling				
D Provide a Provisional Sum of Kenya Shillings Two Million only (Kshs. 2,000,000/=) for high level water tank in galvanised iron, complete with 18m high MS platform and plumbing accessories to be expended as directed by the Project Manager. ITEM 2,000,000 E Provide a Provisional Sum of Kenya Shillings Three Million Five Hundred Thousand only (Kshs. 3,500,000/=) for erection of a 30-metre high mast with all associated accessories to be expended as directed by the Project Manager. ITEM 3,500,000 F Provide a Provisional Sum of Kenya Shillings One Million only (Kshs. 1,000,000/=) for construction of a septic tank and soak pit to be expended as directed by the Project Manager. ITEM 3,500,000 F Provide a Provisional Sum of Kenya Shillings One Million only (Kshs. 1,000,000/=) for construction of a septic tank and soak pit to be expended as directed by the Project Manager. ITEM 1,000,000 F Provide a Provisional Sum of Kenya Shillings One Million only (Kshs. 1,000,000/=) for construction of a septic tank and soak pit to be expended as directed by the Project Manager. ITEM 1,000,000 F Provide a directed by the Project Manager. ITEM ITEM 1,000,000 F Provide as directed by the Project Manager. ITEM ITEM 1,000,000 F Septic Tank ITEM ITEM 1,000,000 F Provide as directed by the Project Manager. ITEM <td>С</td> <td>(Kshs. 4,000,000/=) for borehole drilling and equipping, including undertaking a hydro-geological survey on the</td> <td>ITEM</td> <td></td> <td></td> <td>4,000,000</td>	С	(Kshs. 4,000,000/=) for borehole drilling and equipping, including undertaking a hydro-geological survey on the	ITEM			4,000,000
Provide a Provisional Sum of Kenya Shillings Two Million only (Kshs. 2,000,000/=) for high level water tank in galvanised iron, complete with 18m high MS platform and plumbing accessories to be expended as directed by the Project Manager. ITEM 2,000,000 E Provide a Provisional Sum of Kenya Shillings Three Million Five Hundred Thousand only (Kshs. 3,500,000/=) for erection of a 30- metre high mast with all associated accessories to be expended as directed by the Project Manager. ITEM 3,500,000 F Provide a Provisional Sum of Kenya Shillings One Million only (Kshs. 1,000,000/=) for construction of a septic tank and soak pit to be expended as directed by the Project Manager. ITEM 1,000,000 F Provide a Provisional Sum of Kenya Shillings One Million only (Kshs. 1,000,000/=) for construction of a septic tank and soak pit to be expended as directed by the Project Manager. ITEM 1,000,000 F Septic Tank ITEM 1,000,000 F Provide a Provisional Sum of Kenya Shillings One Million only (Kshs. 1,000,000/=) for construction of a septic tank and soak pit to be expended as directed by the Project Manager. ITEM 1,000,000 TOTAL SERVICES INSTALLATIONS KSHS. 11,600,000		Water Storage Tanks				
E Provide a Provisional Sum of Kenya Shillings Three Million Five Hundred Thousand only (Kshs. 3,500,000/=) for erection of a 30- metre high mast with all associated accessories to be expended as directed by the Project Manager. ITEM ITEM F Provide a Provisional Sum of Kenya Shillings One Million only (Kshs. 1,000,000/=) for construction of a septic tank and soak pit to be expended as directed by the Project Manager. ITEM ITEM F Provide a Provisional Sum of Kenya Shillings One Million only (Kshs. 1,000,000/=) for construction of a septic tank and soak pit to be expended as directed by the Project Manager. ITEM ITEM TOTAL E KSHS. 11,600,000	D	(Kshs. 2,000,000/=) for high level water tank in galvanised iron, complete with 18m high MS platform and plumbing accessories	ITEM			2,000,000
Hundred Thousand only (Kshs. 3,500,000/=) for erection of a 30- metre high mast with all associated accessories to be expended as directed by the Project Manager. ITEM 3,500,000 Septic Tank Septic Tank ITEM ITEM 1,000,000 F Provide a Provisional Sum of Kenya Shillings One Million only (Kshs. 1,000,000/=) for construction of a septic tank and soak pit to be expended as directed by the Project Manager. ITEM ITEM 1,000,000 TOTAL SERVICES INSTALLATIONS KSHS. 11,600,000		High Mast				
F Provide a Provisional Sum of Kenya Shillings One Million only (Kshs. 1,000,000/=) for construction of a septic tank and soak pit to be expended as directed by the Project Manager. ITEM ITEM 1,000,000 TOTAL TOTAL KSH5. 11,600,000	E	Hundred Thousand only (Kshs. 3,500,000/=) for erection of a 30- metre high mast with all associated accessories to be expended	ITEM			3,500,000
Instruction of a septic tank and soak pit to be expended as directed by the Project Manager. ITEM 1,000,000 TOTAL SERVICES INSTALLATIONS KSHS. 11,600,000		Septic Tank				
SERVICES INSTALLATIONS KSHS. 11,600,000	F	(Kshs. 1,000,000/=) for construction of a septic tank and soak pit	ITEM			1,000,000
SERVICES INSTALLATIONS KSHS. 11,600,000						
SERVICES INSTALLATIONS KSHS. 11,600,000		тота				
					КСНС	11 600 000
		CARRIED TO SUMMARY OF BILL 2				

		KSHS. CTS.
	<u>BILL NO. 2</u>	
	LAISAMIS ESP MARKET	
	BILL SUMMARY PAGE NO.	
1	REHABILITATION WORKS	
2	ABLUTION BLOCK	
-		
2		
3	OFFICE BLOCK	
4	WASTE COLLECTION CUBICLE	
5	EXTERNAL WORKS	
6	SERVICES INSTALLATIONS	
	TOTAL	
	LAISAMIS ESP MARKET	
L	CARRIED TO GRAND SUMMARY	

<u>BILL NO. 2:</u>

BIASHARA STREET ESP MARKET

REHABILITATION WORKS

BILL 2; SECTION NO. 1:

ITEM		UNIT	QTY	RATE	KSHS. CTS.
	SECTION NO. 1				
	REHABILITATION WORKS				
	<u>ELEMENT NO. 1</u>				
	PREPARATORY WORKS				
	(ALL PROVISIONAL)				
	The tenderer is advised to visit the site before pricing and ascertain the nature of the existing buildings and services. No claims arising from the tenderer's ignorance will be entertained.				
	Materials arising from demolitions will not be used in permanent works without express written permission from the Architect: All salvaged materials shall become the property of the Employer and the tenderer shall allow in his rates the cost				
	of transporting such materials as directed by the Architect. All debris arising from the demolition works shall be cart away from site and all existing works disturbed made good to the Architect's satisfaction.				
	Tenderers should allow a discount for the recovery of salvaged materials that can be re-used elsewhere during the currency of the project.				
	Allow for protection, removal and/or re-location of existing_ services.				
	Demolitions and Alterations				
	To Existing Shed:				
A	Roofing Carefully bring down any existing damaged roofing sheets, gutters and downpipes, including connectors and clips, as directed; load and cart away all arising debris; make good all disturbed surfaces.	SM	60		
В	Rub down existing painted MS roofing members; allow for cleaning of rusted surfaces with acid, repairs to damaged members to approval as necessary; apply one coat grey oxide and prepare metal surfaces to receive new finish (m.s), member girths 300-400mm (max.).	LM	1,101		
С	Structural Steel Superstructure Rub down existing MS superstructure members; repair breaks/ bends as necessary, all welded joints ground smooth; apply one coat grey oxide to prepared areas and prepare members to receive new finish (m.s), member girths 300-400mm (max.).	LM	176		
D	<u>Floor</u> Hack floor to remove existing chipped screed; load and cart away all arising debris; prepare surfaces to receive new finish (m.s).	SM	480		
	CARRIED TO COLLECTION				

ITEM		UNIT	QTY	RATE	KSHS. CTS.
	To Existing Ablution Block:				
A	Roofing Carefully bring down any existing damaged roofing sheets, gutters and downpipes, including connectors and clips, as directed; load and cart away all arising debris; make good all disturbed surfaces.	SM	10		
В	<u>Ceiling</u> Carefully bring down existing timber ceiling, including brandering framework, timber cornice and all other related fixtures; load and cart away all arising debris; make good all disturbed surfaces; prepare area to receive new finish (m.s).	SM	59		
C	<u>Walling</u> Rub down existing internal painted concrete/ masonry walls/ columns; repair and fill dents and voids with approved cement filler, sanded smooth, and apply a scheming coat to approval; prepare wall to receive new finish (m.s).	SM	124		
D	Hack wall to remove existing wall tiles; load and cart away all arising debris; prepare surfaces to receive new finish (m.s).	SM	62		
E	<u>Floor</u> Hack floor to remove existing floor tiles, including skirting; prepare surfaces to receive new finish (m.s).	SM	59		
F	Windows and Doors Rub down existing painted metal window frames and grilles; allow for cleaning of rusted surfaces with acid, repairs to damaged frames and grilles and replacement of damaged/ missing ironmongery to approval where necessary; allow for replacement of broken glazing panes; prepare metal surfaces to receive new finish (m.s).	SM	22		
G	Rub down existing painted metal doors including frames; allow for cleaning of rusted surfaces with acid, repairs to damaged panels and frames and replacement of damaged/ missing ironmongery to approval where necessary; allow for replacement of broken glazing panes; prepare metal surfaces to receive new finish (m.s).	SM	18		
Н	Carefully remove existing doors (approx. size 900 X 2,400mm high), including associated framework, ironmongery, and glazing where necessary; load and cart away all arising debris; make good all disturbed surfaces.	NO	-		
J	Carefully remove existing windows (approx. size 900 X 1,200mm high), including associated framework, ironmongery, and glazing where necessary; load and cart away all arising debris; make good all disturbed surfaces.	NO	-		
	CARRIED TO COLLECTION				

ITEM		UNIT	QTY	RATE	KSHS. CTS.
	To Existing Office Block:				
A	Roofing Carefully bring down any existing damaged roofing sheets, gutters and downpipes, including connectors and clips, as directed; load and cart away all arising debris; make good all disturbed surfaces.	SM	10		
В	<u>Ceiling</u> Carefully bring down existing timber ceiling, including brandering framework, timber cornice and all other related fixtures; load and cart away all arising debris; make good all disturbed surfaces; prepare area to receive new finish (m.s).	SM	65		
С	Walling Rub down existing internal painted concrete/ masonry walls/ columns; repair and fill dents and voids with approved cement filler, sanded smooth, and apply a scheming coat to approval; prepare wall to receive new finish (m.s).	SM	142		
D	Hack wall to remove existing wall tiles; load and cart away all arising debris; prepare surfaces to receive new finish (m.s).	SM	-		
E	<u>Floor</u> Hack floor to remove existing floor tiles, including skirting; prepare surfaces to receive new finish (m.s).	SM	65		
F	Windows and Doors Rub down existing painted metal window frames and grilles; allow for cleaning of rusted surfaces with acid, repairs to damaged frames and grilles and replacement of damaged/ missing ironmongery to approval where necessary; allow for replacement of broken glazing panes; prepare metal surfaces to receive new finish (m.s).	SM	13		
G	Rub down existing painted metal doors including frames; allow for cleaning of rusted surfaces with acid, repairs to damaged panels and frames and replacement of damaged/ missing ironmongery to approval where necessary; allow for replacement of broken glazing panes; prepare metal surfaces to receive new finish (m.s).	SM	18		
Н	Carefully remove existing doors (approx. size 900 X 2,400mm high), including associated framework, ironmongery, and glazing where necessary; load and cart away all arising debris; make good all disturbed surfaces.	NO	-		
J	Carefully remove existing windows (approx. size 900 X 1,200mm high), including associated framework, ironmongery, and glazing where necessary; load and cart away all arising debris; make good all disturbed surfaces.	NO	-		
	CARRIED TO COLLECTION				

To Existing Waste Collection Cubicle:WallingRub down existing internal painted concrete/ masonry walls/ columns; repair and fill dents and voids with approved cement filler, sanded smooth, and apply a scheming coat to approval; prepare wall to receive new finish (m.s).SM67BGates Rub down existing painted metal gate including frames; allow for cleaning of rusted surfaces with acid, repairs to damaged panels and frames and replacement of damaged/ missing ironmongery to approval where necessary; allow for replacement of broken glazing panes; prepare metal surfaces to receive new finish (m.s).SM9	
prepare wall to receive new finish (m.s). Gates B Rub down existing painted metal gate including frames; allow for cleaning of rusted surfaces with acid, repairs to damaged panels and frames and replacement of damaged/ missing ironmongery to approval where necessary; allow for replacement of broken glazing panes; prepare metal surfaces to SM 9	
ironmongery to approval where necessary; allow for replacement of broken glazing panes; prepare metal surfaces to	
C Carefully remove existing gate (approx. size 2,500 X 1,800mm	
high), including associated framework, ironmongery, and glazing where necessary; load and cart away all arising debris; make good all disturbed surfaces.	
CARRIED TO COLLECTION	

Generally Existing Services Installations. Allow for linkon with relevant Authorities where exquired. proper temporary disconnections of service concention where required. Sterilize outlets of appliances with chirole of line, and flush oid pipe runs, conduits or chases with cement matter and flush oid pipe runs. Conduits or chases with cement matter required. Allow for checking and inspection of wring and fittings. ITEM B Remove existing selectical fittings including associated conduits and an environmental subscription of service concention where required. Allow for checking and inspection of wring and fittings. ITEM C Allow a provisional sum of Kerrya Shillings One Hundred Thousand only (Kisk to be expended as directed by the Project Manager. ITEM IDEM ITEM ITEM	ITEM		UNIT	QTY	RATE	KSHS. CTS.
Allow for linison with relevant Authorities where required. aroanextion therewith. A Remove existing sanitary fittings including associated pipework, accessories and ancillates; blocking of service connection where required. Sterilize outlets of appliances with choide of lime, and flush old pipe runs, conduits or chases with cement motar. B Remove existing decircle fittings including associated conduits and ancillate; disconnection of service connection where required. Allow for checking and inspection of wiring and fittings. C MIow a provisional sum of Kenya Shillings One Hundred Thousand only (Kisk, 25,000,00) for any incidental/ unforseen Proparatory Works to be expended as directed by the Project Manager. TEM		<u>Generally</u>				
arcpartemporary disconnection of service and pay all charges in connection therewith. A Remove existing sanitary fittings including associated pipework, accessorias and ancillaries; blocking of service connection where required. Sterilize outlets of appliances with choiride of lime, and flush old pipe runs, conduits or chases with cement motar. B Remove existing electrical fittings including associated conduits and ancillaries; disconnection of service connection where required. Allow for brecking and inspection of wiring and fittings. C Allow a provisional sum of Kenya Shillings One Hundred Thousand only (K4h. 25,000.00) for any incidental/ unforscen Preparatory Works to be expended as directed by the Project Manager. ITEM		Existing Services Installations,				
A Remove existing sanitary fittings including associated pipework, accessories and ancillaries; blocking of service connection where required. Sterilize outlets or chases with cement mottar. ITEM B Remove existing electrical fittings including associated conduits and ancillaries; disconnection of service connection where required. Allow for checking and inspection of wiring and littings. ITEM C Allow a provisional sum of Kenya Shillings One Hundred Thousand only (Kdts. 25,000.00) for any incidental/unforseen Preparatory Works to be expended as directed by the Project ITEM ITEM ITEM ITEM		proper temporary disconnections of service and pay all charges				
accessories and ancillaries; blocking of service connection where required. Sterilize outlets of appliances with chloride of lime, and flush old pipe runs, conduits or chases with cement mottar. ITEM B Remove existing electrical fittings including associated conduits and ancillaries; disconnection of service connection where required. Allow a provisional sum of Kenya Shillings One Hundred Thousand only (Khs, 25,00.00) for any incidental/ unforseen Preparatory Works to be expended as directed by the Project ITEM C Allow a provisional sum of Kenya Shillings One Hundred Thousand only (Khs, 25,00.00) for any incidental/ unforseen Preparatory Works to be expended as directed by the Project ITEM INTEM INTEM INTEM		in connection therewith.				
and ancillaries; disconnection of service connection where required. Allow for checking and inspection of wiring and fittings. C Allow a provisional sum of Kenya Shillings One Hundred Thousand only (Kshz. 25,000.00) for any incidental/ unforseen Preparatory Works to be expended as directed by the Project Manager. TEM	A	accessories and ancillaries; blocking of service connection where required. Sterilize outlets of appliances with chloride of lime,				
Thousand only (Kshs. 25,000.00) for any incidental/ unforseen Preparatory Works to be expended as directed by the Project Manager.	В	and ancillaries; disconnection of service connection where required. Allow for checking and inspection of wiring and	ITEM			
CARRIED TO COLLECTION	С	Thousand only (Kshs. 25,000.00) for any incidental/ unforseen Preparatory Works to be expended as directed by the Project	ITEM			
CARRIED TO COLLECTION						
CARRIED TO COLLECTION						
CARRIED TO COLLECTION						
CARRIED TO COLLECTION						
CARRIED TO COLLECTION						
CARRIED TO COLLECTION						
CARRIED TO COLLECTION						
CARRIED TO COLLECTION						
		CARRIED TO COLLECTION				

ITEM		UNIT	QTY	RATE	KSHS. CTS.
	COLLECTION				
	Brought forward from Bill 2/S1/1				
	Brought forward from Bill 2/S1/2				
	Brought forward from Bill 2/S1/3				
	Brought forward from Bill 2/S1/4				
	Brought forward from Bill 2/S1/5				
	TOTAL				
	PREPARATORY WORKS				
	CARRIED TO SUMMARY OF SECTION NO. 1				
L	И	I	1		l

ITEM		UNIT	QTY	RATE	KSHS. CTS.
	<u>SECTION NO. 1</u>				
	REHABILITATION WORKS				
	ELEMENT NO. 2				
	ROOFING & RAINWATER DISPOSAL				
	(ALL PROVISIONAL)				
	To Existing Shed:				
	Roof Covering				
	IT5 26 gauge prepainted galvanized corrugated iron sheets as MRM or other equal and approved equivalent, with overall width of 1,020mm, effective cover width of 910mm and end laps of 250mm (all measured net): crimped to form curve; fixed to mild steel zed-purlins (m.s.) with and including nails or 8mm dia. corroshield self-tapping screws; with rubber washers and capping; complete with raking cutting as necessary; all fixed in accordance with manufacturer's printed instructions.	SM	60		
	Roof Structure				
В	Prepare and apply 3 coats gloss oil paint as "Crown Paint" or other equal approved equivalent to metal surfaces in approved colour to: Prepared metal surfaces, 300 - 400mm (max.) girth.	LM	1,101		
	Rainwater Goods				
	22 Gauge galvanised mild steel primed and prepainted (m.s) gutters, pipes and fittings				
	250 x 300mm High purpose made box gutters, with and including colas lining, jointed with mastic and bolts and fixed to roof trusses (m.s) with and including approved brackets at 900mm centres, laid to falls to fulbora outlets (m.s).	LM	20		
D	Extra over for closed ends.	NO	1		
E	Extra over for 75mm fulbora outlets.	NO	1		
F	75mm Dia. Pressed steel rainwater down pipe jointed with hemp gasket and cold caulking compound fixed to columns with approved holderbats.	LM	4		
G	Extra over for swanneck.	NO	1		
н	Extra over for shoe.	NO	1		
	Prepare and apply 3 coats gloss oil paint as "Crown Paint" or other equal approved equivalent to metal surfaces in approved colour to:				
J	Metal surfaces, 300 - 400mm (max.) girth.	SM	48		
	CARRIED TO COLLECTION				

ITEM		UNIT	QTY	RATE	KSHS. CTS.
	To Existing Ablution Block:				
	TO EXISTING ADUITON DIOLK.				
	Roof Covering				
A	IT5 26 gauge prepainted galvanized corrugated iron sheets as MRM or other equal and approved equivalent, with overall width of 1,020mm, effective cover width of 910mm and end laps of 250mm (all measured net): crimped to form curve; fixed to mild steel zed-purlins (m.s.) with and including nails or 8mm dia. corroshield self-tapping screws; with rubber washers and capping; complete with raking cutting as necessary; all fixed in accordance with manufacturer's printed instructions.	SM	10		
	Roof Structure				
В	Prepare and apply one coat wood primer, one undercoat and two finishing coats of "Crown' first quality gloss oil paint: Timber Fascia/barge boards, 200 - 300 mm girth. Rainwater Goods	LM	41		
	22 Gauge galvanised mild steel primed and prepainted (m.s) gutters, pipes and fittings 250 x 300mm High purpose made box gutters, with and including colas lining, jointed with mastic and bolts and				
	fixed to fascia boards with and including approved brackets at 900mm centres, laid to falls to fulbora outlets (m.s).	LM	-		
D	Extra over for closed ends.	NO	-		
E	Extra over for 75mm fulbora outlets.	NO	-		
F	75mm Dia. Pressed steel rainwater down pipe jointed with hemp gasket and cold caulking compound fixed to columns with approved holderbats.	LM	-		
G	Extra over for swanneck.	NO	-		
н	Extra over for shoe.	NO	-		
J	Prepare and apply 3 coats gloss oil paint as "Crown Paint" or other equal approved equivalent to metal surfaces in approved colour to: Metal surfaces, 300 - 400mm (max.) girth.	SM	-		
	CARRIED TO COLLECTION				

To Existing Office Block:Image: Construct of the sector of th	
Roof Covering.IT5 26 gauge prepainted galvanized corrugated iron sheets as MRM or other equal and approved equivalent, with overall width of 1,020mm, effective cover width of 910mm and end laps of 250mm (all measured net): crimped to form curve; fixed to mild steel zed-purlins (m.s.) with and including nails or 8mm dia. corroshield self-tapping screws; with rubber washers and capping; complete with raking cutting as necessary; all fixed in accordance with manufacturer's printed instructions.SM10BRoof Structure Prepare and apply one coat wood primer, one undercoat and two finishing coats of "Crown' first quality gloss oil paint: Timber Fascia/barge boards, 200 - 300 mm girth.LM36BZa Gauge galvanised mild steel primed and prepainted (m.s) gutters, pipes and fittingsLM36	
AIT5 26 gauge prepainted galvanized corrugated iron sheets as MRM or other equal and approved equivalent, with overall width of 1,020mm, effective cover width of 910mm and end laps of 250mm (all measured net): crimped to form curve; fixed to mild steel zed-purlins (m.s.) with and including nails or 8mm dia. corroshield self-tapping screws; with rubber washers and capping; complete with raking cutting as necessary; all fixed in accordance with manufacturer's printed instructions.SM10BRoof Structure Prepare and apply one coat wood primer, one undercoat and two finishing coats of "Crown" first quality gloss oil paint: Timber Fascia/barge boards, 200 - 300 mm girth.LM36B22 Gauge galvanised mild steel primed and prepainted (m.s) gutters, pipes and fittings22 Gauge galvanised mild steel primed and prepainted (m.s)LM	
MRM or other equal and approved equivalent, with overall width of 1,020mm, effective cover width of 910mm and end laps of 250mm (all measured net): crimped to form curve; fixed to mild steel zed-purlins (m.s.) with and including nails or 8mm dia. corroshield self-tapping screws; with rubber washers and capping; complete with raking cutting as necessary; all fixed in accordance with manufacturer's printed instructions. Roof Structure Prepare and apply one coat wood primer, one undercoat and two finishing coats of "Crown' first quality gloss oil paint: B Timber Fascia/barge boards, 200 - 300 mm girth. LM 36 Rainwater Goods 22 Gauge galvanised mild steel primed and prepainted (m.s) gutters, pipes and fittings	
Prepare and apply one coat wood primer, one undercoat and two finishing coats of "Crown' first quality gloss oil paint: LM 36 B Timber Fascia/barge boards, 200 - 300 mm girth. LM 36 Rainwater Goods 22 Gauge galvanised mild steel primed and prepainted (m.s) gutters, pipes and fittings Image: Comparison of the section o	
two finishing coats of "Crown' first quality gloss oil paint: LM 36 B Timber Fascia/barge boards, 200 - 300 mm girth. LM 36 Rainwater Goods 22 Gauge galvanised mild steel primed and prepainted (m.s) gutters, pipes and fittings LM LM	
two finishing coats of "Crown' first quality gloss oil paint: LM B Timber Fascia/barge boards, 200 - 300 mm girth. LM B Rainwater Goods LM 22 Gauge galvanised mild steel primed and prepainted (m.s) LM gutters, pipes and fittings LM	
Rainwater Goods 22 Gauge galvanised mild steel primed and prepainted (m.s) gutters, pipes and fittings	
22 Gauge galvanised mild steel primed and prepainted (m.s) gutters, pipes and fittings	
gutters, pipes and fittings	
including colas lining, jointed with mastic and bolts and fixed to fascia boards with and including approved LM - brackets at 900mm centres, laid to falls to fulbora outlets (m.s).	
D Extra over for closed ends. NO -	
E Extra over for 75mm fulbora outlets. NO -	
F 75mm Dia. Pressed steel rainwater down pipe jointed with hemp gasket and cold caulking compound fixed to columns LM - with approved holderbats.	
G Extra over for swanneck. NO -	
H Extra over for shoe. NO -	
Prepare and apply 3 coats gloss oil paint as "Crown Paint" or other equal approved equivalent to metal surfaces in approved colour to:	
J Metal surfaces, 300 - 400mm (max.) girth. SM -	
CARRIED TO COLLECTION	

ITEM		UNIT	QTY	RATE	KSHS.	CTS.
	COLLECTION					
	Brought forward from Bill 2/S1/7					
	Brought forward from Bill 2/S1/8					
	Brought forward from Bill 2/S1/9					
	TOTAL					
	ROOFING & RAINWATER DISPOSAL					

SECTION NO.1 ABLUTION BLOCK ELEMENT NO. 3 VINDOWS (ALL PROVISIONAL) - TO Existing Ablution Block: - (ALL PROVISIONAL) - Ditto, obscure. SM Ditto, obscure. SM To Existing Office Block: - and approved equivalent:: - C To metal surfaces; both sides measured flat. SM Ditto, obscure. SM ID Provide equivalent:: C To metal surfaces; both sides measured flat. E Ditto, obscure. SM Three coats first quality gloss oil paint to Crown Paints or equal. and approved equivalent: F To metal surfaces; both sides measured flat. SM F To metal surfaces; both sides measured flat. SM II	SHS. CTS.	RATE KS	QTY	UNIT		ITEM
ABLUTION BLOCKImage: ABLUTION BLOCK<					SECTION NO. 1	
ELEMENT NO. 3Image: Second						
WINDOWS (ALL PROVISIONAL)IITo Existing Ablution Block:Glazing Provide sizes as per detail x 5 mm thick clear glass unit complete with rubber gasket and rubber beadings all round.SMBDitto, obscure.SMBDitto, obscure.SMCThree coats first quality gloss oil paint to Crown Paints or equal and approved equivalent:- To metal surfaces; both sides measured flat.SMCGlazing Provide sizes as per detail x 5 mm thick clear glass unit complete with rubber gasket and rubber beadings all round.SMBDitto, obscure.SM222CTo Existing Office Block: complete with rubber gasket and rubber beadings all round.SMCGlazing Provide sizes as per detail x 5 mm thick clear glass unit complete with rubber gasket and rubber beadings all round.SMEDitto, obscure.SMAFDitto, obscure.SMAThree coats first quality gloss oil paint to Crown Paints or equal and approved equivalent:-SMFDitto, obscure.SMAAFDitto, obscure.SMAAFDitto, obscure.SMAAFDitto, obscure.SMAABDitto, obscure.SMBDitto, obscure.SMBDitto, obscure.SMBDitto, obscure.SMBDitto, obscure.SMBDitto, obscure.SMB					ABLUTION BLOCK	
Image: ALL PROVISIONAL) Image: All provide sizes as per detail x 5 mm thick clear glass unit complete with rubber gasket and rubber beadings all round. SM Image: All provide sizes as per detail x 5 mm thick clear glass unit complete with rubber gasket and rubber beadings all round. SM Image: Block: SM SM Image: Block: SM A8 Image: Ditto, obscure. SM SM Image: Ditto, obscure. SM 22 Image: Ditto provide equivalent:- To metal surfaces; both sides measured flat. SM Image: Ditto, obscure. SM 22 Image: Ditto provide sizes as per detail x 5 mm thick clear glass unit complete with rubber gasket and rubber beadings all round. SM Image: Ditto, obscure. SM Image: Ditto, obscure. SM Image: Ditto, obscure. SM Image: Ditto, obscure. SM Image: Ditto, obscure. SM Image: Ditto, obscure. SM Image: Ditto, obscure. SM					ELEMENT NO. 3	
Image: Non-Section Constraints of the section Constraints o					WINDOWS	
AGlazing Provide sizes as per detail x 5 mm thick clear glass unit complete with rubber gasket and rubber beadings all round.SM-BDitto, obscure.SM8CThree coats first quality gloss oil paint to Crown Paints or equal and approved equivalent:- To metal surfaces; both sides measured flat.SM22DGlazing Provide sizes as per detail x 5 mm thick clear glass unit complete with rubber gasket and rubber beadings all round.SM22DGlazing Provide sizes as per detail x 5 mm thick clear glass unit complete with rubber gasket and rubber beadings all round.SM-EDitto, obscure.SM4Three coats first quality gloss oil paint to Crown Paints or equal and approved equivalent:-SM4					(ALL PROVISIONAL)	
AProvide sizes as per detail x 5 mm thick clear glass unit complete with rubber gasket and rubber beadings all round.SM-BDitto, obscure.SM8CThree coats first quality gloss oil paint to Crown Paints or equal and approved equivalent:- To metal surfaces; both sides measured flat.SM22CTo Existing Office Block: Glazing Provide sizes as per detail x 5 mm thick clear glass unit complete with rubber gasket and rubber beadings all round.SM-EDitto, obscure.SMAThree coats first quality gloss oil paint to Crown Paints or equal and approved equivalent:-SM22					To Existing Ablution Block:	
Three coats first quality gloss oil paint to Crown Paints or equal and approved equivalent:- To metal surfaces; both sides measured flat.SM22To Existing Office Block:Image: Complete Block:SMImage: Complete Block:DGlazing Provide sizes as per detail x 5 mm thick clear glass unit complete with rubber gasket and rubber beadings all round.SM-EDitto, obscure.SM4Three coats first quality gloss oil paint to Crown Paints or equal and approved equivalent:-SM4			-	SM	Provide sizes as per detail x 5 mm thick clear glass unit	A
Three coats first quality gloss oil paint to Crown Paints or equal and approved equivalent:- To metal surfaces; both sides measured flat.SM22To Existing Office Block:Image: Complete Block:SMImage: Complete Block:DGlazing Provide sizes as per detail x 5 mm thick clear glass unit complete with rubber gasket and rubber beadings all round.SM-EDitto, obscure.SM4Three coats first quality gloss oil paint to Crown Paints or equal and approved equivalent:-SM4			8	SM	Ditto, obscure.	В
And approved equivalent:- To metal surfaces; both sides measured flat.SM22To Existing Office Block:-Blazing Provide sizes as per detail x 5 mm thick clear glass unit complete with rubber gasket and rubber beadings all round.SMEDitto, obscure.SMThree coats first quality gloss oil paint to Crown Paints or equal and approved equivalent:-SM						
To Existing Office Block: Image: Complexity of the sizes as per detail x 5 mm thick clear glass unit complete with rubber gasket and rubber beadings all round. SM - E Ditto, obscure. SM 4 Three coats first quality gloss oil paint to Crown Paints or equal and approved equivalent:- SM 4					and approved equivalent:-	
Glazing D Glazing Provide sizes as per detail x 5 mm thick clear glass unit SM complete with rubber gasket and rubber beadings all round. SM E Ditto, obscure. Three coats first quality gloss oil paint to Crown Paints or equal and approved equivalent:- SM			22	SM	To metal surfaces; both sides measured flat.	С
D Provide sizes as per detail x 5 mm thick clear glass unit complete with rubber gasket and rubber beadings all round. SM - E Ditto, obscure. SM 4 Three coats first quality gloss oil paint to Crown Paints or equal and approved equivalent:- SM 4					To Existing Office Block:	
complete with rubber gasket and rubber beadings all round. SM - E Ditto, obscure. SM 4 Three coats first quality gloss oil paint to Crown Paints or equal and approved equivalent:- SM 4						
Three coats first quality gloss oil paint to Crown Paints or equal and approved equivalent:-			-	SM		D
and approved equivalent:-			4	SM	Ditto, obscure.	E
and approved equivalent:-					Three coats first quality gloss oil paint to Crown Paints or equal.	
			15	CM.	and approved equivalent:-	-
			15	2101	To metal surfaces, both sides measured hat.	г
TOTAL					ΤΟΤΑΙ	
WINDOWS						
CARRIED TO SUMMARY OF SECTION NO. 1					CARRIED TO SUMMARY OF SECTION NO. 1	

	SECTION NO. 1 ABLUTION BLOCK ELEMENT NO. 4 DOORS (ALL PROVISIONAL) To Existing Ablution Block: Mild Steel Doors			
	ABLUTION BLOCK ELEMENT NO. 4 DOORS (ALL PROVISIONAL) To Existing Ablution Block:			
	ELEMENT NO. 4 DOORS (ALL PROVISIONAL) To Existing Ablution Block:			
	DOORS (ALL PROVISIONAL) To Existing Ablution Block:			
	(ALL PROVISIONAL) To Existing Ablution Block:			
	To Existing Ablution Block:			
	Mild Steel Doors			
	Three coats first quality gloss oil paint to Crown Paints or equal and approved:-			
	To doors; both sides measured flat.	SM	18	
В	Ditto, 100 - 200mm girth.	LM	23	
	Timber doors			
	Prepare surfaces: apply three coats first quality gloss oil paint or			
	<u>other equal approved to:</u> General timber surfaces.	SM	36	
D	Ditto: 100mm - 200 mm girth.	LM	56	
	Not exceeding 100 mm girth.	LM	69	
Ľ	Not exceeding 100 min girth.	LIVI	09	
	To Existing Office Block:			
	Mild Steel Doors			
	Three coats first quality gloss oil paint to Crown Paints or equal			
	<u>and approved:-</u> To doors; both sides measured flat.	SM	18	
G	Ditto, 100 - 200mm girth.	LM	23	
	Timber doors			
	Prepare surfaces: apply three coats first quality gloss oil paint or			
	other equal approved to:	C M		
	General timber surfaces.	SM	-	
J	Ditto: 100mm - 200 mm girth.	LM	-	
к	Not exceeding 100 mm girth.	LM	-	
	TOTAL			
	DOORS			

ITEM		UNIT	QTY	RATE	KSHS. CTS.
	SECTION NO. 1				
	REHABILITATION WORKS				
	<u>ELEMENT NO. 5</u>				
	FINISHES				
	(ALL PROVISIONAL)				
	To Existing Shed:				
	Floor Finishes				
A	Screed: cement and sand (1:4) on concrete: Power float finished To prepared surfaces; 50mm Thick screed with approved integral dust proofing and concrete hardener additives; laid on concrete surface bed a.b.d to falls and cross falls; power floated finish, with and including all labours of floating and finishing.	SM	480		
	MS Superstructure Paintworks				
	Prepare and apply 3 coats gloss oil paint as "Crown Paint" or other equal approved equivalent to metal surfaces in approved colour to:				
	Metal surfaces, 300 - 400mm (max.) girth.	LM	176		
	CARRIED TO COLLECTION				

		UNIT	QTY	RATE	KSHS. CTS.
	To Existing Ablution Block:				
	Floor Finishes				
	Screed: cement and sand (1:4) on concrete: wood floated.				
	32mm Thick screed with approved integral dust proofing				
	additive; laid to falls and cross falls, wood float finished; to receive terrazzo finish (m.s).	SM	59		
r	receive terrazzo imism (m.s).				
	<u>Terrazzo Paving</u> 15mm Thick insitu terrazzo paving which chippings of colours				
	approved by the Project Manager and to Project Manager's	SM	59		
c	design and patterns on screeded bed (m.s.)				
C 1	100 x 20mm Thick terrazzo skirting.	LM	99		
D		LM	248		
		LIVI	240		
	Wall Finishes				
	Internal wall finishes				
(Ceramic wall tiles to regular pattern bedded and jointed in				
	cement mortar (1:4). Grouting joints with matching colour				
	<u>cement</u> 300 x 600 x 6mm non-slip ceramic tiles to prepared surfaces.	SM	124		
	Prepare surfaces and apply three coats silk vinyl emulsion paint of approved colour as 'Crown Paints' or similar approved				
	equivalent to:				
FF	Prepared surfaces.	SM	62		
<u>E</u>	External wall finishes				
F	Painting and decoration				
	Prepare and apply three coats of exterior quality emulsion	CM.	15		
	permacote paint with Teflon as "Crown Paints" or equal and approved equivalent; to existing surfaces.	SM	15		
	Ceiling				
	Gypsum Ceiling				
H S	9mm Thick gypsum ceiling edged with approved scrim joint				
	filler, fixed at specified centres to and including steel	SM	59		
	hangers/25x25 timber eggcrate framework to Archiect's approval with and including approved screws. Ceiling height as	2101	39		
	per Architectural sections.				
JE	Ex. 75 x 75 mm Gypsum cornice, moulded.	LM	99		
	Prepare surfaces, apply three coats silk vinyl emulsion paint as				
	"Crown Paint" or other equal and approved equivalent: to	CM	50		
К	Gypsum surfaces.	SM	59		
L	Ditto, 100-200mm girth.	LM	99		
	CARRIED TO COLLECTION				
├ ─- [*]					

ITEM		UNIT	QTY	RATE	KSHS. CTS.
	To Existing Office Block:				
	Floor Finishes				
	Screed: cement and sand (1:4) on concrete: wood floated. 32mm Thick screed with approved integral dust proofing additive; laid to falls and cross falls, wood float finished; to receive terrazzo finish (m.s).	SM	65		
В	Terrazzo Paving 15mm Thick insitu terrazzo paving which chippings of colours approved by the Project Manager and to Project Manager's design and patterns on screeded bed (m.s.)	SM	65		
С	100 x 20mm Thick terrazzo skirting.	LM	58		
D	 32 x 3 mm Plastic dividing strips to Project Manager's design.	LM	73		
	Wall Finishes				
	Internal wall finishes				
	Ceramic wall tiles to regular pattern bedded and jointed in cement mortar (1:4). Grouting joints with matching colour.				
E	<u>cement</u> 300 x 600 x 6mm non-slip ceramic tiles to prepared surfaces.	SM	-		
	Prepare surfaces and apply three coats silk vinyl emulsion paint of approved colour as 'Crown Paints' or similar approved				
	<u>equivalent to:</u> Prepared surfaces.	SM	142		
	External wall finishes				
G	Painting and decoration Prepare and apply three coats of exterior quality emulsion permacote paint with Teflon as "Crown Paints" or equal and approved equivalent; to existing surfaces.	SM	15		
	<u>Ceiling</u>				
н	Gypsum Ceiling 9mm Thick gypsum ceiling edged with approved scrim joint filler,fixed at specified centres to and including steel hangers/25x25 timber eggcrate framework to Archiect's approval with and including approved screws. Ceiling height as per Architectural sections.	SM	65		
J	Ex. 75 x 75 mm Gypsum cornice, moulded.	LM	58		
к	Prepare surfaces, apply three coats silk vinyl emulsion paint as "Crown Paint" or other equal and approved equivalent: to Gypsum surfaces.	SM	65		
ĸ	laypsum suffaces.	3171	05		
L	Ditto, 100-200mm girth.	LM	58		
	CARRIED TO COLLECTION				

ITEM		UNIT	QTY	RATE	KSHS. CTS.
	To Existing Waste Collection Cubicle:				
	Floor Finishes				
А	Screed: cement and sand (1:4) on concrete: Power float finished To prepared surfaces; 50mm Thick screed with approved integral dust proofing and concrete hardener additives; laid on concrete surface bed a.b.d to falls and cross falls; power floated finish, with and including all labours of floating and finishing.	SM	25		
	Wall Finishes				
	Internal wall finishes				
В	Plaster; 9mm first coat of cement, lime putty and sand (1:2:9); 4mm second coat of cement lime putty and sand (1:1:6); wood floated 12mm Thick to concrete (maconny curfaces	SM	67		
Б	13mm Thick to concrete/ masonry surfaces.	21/1	67		
	CARRIED TO COLLECTION				

В	COLLECTION Brought forward from Bill 2/S1/13 Brought forward from Bill 2/S1/14		
В	Brought forward from Bill 2/S1/13 Brought forward from Bill 2/S1/14		
В	Brought forward from Bill 2/S1/13 Brought forward from Bill 2/S1/14		
В	rought forward from Bill 2/S1/14		
В	rought forward from Bill 2/S1/14		
В			
В			1
В			
	rought forward from Bill 2/S1/15		
	Brought forward from Bill 2/S1/15		
В			
В			
	rought forward from Bill 2/S1/16		
	-		
	OTAL		
C	ARRIED TO SUMMARY OF SECTION NO. 1		

ITEM		UNIT QTY	RATE	KSHS.	CTS.
	SECTION NO. 1				
	REHABILITATION WORKS				
	SECTION SUMMARY				
	ELEMENT				
1	PREPARATORY WORKS	:			
2	ROOFING & RAINWATER DISPOSAL	:			
3	WINDOWS	:			
4	DOORS	:			
5	FINISHES	:			
	TOTAL				
	CARRIED TO SUMMARY OF BILL 2				

ABLUTION BLOCK

BILL 2; SECTION NO. 3:

ITEM		UNIT	QTY	RATE	KSHS. CTS.
	SECTION NO. 3				
	ABLUTION BLOCK				
	<u>ELEMENT NO. 1</u>				
	<u>SUBSTRUCTURES</u>				
	(ALL PROVISIONAL)				
А	Site Clearance Clear site of all vegetation including small trees, scrubs and bushes; grub up roots; load and cart away material to spoil.	SM	109		
	<u>Excavation</u> Oversite excavation to reduce levels; average depth of 200mm.	SM	109		
	Bulk excavation in red cotton soil: depth not exceeding 1.50m commmencing from stripped level.	СМ	-		
	Excavate trenches for strip foundation: depth not exceeding 1.50m commencing from stripped level.	СМ	47		
E	Excavate pits for column bases: ditto.	СМ	27		
F	<u>Rock excavation</u> Extra over all excavation for breaking up rock irrespective of class of rock.	СМ	19		
G	<u>Return, fill and ram</u> Approved fillings around columns and sub-walls: backfill, water and compact in 150 mm layers; selected excavated materials.	СМ	46		
н	<u>Removal of surplus materials</u> Remove surplus excavated spoil from site to a place approved by the local authority.	СМ	52		
J	Plunking and strutting Allow for upholding and supporting sides of excavations including any necessary plunking and strutting.	ITEM			
К	<u>Disposal of Water</u> Remove stagnant water and maintain all substructural works free from water by any means necessary including pumping, baling, etc.	ITEM			
	<u>Mass concrete class 15: in</u> 50mm Thick blinding under column bases.	SM	18		
М	Ditto under strip foundation.	SM	32		
	CARRIED TO COLLECTION				

ITEM		UNIT	QTY	RATE	KSHS. CTS.
А	<u>Vibrated reinforced concrete class 25/20 in:-</u> Column bases.	СМ	6		
В	Columns.	СМ	1		
С	Strip foundation footing.	СМ	7		
D	150mm Thick floor slab.	SM	59		
	Bar reinforcement: High tensile reinforcement to BS. 4461 including cutting, bending, overlaps, spacer blocks and tying stirrups:				
E	Assorted.	KG	599		
F	<u>Sawn formwork: to</u> Sides: column bases.	SM	15		
G	Sides: columns.	SM	9		
н	Sides: strip footing.	SM	21		
J	Edges: floor slab, 75 - 150mm wide	LM	32		
К	BRC Fabric mesh reinforcement Ref. A142 laid in concrete surface bed with minimum 150mm side and end laps (measured nett - no allowances made for laps; including bends tying wire and distance blocks) - Allow for laps and connection to existing mesh reinforcement. To floor slab.	SM	59		
L	Approved load bearing square shaped natural stones from approved quarry minimum crushing strength 7.5 N/mm2, medium chisel dressed on both sides, built to courses in cement/ sand (1:3) mortar; as described in:- 200mm Thick walling.	SM	76		
М	<u>Hardcore</u> 300mm Thick hardcore filling in making up levels; laid, well levelled and compacted in 150 mm thick (maximum) layers.	SM	48		
Ν	<u>Blinding</u> 50mm Thick approved quality murram blinding to surfaces of hardcore, rolled smooth.	SM	48		
	Anti-termite treatment Termidor 25EC Anti-termite chemical treatment, or other equal and approved anti-termite insecticide: applied by approved professional pest control specialist: applied strictly in accordance with the manufacturer's instructions: 10 year guarantee.	SM	48		
	<u>Damp Proof Membrane</u> 1000 Gauge polythene sheet damp proofing membrane laid over hardcore bed, laid in minimum 150mm side laps; (measured nett - no allowances made for laps) - Allow for laps.	SM	59		
	CARRIED TO COLLECTION				

ITEM		UNIT	QTY	RATE	KSHS. CTS.
A	<u>Plinth Finish</u> 16mm Thick cement/sand (1:3) render to plinth; wood float finish.	SM	10		
В	Approved bituminous paint to rendered plinths.	SM	10		
С	Precast Concrete Slabs 600 x 600 x 80 mm Thick precast concrete paving slabs square patterns pointed in cement/sand (1:4) mortar and bedded on 50 mm sand bed on and including hardcore bed.	SM	44		
	CARRIED TO COLLECTION				
	COLLECTION				
	Brought forward from Bill 2/S3/1				
	Brought forward from Bill 2/S3/2				
	Brought down from above				
 					
	SUBSTRUCTURES				
	CARRIED TO SUMMARY OF SECTION NO. 3				

ITEM		UNIT	QTY	RATE	KSHS. CTS.
	SECTION NO. 3				
	ABLUTION BLOCK				
	ELEMENT NO. 2				
	<u>SUPERSTRUCTURES</u>				
	Reinforced Concrete Superstructures				
	<u>Sawn formwork: to</u>				
А	Sides and soffits: beams.	SM	53		
В	Sides: columns.	SM	18		
	Bar reinforcement: High tensile reinforcement to BS. 4461				
	including cutting bending overlaps spacer blocks and tying stirrups				
	Assorted.	KG	588		
	<u>Vibrated reinforced concrete class 25/20 in:-</u>				
	Ring beams.	СМ	4		
E	Columns.	СМ	1		
		1			
		1			
	TOTAL	1			
	SUPERSTRUCTURES				
	CARRIED TO SUMMARY OF SECTION NO. 3				

ITEM		UNIT	QTY	RATE	KSHS. CTS.
	SECTION NO. 3				
	ABLUTION BLOCK				
	ELEMENT NO. 3				
	WALLING				
A	Approved load bearing square shaped natural stones from approved quarry, machine cut on both sides, built to courses in cement/ sand (1:3) mortar; complete with fair raking cutting to top of wall and labour and materials in eaves filling: including_ reinforcing with 20 gauge galvanised mild steel butterfly tie hoop iron at every alternate course for walling less than 200mm thick; as described in:- 200mm Thick walling. Externally.	SM	58		
В	Ditto, Internally.	SM	31		
С	150mm Thick walling. Internally.	SM	33		
D	Hessian based bituminous felt 3 ply membrane damp proof course or other equal approved damp-proof course; laid on and including cement and sand (1:4) mortar:- 200 mm Wide.	LM	47		
E	150 mm Wide.	LM	20		
	TOTAL				
	WALLING				
	CARRIED TO SUMMARY OF SECTION NO. 3				

ITEM		UNIT	QTY	RATE	KSHS. CTS.
	SECTION NO. 3				
	ABLUTION BLOCK				
	<u>ELEMENT NO. 4</u>				
	ROOFING & RAINWATER DISPOSAL				
	(ALL PROVISIONAL)				
	Roof Covering				
А	IT5 26 gauge prepainted galvanized corrugated iron sheets with overall width of 1,020mm, effective cover width of 910mm and end laps of 250mm (all measured net): fixed to mild steel zed- purlins (m.s.) with and including nails or 8mm dia. corroshield self-tapping screws; with rubber washers and capping; complete with raking cutting as necessary; all fixed in accordance with manufacturer's printed instructions.	SM	73		
В	Ridge /hip cover accessory in IT5 profile 26 gauge; fixed in accordance with manufacturer's printed instructions.	LM	16		
с	Flashing accessory ditto, to valleys.	LM	11		
	Roof Structure				
	Sawn cypress second grade; pressure impregnated; hoisted to a height of approx. 2,700 mm above ground level; all nails, hoop iron, splice plates and other jointing accessories: treated with approved preservative; in trusses to structural engineer's				
D	<u>approval:</u> 100 x 50 mm Rafters.	LM	111		
E	100 x 50 mm Tie beam or Joist.	LM	89		
F	100 x 50 mm King post.	LM	22		
G	75 x 50mm Struts/ ties.	LM	122		
	Independent members				
н	100 x 50mm Purlins.	LM	214		
J	100 x 50mm Ridge/hip board.	LM	16		
К	Ditto Common Rafters.	LM	111		
L	Ditto, Valley rafters.	LM	11		
М	100 x 50 mm Wall plate on and including cement and sand (1:4) bed; plugged and fixed to concrete ring beam with and including 24 gauge hoop iron lapped over and nailed to wall plate and 100 mm dia. x 150 mm long mild steel fish tailed bolts at 1200mm c/c.	LM	67		
	CARRIED TO COLLECTION				

ITEM		UNIT	QTY	RATE	KSHS. CTS.
	<u>Wrot cypress; knot primed and stopped; fixed to trusses</u> 25 x 225mm Wide fascia/barge boards.	LM	41		
	Prepare and apply one coat wood primer, one undercoat and				
	two finishing coats of "Crown' first quality gloss oil paint:				
В	Fascia/barge boards, 200 - 300 mm girth.	LM	41		
	Rainwater Goods				
	14 Gauge galvanised mild steel primed and prepainted (m.s) gutters, pipes and fittings				
	250 x 300mm High purpose made box gutters, with and				
	including colas lining, jointed with mastic and bolts and				
	fixed to fascia boards (m.s) with and including approved	LM	16		
	brackets at 900mm centres, laid to falls to fulbora outlets				
	(m.s).				
D	Extra over for closed ends.	NO	4		
E	Extra over for 75mm fulbora outlets.	NO	4		
		110	-		
	75mm Dia. Pressed steel rainwater down pipe jointed with				
	hemp gasket and cold caulking compound fixed to columns with approved holderbats.	LM	11		
G	Extra over for swanneck.	NO	4		
н	Extra over for shoe.	NO	4		
	Prepare and apply 3 coats gloss oil paint as "Crown Paint" or				
	other equal approved equivalent to metal surfaces in approved colour to:				
J	Metal surfaces, generally.	SM	11		
	In wrot cypress				
	20mm Thick T&G boarding in 75mm widths to eaves on and				
	including 50 x 50mm sawn treated cypress brandering at	SM	25		
	600mm c/c and 75 x 50mm timber brackets at 1800mm centres.	2101	25		
	25mm Wrot cypress quadrant, bedded, plugged and fixed to wall/fascia at junction with T&G boarding (m.s).	LM	41		
	Prepare and apply three coats premium quality clear varnish				
	from an approved manufacturer				
М	Timber surfaces.	SM	25		
Ν	Ditto, 0-100mm girth.	LM	41		
	CARRIED TO COLLECTION				

1	UNIT	QTY	RATE	KSHS. CTS
COLLECTION				
Brought forward from Bill 2/S3/6				
Brought forward from Bill 2/S3/7				
TOTAL				
ROOFING & RAINWATER DISPOSAL			1	

ITEM		UNIT	QTY	RATE	KSHS. CTS.
	SECTION NO. 3				
	ABLUTION BLOCK				
	ELEMENT NO. 5				
	<u>WINDOWS</u>				
	Window moulds/ cill in cement sand 1:4 mix; cill fair faced, twice throated, twice weathered:	-			
А	100 x 50 mm Thick.	LM	11		
	Prepare surfaces, apply three coats 'Crown Solo' vinyl emulsion				
В	<u>paint or other equal approved equivalent: to</u> Concrete surfaces.	LM	11		
	Purpose made mild steel metal casement windows; comprising 25 x 25 x 3 mm Z-sections mullions and transoms, 50mm dia. x. 3mm thick mild steel louvres welded to and including 50 x 50 x 2mm mild steel frames at specified centres; all neatly cut, bent and welded to pattern; complete with brass fixing lugs, stay				
	bars, fasteners and all other ironmongery, and with permanent. vents with 3-ply mosquito gauze at the top; with one coat red oxide primer: build into masonry including bedding frames in cement and sand (1:3) mortar and pointing in mastic all round:				
С	Window overall size 2,100mm x 900mm high; to Project Manager's detail.	NO	2		
D	Ditto size 1,200mm x 900mm high; ditto.	NO	3		
E	Ditto size 1,200mm x 1,500mm high; ditto.	NO	2		
F	<u>Glazing</u> Provide sizes as per detail x 5 mm thick clear glass unit complete with rubber gasket and rubber beadings all round.	SM	4		
G	Ditto, obscure.	SM	8		
Н	<u>Three coats first quality gloss oil paint to Crown Paints or equal</u> <u>and approved equivalent:-</u> To metal surfaces; both sides measured flat.	SM	22		
	TOTAL				
	WINDOWS				
	CARRIED TO SUMMARY OF SECTION NO. 3				

ITEM		UNIT	QTY	RATE	KSHS. CTS.
	SECTION NO. 3				
	ABLUTION BLOCK				
	<u>ELEMENT NO. 6</u>				
	<u>DOORS</u>				
	Mild Steel Doors				
	Mild steel door overall size 2,000 x 2,100 mm high; with 2no.				
	equal openable leaves: each leaf comprising 50mm dia. x 3mm thick mild steel louvres welded to and including 50 x 50 x 2mm				
	mild steel frames at specified centres; all neatly cut, bent and				
	welded to pattern; with one coat red oxide primer and including fixing to and making good masonry/ concrete surfaces; to				
	Project Manager's detail				
A	Door overall size 900 x 2,400 mm high ; to Project Manager's detail. Externally.	NO	4		
	In mild steel				
В	50 x 50 x 2mm RHS frame bedded in masonry/ concrete surfaces.	LM	23		
	Three coats first quality gloss oil paint to Crown Paints or equal				
C	<u>and approved:-</u> To doors; both sides measured flat.	SM	18		
С	To doors, both sides measured hat.	2101	10		
D	Ditto, 100 - 200mm girth.	LM	23		
	Supply and fix: 'UNION' or other equal approved ironmongery:				
	matching screws: locks to include a set of 3 keys: available from their authorised local dealers; to Project Manager's approval; welded to frame.				
E	100mm Soldered mild steel washered hinges.	PRS	1.5		
F	Union master keyed cylinder lock.	NO	1		
G	Stainless steel lever handles.	NO	2		
	Timber doors				
Н	45mm Thick solid core ordinary flush door overall size 900 x 2,400mm high: to Project Manager's detail.	NO	8		
J	Ditto, overall size 1,200 x 2,400mm high: to Project Manager's detail.	NO	1		
	In wrot cypress, prime grade				
к	Ex. 120 x 25mm moulded frames.	LM	47		
L	Ex. 75 x 25mm moulded architrave.	LM	47		
М	Ex. 100 x 25mm transomes.	LM	9		
Ν	Ex. 25 x 25mm beading to glazing (m.s).	LM	23		
	CARRIED TO COLLECTION				

ITEM		UNIT	QTY	RATE	KSHS. CTS.
	Durana and annu case set of all minium word miner hafers				
	Prepare and apply one coat of aluminium wood primer before fixing: to back of wood				
А	Over 100 but not exceeding 200 mm girth.	LM	47		
В	Not exceeding 100 mm girth.	LM	47		
	Prepare surfaces: apply three coats first quality gloss oil paint or				
	other equal approved to:				
С	General timber surfaces.	SM	36		
D	Ditta: 100mm 200 mm sinth	LM	56		
D	Ditto: 100mm - 200 mm girth.	LIVI	20		
E	Not exceeding 100 mm girth.	LM	69		
F	<u>Glazing</u> Provide sizes as per detail x 5 mm thick clear glass unit to				
'	timber glazing beads (m.s).	SM	3		
	Supply and fix: 'UNION' or other equal approved ironmongery:				
	matching screws: locks to include a set of 3 keys: available from				
	their authorised local dealers; to Project Manager's approval;				
G	<u>welded to frame.</u> 100mm Brass butt hinges.	PRS	13.5		
0	loonin blass batt ninges.		1010		
Н	Indicator lock "Vacant/Engaged".	NO	9		
		NO	10		
J	Door handles.	NO	18		
К	Rubber door stop (floor/ wall mounted).	NO	9		
	CARRIED TO COLLECTION				
	COLLECTION				
	Brought forward from Bill 1(C)/S4/9				
	Brought down from above				
	TOTAL DOORS				
	CARRIED TO SUMMARY OF SECTION NO. 3				
L	0	I	1		1

ITEM		UNIT	QTY	RATE	KSHS. CTS.
	SECTION NO. 3				
	ABLUTION BLOCK				
	ELEMENT NO. 7				
	<u>FINISHES</u>				
	Floor Finishes				
A	Screed: cement and sand (1:4) on concrete: wood floated. 32mm Thick screed with approved integral dust proofing additive; laid to falls and cross falls, wood float finished; to receive terrazzo finish (m.s).	SM	59		
В	<u>Terrazzo Paving</u> 15mm Thick insitu terrazzo paving which chippings of colours approved by the Project Manager and to Project Manager's	SM	59		
	design and patterns on screeded bed (m.s.)				
С	100 x 20mm Thick terrazzo skirting.	LM	99		
D	32 x 3 mm Plastic dividing strips to Project Manager's design.	LM	248		
	Wall Finishes				
	Internal wall finishes				
	Plaster; 9mm first coat of cement, lime putty and sand (1:2:9); 4mm second coat of cement lime putty and sand (1:1:6); wood floated				
Е	13mm Thick to concrete/ masonry surfaces.	SM	124		
F	<u>Backing; cement and sand 1:4 with approved integral dust</u> proofing additive wood floated. 15mm Thick to receive ceramic tiles.	SM	62		
	Ceramic wall tiles to regular pattern bedded and jointed in cement mortar (1:4). Grouting joints with matching colour				
G	<u>cement</u> 300 x 600 x 6mm non-slip ceramic tiles to plastered surfaces.	SM	62		
	Prepare surfaces and apply three coats silk vinyl emulsion paint of approved colour as 'Crown Paints' or similar approved equivalent to:				
н	Plastered surfaces.	SM	124		
	External wall finishes				
	Cement and sand(1:3) render:				
J	To concrete/ masonry surfaces.	SM	15		
	CARRIED TO COLLECTION				

ITEM		UNIT	QTY	RATE	KSHS. CTS.	
A	Painting and decoration Prepare and apply three coats of exterior quality emulsion permacote paint with Teflon as "Crown Paints" or equal and approved equivalent; to rendered surfaces.	SM	15			
В	<u>Key pointing</u> Extra over walling for key pointing with neat half round recessed horizontal and flush vertical joints in cement and sand (1:4) mortar.	SM	58			
	Ceiling					
с	<u>Gypsum Ceiling</u> 9mm Thick gypsum ceiling edged with approved scrim joint filler,fixed at specified centres to and including steel hangers/25x25 timber eggcrate framework to Archiect's approval with and including approved screws. Ceiling height as per Architectural sections.	SM	59			
D	Ex. 75 x 75 mm Gypsum cornice, moulded.	LM	99			
E	Prepare surfaces, apply three coats silk vinyl emulsion paint as "Crown Paint" or other equal and approved equivalent: to Gypsum surfaces.	SM	59			
F	Ditto, 100-200mm girth.	LM	99			
	CARRIED TO COLLECTION					
	COLLECTION					
	Brought forward from Bill 1(C)/S4/11					
	Brought down from above					
	TOTAL					
 						┥
						4
	FINISHES CARRIED TO SUMMARY OF SECTION NO. 3					

ITEM		UNIT QTY	RATE	KSHS.	CTS.
	SECTION NO. 3				
	ABLUTION BLOCK				
	SECTION SUMMARY				
	<u>ELEMENT</u>				
1	SUBSTRUCTURES	:			
2	SUPERSTRUCTURES	:			
3	WALLING	:			
4	ROOFING & RAINWATER DISPOSAL	:			
5	WINDOWS	:			
6	DOORS	:			
7	FINISHES	:			
	TOTAL				
	CARRIED TO SUMMARY OF BILL 2				

OFFICE BLOCK

BILL 2; SECTION NO. 4:

ITEM		UNIT	QTY	RATE	KSHS. CTS.
	SECTION NO. 4				
	OFFICE BLOCK				
	ELEMENT NO. 1				
	<u>SUBSTRUCTURES</u>				
	(ALL PROVISIONAL)				
А	Site Clearance Clear site of all vegetation including small trees, scrubs and bushes; grub up roots; load and cart away material to spoil.	SM	56		
	<u>Excavation</u> Oversite excavation to reduce levels; average depth of 200mm.	SM	56		
	Bulk excavation in red cotton soil: depth not exceeding 1.50m commmencing from stripped level.	СМ	-		
	Excavate trenches for strip foundation: depth not exceeding 1.50m commencing from stripped level.	СМ	32		
E	Excavate pits for column bases: ditto.	СМ	14		
F	<u>Rock excavation</u> Extra over all excavation for breaking up rock irrespective of class of rock.	СМ	12		
G	Return, fill and ram Approved fillings around columns and sub-walls: backfill, water and compact in 150 mm layers; selected excavated materials.	СМ	28		
н	<u>Removal of surplus materials</u> Remove surplus excavated spoil from site to a place approved by the local authority.	СМ	30		
J	Plunking and strutting Allow for upholding and supporting sides of excavations including any necessary plunking and strutting.	ITEM			
К	<u>Disposal of Water</u> Remove stagnant water and maintain all substructural works free from water by any means necessary including pumping, baling, etc.	ITEM			
	<u>Mass concrete class 15: in</u> 50mm Thick blinding under column bases.	SM	9		
м	Ditto under strip foundation.	SM	21		
	CARRIED TO COLLECTION				

A Co B Co C St D 15 <u>Ba</u> in sti E As	ibrated reinforced concrete class 25/20 in:- olumn bases. olumns. trip foundation footing. 50mm Thick floor slab. ar reinforcement: High tensile reinforcement to BS. 4461 including cutting, bending, overlaps, spacer blocks and tying tirrups: ssorted.	CM CM SM KG	3 1 5 50		
A Co B Co C St D 15 <u>Ba</u> in sti E As	olumn bases. olumns. trip foundation footing. 50mm Thick floor slab. ar reinforcement: High tensile reinforcement to BS. 4461 icluding cutting, bending, overlaps, spacer blocks and tying <u>irrups:</u> ssorted.	CM CM SM	1		
C St D 15 <u>Ba</u> in sti E As <u>Sa</u>	trip foundation footing. 50mm Thick floor slab. ar reinforcement: High tensile reinforcement to BS. 4461 icluding cutting, bending, overlaps, spacer blocks and tying irrups: ssorted.	CM SM	5		
D 15 <u>Ba</u> in sti E As <u>Sa</u>	50mm Thick floor slab. ar reinforcement: High tensile reinforcement to BS. 4461 icluding cutting, bending, overlaps, spacer blocks and tying irrups: ssorted.	SM			
<u>Ba</u> in E As Sa	ar reinforcement: High tensile reinforcement to BS. 4461_ icluding cutting, bending, overlaps, spacer blocks and tying :irrups: ssorted.		50		
<u>in</u> sti E As Sa	icluding cutting, bending, overlaps, spacer blocks and tying cirrups: ssorted.	KG			
Sa		KG			
	awn formwork: to		343		
	ides: column bases.	SM	8		
G Si	ides: columns.	SM	5		
H Sie	ides: strip footing.	SM	14		
J Ed	dges: floor slab, 75 - 150mm wide	LM	30		
su ne ar m	RC Fabric mesh reinforcement Ref. A142 laid in concrete urface bed with minimum 150mm side and end laps (measured ett - no allowances made for laps: including bends tying wire nd distance blocks) - Allow for laps and connection to existing tesh reinforcement. o floor slab.	SM	50		
ar <u>m</u> ce	pproved load bearing square shaped natural stones from pproved quarry minimum crushing strength 7.5 N/mm2, nedium chisel dressed on both sides, built to courses in ement/ sand (1:3) mortar; as described in:- 00mm Thick walling.	SM	51		
M 30	<u>ardcore</u> 00mm Thick hardcore filling in making up levels; laid, well evelled and compacted in 150 mm thick (maximum) layers.	SM	44		
N 50	linding 0mm Thick approved quality murram blinding to surfaces of ardcore, rolled smooth.	SM	44		
P Te ar pr ac	nti-termite treatment ermidor 25EC Anti-termite chemical treatment, or other equal nd approved anti-termite insecticide: applied by approved rofessional pest control specialist: applied strictly in ccordance with the manufacturer's instructions: 10 year uarantee.	SM	44		
Q 10 ov	amp Proof Membrane 000 Gauge polythene sheet damp proofing membrane laid ver hardcore bed, laid in minimum 150mm side laps; neasured nett - no allowances made for laps) - Allow for laps.	SM	50		
C/	ARRIED TO COLLECTION			 	

A Finish SM 9 B Approved bituminous paint to rendered plinths. SM 9 C EC00 x 600 x 80 mm Thick precast concrete paiving slabs square patterns pointed in cemendsand (14) mortar and bedded on 50 SM 9 C CARRIED TO COLLECTION SM 44 Collection SM 9 Brought forward from Bill 2/54/1 SM 9 Brought down from above SM 9	KSHS. CTS.
A 16mm Thick cement/sand (1:3) render to plinth; wood float finish. SM 9 B Approved bituminous paint to rendered plinths. SM 9 C Precast Concrete Slabs 600 x 600 x 80 mm Thick precast concrete paving slabs square patterns pointed in cement/sand (1:4) mortar and bedded on 50 mm sand bed on and including hardcore bed. SM 44 C CARRIED TO COLLECTION SM A4 Brought forward from Bill 2/S4/1 Image: Simple state s	
C Precast Concrete Slabs 600 x 600 x 80 mm Thick precast concrete paving slabs square patterns pointed in cement/sand (1:4) mortar and bedded on 50 mm sand bed on and including hardcore bed. SM 44 C CARRIED TO COLLECTION Image: SM Image: SM 44 C COLLECTION Image: SM	
C 600 x 600 x 80 mm Thick precast concrete paving slabs square patterns pointed in cement/sand (1:4) mortar and bedded on 50 mm sand bed on and including hardcore bed. SM 44 C CARRIED TO COLLECTION Image: collection in the second sec	
COLLECTION Brought forward from Bill 2/S4/1 Brought forward from Bill 2/S4/2	
Brought forward from Bill 2/S4/1 Brought forward from Bill 2/S4/2	
Brought forward from Bill 2/S4/1 Brought forward from Bill 2/S4/2	
Brought forward from Bill 2/S4/2	
Brought down from above	
TOTAL	
SUBSTRUCTURES	
CARRIED TO SUMMARY OF SECTION NO. 4	

G	SECTION NO. 4			
G				
	OFFICE BLOCK			
-	ELEMENT NO. 2			
g	SUPERSTRUCTURES			
<u> </u>	Reinforced Concrete Superstructures			
S	Sawn formwork: to			
	Sides and soffits: beams.	SM	33	
B	Sides: columns.	SM	9	
E	Bar reinforcement: High tensile reinforcement to BS. 4461			
<u>i</u>	including cutting bending overlaps spacer blocks and tying			
	<u>stirrups</u> Assorted.	KG	343	
C A	Assoried.	KG	545	
	Vibrated reinforced concrete class 25/20 in:-			
DF	Ring beams.	СМ	3	
E	Columns.	СМ	1	
	TOTAL SUPERSTRUCTURES			
	CARRIED TO SUMMARY OF SECTION NO. 4			

2 <u>1</u> 1 1 1 1 1 1 1 1 1 1 1 1 1 1 1 1 1 1	SECTION NO. 4 OFFICE BLOCK ELEMENT NO. 3 WALLING Approved load bearing square shaped natural stones from approved quarry, machine cut on both sides, built to courses in cement/ sand (1:3) mortar; complete with fair raking cutting to top of wall and labour and materials in eaves filling; including. reinforcing with 20 gauge galvanised mild steel butterfly tie hoop iron at every alternate course for walling less than 200mm thick; as described in:- 200mm Thick walling. Externally.			
2 <u>1</u> 1 1 1 1 1 1 1 1 1 1 1 1 1 1 1 1 1 1	DFFICE BLOCK ELEMENT NO. 3 WALLING Approved load bearing square shaped natural stones from approved quarry, machine cut on both sides, built to courses in cement/ sand (1:3) mortar; complete with fair raking cutting to top of wall and labour and materials in eaves filling; including. reinforcing with 20 gauge galvanised mild steel butterfly tie hoop iron at every alternate course for walling less than 200mm thick; as described in:-			
<u>H</u> <u>v</u> <u>v</u> <u>v</u> <u>v</u> <u>v</u> <u>v</u> <u>v</u> <u>v</u> <u>v</u> <u>v</u>	ELEMENT NO. 3 WALLING Approved load bearing square shaped natural stones from approved quarry, machine cut on both sides, built to courses in cement/ sand (1:3) mortar; complete with fair raking cutting to top of wall and labour and materials in eaves filling; including. reinforcing with 20 gauge galvanised mild steel butterfly tie hoop iron at every alternate course for walling less than 200mm thick; as described in:-			
<u> </u> 	WALLING Approved load bearing square shaped natural stones from approved quarry, machine cut on both sides, built to courses in cement/ sand (1:3) mortar; complete with fair raking cutting to top of wall and labour and materials in eaves filling; including reinforcing with 20 gauge galvanised mild steel butterfly tie hoop iron at every alternate course for walling less than 200mm thick; as described in:-			
<u>4</u> <u>5</u> <u>5</u> <u>1</u> <u>1</u> <u>1</u> <u>1</u> <u>1</u> <u>1</u> <u>1</u> <u>1</u> <u>1</u> <u>1</u>	Approved load bearing square shaped natural stones from approved quarry, machine cut on both sides, built to courses in cement/ sand (1:3) mortar; complete with fair raking cutting to top of wall and labour and materials in eaves filling; including reinforcing with 20 gauge galvanised mild steel butterfly tie hoop iron at every alternate course for walling less than 200mm thick; as described in:-			
<u>s</u> <u>c</u> <u>t</u> <u>t</u> <u>t</u> <u>t</u> <u>t</u> <u>t</u> 2	approved quarry, machine cut on both sides, built to courses in cement/ sand (1:3) mortar; complete with fair raking cutting to top of wall and labour and materials in eaves filling; including reinforcing with 20 gauge galvanised mild steel butterfly tie hoop iron at every alternate course for walling less than 200mm thick; as described in:-			
B		SM	44	
	Ditto, Internally.	SM	-	
	150mm Thick walling. Internally.	SM	26	
<u> </u> <u> </u>	Hessian based bituminous felt 3 ply membrane damp proof course or other equal approved damp-proof course; laid on and including cement and sand (1:4) mortar:- 200 mm Wide.	LM	20	
E 1	150 mm Wide.	LM	11	
	TOTAL			
	WALLING			
	CARRIED TO SUMMARY OF SECTION NO. 4			

ITEM		UNIT	QTY	RATE	KSHS. CTS.
	SECTION NO. 4				
	OFFICE BLOCK				
	ELEMENT NO. 4				
	ROOFING & RAINWATER DISPOSAL				
	(ALL PROVISIONAL)				
	Roof Covering				
А	IT5 26 gauge prepainted galvanized corrugated iron sheets with overall width of 1,020mm, effective cover width of 910mm and end laps of 250mm (all measured net): fixed to mild steel zed- purlins (m.s.) with and including nails or 8mm dia. corroshield self-tapping screws; with rubber washers and capping; complete with raking cutting as necessary; all fixed in accordance with manufacturer's printed instructions.	SM	63		
В	Ridge /hip cover accessory in IT5 profile 26 gauge; fixed in accordance with manufacturer's printed instructions.	LM	11		
С	Flashing accessory ditto, to valleys.	LM	-		
	Roof Structure				
	Sawn cypress second grade; pressure impregnated; hoisted to a height of approx. 2,700 mm above ground level; all nails, hoop iron, splice plates and other jointing accessories: treated with approved preservative; in trusses to structural engineer's				
D	<u>approval:</u> 100 x 50 mm Rafters.	LM	63		
E	100 x 50 mm Tie beam or Joist.	LM	51		
F	100 x 50 mm King post.	LM	15		
G	75 x 50mm Struts/ ties.	LM	70		
	Independent members				
н	100 x 50mm Purlins.	LM	123		
J	100 x 50mm Ridge/hip board.	LM	11		
К	Ditto Common Rafters.	LM	63		
L	Ditto, Valley rafters.	LM	-		
М	100 x 50 mm Wall plate on and including cement and sand (1:4) bed; plugged and fixed to concrete ring beam with and including 24 gauge hoop iron lapped over and nailed to wall plate and 100 mm dia. x 150 mm long mild steel fish tailed bolts at 1200mm c/c.	LM	38		
	CARRIED TO COLLECTION				

			QTY	KSHS. CTS.
	Nrot cypress; knot primed and stopped; fixed to trusses			
	25 x 225mm Wide fascia/barge boards.	LM	21	
F	Prepare and apply one coat wood primer, one undercoat and			
	wo finishing coats of "Crown' first quality gloss oil paint:			
	ascia/barge boards, 200 - 300 mm girth.	LM	21	
F	Rainwater Goods			
1	14 Gauge galvanised mild steel primed and prepainted (m.s)			
	gutters, pipes and fittings			
	250 x 300mm High purpose made box gutters, with and			
	ncluding colas lining, jointed with mastic and bolts and			
	ixed to fascia boards (m.s) with and including approved	LM	21	
	prackets at 900mm centres, laid to falls to fulbora outlets			
((m.s).			
DE	Extra over for closed ends.	NO	2	
EE	Extra over for 75mm fulbora outlets.	NO	2	
			-	
	75mm Dia. Pressed steel rainwater down pipe jointed with			
	nemp gasket and cold caulking compound fixed to columns	LM	6	
v	with approved holderbats.			
GE	Extra over for swanneck.	NO	2	
	Extra over for shoe.	NO	2	
ΗE	extra over for shoe.	NO	2	
P	Prepare and apply 3 coats gloss oil paint as "Crown Paint" or			
	other equal approved equivalent to metal surfaces in approved colour to:			
	Metal surfaces, generally.	SM	13	
	<u>n wrot cypress</u> 20mm Thick T&G boarding in 75mm widths to eaves on and			
	ncluding 50 x 50mm sawn treated cypress brandering at			
	500mm c/c and 75 x 50mm timber brackets at 1800mm centres.	SM	13	
	•••••••••••••••••••••••••••••••••••••••			
L 2	25mm Wrot cypress quadrant, bedded, plugged and fixed to			
	wall/fascia at junction with T&G boarding (m.s).	LM	21	
	Prepare and apply three coats premium quality clear varnish			
	rom an approved manufacturer		10	
МТ	limber surfaces.	SM	13	
NC	Ditto, 0-100mm girth.	LM	21	
	CARRIED TO COLLECTION			

1	UNIT	QTY	RATE	KSHS. CTS
COLLECTION				
Brought forward from Bill 2/S4/6				
Brought forward from Bill 2/S4/7				
TOTAL				
ROOFING & RAINWATER DISPOSAL				

ITEM		UNIT	QTY	RATE	KSHS. CTS.
	SECTION NO. 4				
	OFFICE BLOCK				
	ELEMENT NO. 5				
	<u>WINDOWS</u>				
	Window moulds/ cill in cement sand 1:4 mix; cill fair faced, twice throated, twice weathered:				
А	100 x 50 mm Thick.	LM	12		
	Prepare surfaces, apply three coats 'Crown Solo' vinyl emulsion				
Р	paint or other equal approved equivalent: to	1.5.4	12		
В	Concrete surfaces.	LM	12		
	Purpose made mild steel metal casement windows; comprising				
	$25 \times 25 \times 3$ mm Z-sections mullions and transoms, 50mm dia. x 3mm thick mild steel louvres welded to and including 50 x 50 x				
	2mm mild steel frames at specified centres; all neatly cut, bent				
	and welded to pattern; complete with brass fixing lugs, stay bars, fasteners and all other ironmongery, and with permanent.				
	vents with 3-ply mosquito gauze at the top; with one coat red				
	oxide primer: build into masonry including bedding frames in cement and sand (1:3) mortar and pointing in mastic all round:				
С	Window overall size 1,200mm x 1,200mm high; to Project Manager's detail.	NO	4		
D	Ditto size 900mm x 1,200mm high; ditto.	NO	3		
	Glazing				
F	Provide sizes as per detail x 5 mm thick clear glass unit complete with rubber gasket and rubber beadings all round.	SM	6		
	complete with rubbel gasket and rubbel beadings an round.				
G	Ditto, obscure.	SM	-		
	Three coats first quality gloss oil paint to Crown Paints or equal				
	and approved equivalent:-	SM	26		
н	To metal surfaces; both sides measured flat.	SIVI	26		
	TOTAL				
	WINDOWS				
	CARRIED TO SUMMARY OF SECTION NO. 4				

ITEM		UNIT	QTY	RATE	KSHS. CTS.
	SECTION NO. 4				
	OFFICE BLOCK				
	ELEMENT NO. 6				
	DOORS				
	Mild Steel Doors				
	Mild steel door overall size 2,000 x 2,100 mm high; with 2no.				
	equal openable leaves: each leaf comprising 50mm dia. x 3mm thick mild steel louvres welded to and including 50 x 50 x 2mm				
	mild steel frames at specified centres; all neatly cut, bent and				
	welded to pattern; with one coat red oxide primer and including fixing to and making good masonry/ concrete surfaces; to	-			
	Project Manager's detail				
A	Door overall size 900 x 2,400 mm high ; to Project Manager's detail. Externally.	NO	4		
	In mild steel				
В	50 x 50 x 2mm RHS frame bedded in masonry/ concrete surfaces.	LM	23		
	Three coats first quality gloss oil paint to Crown Paints or equal				
с	<u>and approved:-</u> To doors; both sides measured flat.	SM	18		
		-	-		
D	Ditto, 100 - 200mm girth.	LM	23		
	Supply and fix: 'UNION' or other equal approved ironmongery:				
	matching screws: locks to include a set of 3 keys: available from their authorised local dealers; to Project Manager's approval;				
E	<u>welded to frame.</u> 100mm Soldered mild steel washered hinges.	PRS	6.0		
F	Union master keyed cylinder lock.	NO	4		
G	Stainless steel lever handles.	NO	8		
	<u>Timber doors</u>				
н	45mm Thick solid core ordinary flush door overall size 900 x 2,400mm high: to Project Manager's detail.	NO	-		
J	Ditto, overall size 1,200 x 2,400mm high: to Project Manager's detail.	NO	-		
	In wrot cypress, prime grade				
к	Ex. 120 x 25mm moulded frames.	LM	-		
L	Ex. 75 x 25mm moulded architrave.	LM	-		
М	Ex. 100 x 25mm transomes.	LM	-		
Ν	Ex. 25 x 25mm beading to glazing (m.s).	LM	-		
	CARRIED TO COLLECTION				

ITEM		UNIT	QTY	RATE	KSHS. CTS.
	Durana and annu case set of all minium word miner hafers				
	Prepare and apply one coat of aluminium wood primer before fixing: to back of wood				
	Over 100 but not exceeding 200 mm girth.	LM	-		
В	Not exceeding 100 mm girth.	LM	-		
	Prepare surfaces: apply three coats first quality gloss oil paint or				
	other equal approved to:				
С	General timber surfaces.	SM	-		
D	Ditta: 100mm 200 mm sinth	LM			
D	Ditto: 100mm - 200 mm girth.	LIVI	-		
E	Not exceeding 100 mm girth.	LM	-		
F	<u>Glazing</u> Provide sizes as per detail x 5 mm thick clear glass unit to				
	timber glazing beads (m.s).	SM	-		
	Supply and fix: 'UNION' or other equal approved ironmongery:				
	matching screws: locks to include a set of 3 keys: available from				
	their authorised local dealers; to Project Manager's approval;				
G	<u>welded to frame.</u> 100mm Brass butt hinges.	PRS	-		
0	Toomin brass batt ninges.				
Н	Indicator lock "Vacant/Engaged".	NO	-		
		NO			
J	Door handles.	NO	-		
К	Rubber door stop (floor/ wall mounted).	NO	-		
	CARRIED TO COLLECTION				
	COLLECTION				
	Brought forward from Bill 1(C)/S4/9				
	Brought down from above				
	TOTAL DOORS				
	CARRIED TO SUMMARY OF SECTION NO. 4				
J	u			1	0

ITEM		UNIT	QTY	RATE	KSHS. CTS.
	SECTION NO. 4				
	<u></u>				
	<u>OFFICE BLOCK</u>				
	ELEMENT NO. 7				
	FINISHES				
	Floor Finishes				
А	Screed: cement and sand (1:4) on concrete: wood floated. 32mm Thick screed with approved integral dust proofing additive; laid to falls and cross falls, wood float finished; to receive terrazzo finish (m.s).	SM	50		
	<u>Terrazzo Paving</u> 15mm Thick insitu terrazzo paving which chippings of colours approved by the Project Manager and to Project Manager's design and patterns on screeded bed (m.s.)	SM	50		
С	100 x 20mm Thick terrazzo skirting.	LM	49		
D	32 x 3 mm Plastic dividing strips to Project Manager's design.	LM	146		
	Wall Finishes				
	Internal wall finishes				
	Plaster; 9mm first coat of cement, lime putty and sand (1:2:9); 4mm second coat of cement lime putty and sand (1:1:6); wood floated				
E	13mm Thick to concrete/ masonry surfaces.	SM	96		
	Backing; cement and sand 1:4 with approved integral dust proofing additive wood floated. 15mm Thick to receive ceramic tiles.	SM	-		
	Ceramic wall tiles to regular pattern bedded and jointed in cement mortar (1:4). Grouting joints with matching colour cement				
G	300 x 600 x 6mm non-slip ceramic tiles to plastered surfaces.	SM	-		
	Prepare surfaces and apply three coats silk vinyl emulsion paint of approved colour as 'Crown Paints' or similar approved equivalent to:				
н	Plastered surfaces.	SM	96		
	External wall finishes				
	Cement and sand(1:3) render:	CN4	1.4		
J	To concrete/ masonry surfaces.	SM	14		
	CARRIED TO COLLECTION				

A Pripare and apply three costs of exterior quality emulsion permacroic paint with Tellma S'Crown Paints' or equal and approved equivalent; to rendered surfaces. SM 14 B Extra over walling for key pointing with neat half round recessed horizontal and flush vertical joints in cement and sand (14) SM 44 C Birm Thick gyssum ceiling edged with approved scrim joint fliffer/toxed specified centres to and including steel hangers/25A25 timber eggcrate framework to Architects approval with and including approved screws. Ceiling height as per Architectural sections. SM 50 D Ex: 75 x 75 mm Gypsum ceiling edged with approved equivalent. to Gypsum Surfaces. apply three costs silk vinyl emulsion paint as the structural sections. SM 50 E Gypsum Surfaces. apply three costs silk vinyl emulsion paint as the structural sections. SM 50 F Ditto, 100-200mm girth. LM 49 F ColleCTION E Collection Brought down from above Image screws from above Image screws from above Image screws from above	IS. CTS.
B Extra over walling for key pointing with next half round recessed horizontal and flush vertical joints in cement and sand (1:4) motar. SM 44 Ceiling SM 44 C Gynsum Ceiling edged with approved scrim joint filter,fixed at specified centres to and including stell hanger;25x25 timber eggrarte framework to Architect's approval with and including approved screws. Ceiling height as per Architectural sections. SM 50 D Ex. 75 x 75 mm Gypsum cornice, moulded. LM 49 Prepare surfaces. apply three coats silk vinyl emulsion paint as: "Crown Paint Cor other equal and approved equivalent. to SM 50 F Ditto, 100-200mm girth. LM 49 Collection Collection SM Brought forward from Bill 1/CI/S4/11 Brought down from above Image: Collection Image: Collection	
Gypsum Ceiling SM 50 C 9mm Thick gypsum ceiling edged with approved scrim joint filler,fixed at specified centres to and including steel hanger,J25x25 timber eggcrate framework to Archiect's approval with and including approved screws. Ceiling height as per Architectural sections. SM 50 D Ex. 75 x 75 mm Gypsum cornice, moulded. LM 49 Prepare surfaces, apply three coats silk vinyl emulsion paint as. "Crown Paint" or other equal and approved equivalent to Gypsum surfaces. SM 50 F Ditto, 100-200mm girth. LM 49 CARRIED TO COLLECTION Collection Brought forward from Bill 1(C)/54/11 Brought down from above	
C 9mm Thick gypsum ceiling edged with approved scrim joint filler,fixed at specified centres to and including steel hangers/25x25 times regreate farmework to Archiect's approval with and including approved screws. Ceiling height as per Architectural sections. SM 50 D Ex. 75 x 75 mm Gypsum cornice, moulded. LM 49 Prepare surfaces, apply three coats silk vinyl emulsion paint as: "Crown Paint" or other equal and approved equivalent: to Gypsum surfaces. SM 50 F Ditto, 100-200mm girth. LM 49 Collection Collection Collection SM 50 F Ditto, 100-200mm girth. LM 49 Collection Collection SM 50 F Ditto, 100-200mm girth. LM 49 Collection Brought forward from Bill 1(C)/S4/11	
Prepare surfaces. apply three coats silk vinyl emulsion paint as. SM 50 E Gypsum surfaces. SM 50 F Ditto, 100-200mm girth. LM 49 CARRIED TO COLLECTION C CARRIED TO COLLECTION Image: Collection Brought forward from Bill 1(C)/S4/11 Image: Collection Image: Collection Brought down from above Image: Collection Image: Collection	
"Crown Paint" or other equal and approved equivalent: to Gypsum surfaces. SM 50 F Ditto, 100-200mm girth. LM 49 CARRIED TO COLLECTION Image: Constraint of the second	
COLLECTION COLLECTION Brought forward from Bill 1(C)/S4/11 Brought down from above	
COLLECTION Brought forward from Bill 1(C)/S4/11 Brought down from above	
COLLECTION Brought forward from Bill 1(C)/S4/11 Brought down from above	
Brought forward from Bill 1(C)/S4/11 Brought down from above	
Brought forward from Bill 1(C)/S4/11 Brought down from above	
Brought down from above	
TOTAL	
	ſ
FINISHES	
CARRIED TO SUMMARY OF SECTION NO. 4	

ITEM		UNIT	QTY	RATE	KSHS.	CTS.
	SECTION NO. 4	·				
	<u>OFFICE BLOCK</u>					
	SECTION SUMMARY					
	<u>ELEMENT</u>					
	SUBSTRUCTURES		:			
1	SUBSTRUCTURES		·			
2	SUPERSTRUCTURES		:			
2			:			
3	WALLING		·			
4	ROOFING & RAINWATER DISPOSAL		:			
-						
5	WINDOWS		:			
6	DOORS		:			
-						
7	FINISHES		:			
	TOTAL					
	OFFICE BLOCK					
	CARRIED TO SUMMARY OF BILL 2					

WASTE CUBICLE

BILL 2; SECTION NO. 5:

SECTION NO. 5Image: section of the sectio	ITEM		UNIT	QTY	RATE	KSHS. CTS.
LEMENT NO. 1SubstructuresALL PROVISIONAL)		SECTION NO. 5				
SUBSTRUCTURES (AL PROVISIONAL)SUBSTRUCTURES (AL PROVISIONAL)Substructures (Provisional)Substructures (Provi		WASTE CUBICLE				
IALL PROVISIONAL)Image: set of all vegetation including small trees, scrubs and busies; grub up roots; load and cart away material to spoil.SM45BExcavation Oversite excavation to reduce levels; average depth of 200mm. commencing from stripped level.SM45CBuk excavation in red cotton soil: depth not exceeding 1.50m commencing from stripped level.CM18DExcavate trenches for strip foundation: depth not exceeding 1.50m commencing from stripped level.CM18EExcavate pits for column bases: ditto.CM14FExcavation Extra over all excavation for breaking up rock irrespective of class of rock.CM21HRemoval of surplus materials not compact in 150 mm layers; selected excavated materials.CM21JAllow for upholding and supporting sides of excavations including any necessary plunking and strutting.ITEMITEMLSong roft water and maintain all substructural works free from water by any means necessary including pumping. bating, etc.SM9		ELEMENT NO. 1				
ASite Clearance Clear site of all vegetation including small trees, scrubs and bushes; grub up roots; load and cart away material to spoil.SM45BExcavation Oversite excavation to reduce levels; average depth of 200mm. commencing from stripped level.SM45CBulk excavation in red cotton soil: depth not exceeding 1.50m to commencing from stripped level.CM.DExcavate trenches for strip foundation: depth not exceeding 1.50m commencing from stripped level.CM18EExcavate pits for column bases: ditto.CM14FExtra over all excavation for breaking up rock irrespective of class of rock.CM21GApproved fillings around columns and sub-walls: backfill, water and compact in 150 mm layers; selected excavated materials.CM21HRemoval of surplus materials by the local authority.ITEMITEMJAllow for upholding and supporting sides of excavations including any necessary plunking and strutting.ITEMKRemove surplus excavated apoil from site to a place approved by the local authority.ITEMJAllow for upholding and supporting sides of excavations including any necessary plunking and strutting.ITEMLSom Thick blinding under column bases.SM9		<u>SUBSTRUCTURES</u>				
A Clear site of all vegetation including small trees, scrubs and bushes; grub up roots; load and cart away material to spoil. SM 45 B Oversite excavation to reduce levels; average depth of 200mm. SM 45 C Bulk excavation to reduce levels; average depth of 200mm. SM 45 D Excavation in red cotton soil: depth not exceeding 1.50m cmmencing from stripped level. CM 18 E Excavate trenches for strip foundation: depth not exceeding 1.50m commencing from stripped level. CM 14 F Excavate pits for column bases: ditto. CM 14 F Rock excavation for breaking up rock irrespective of class of rock. CM 8 G Approved fillings around columns and sub-walls: backfill, water and compact in 150 mm layers; selected excavated materials. CM 21 H Removal of surplus materials point from site to a place approved by the local authority. ITEM 21 J Allow for upholding and strutting. ITEM ITEM 21 J Remove starplus materials and maintain all substructural works free from water by any means necessary including pumping, baing, etc. SM 9 L S0mm Thick blinding under column bases. SM 9		(ALL PROVISIONAL)				
BOversite excavation to reduce levels; average depth of 200mm.SM445CBulk excavation in red cotton soil: depth not exceeding 1.50m commencing from stripped level.CM.DExcavate trenches for strip foundation: depth not exceeding 1.50m commencing from stripped level.CM118EExcavate trenches for strip foundation: depth not exceeding 1.50m commencing from stripped level.CM118EExcavate pits for column bases: ditto.CM114FExtra over all excavation for breaking up rock irrespective of class of rock.CM8GApproved fillings around columns and sub-walls: backfill, water and compact in 150 mm layers; selected excavated materials.CM21HRemoval of surplus materials network upholding and supporting sides of excavations including any necessary plunking and strutting.ITEMITEMJAllow for upholding and supporting sides of excavations including any meessary including pumping, baling, etc.ITEMITEMLSomm Thick blinding under column bases.SM99	A	Clear site of all vegetation including small trees, scrubs and	SM	45		
commencing from stripped level.CMImage: CMDExcavate trenches for strip foundation: depth not exceeding 1.50m commencing from stripped level.CM18EExcavate pits for column bases: ditto.CM14FExtra over all excavation for class of rock.CM14GReturn, fill and ram Approved fillings around columns and sub-walls: backfill, water and compact in 150 mm layers; selected excavated materials.CM21HRemoval of surplus materials by the local authority.CM21JAllow for upholding and supporting sides of excavations including any necessary plunking and strutting.ITEMLSomm Thick blinding under column bases.SM9	В		SM	45		
1.50m commencing from stripped level.CM18EExcavate pits for column bases: ditto.CM14FExtra over all excavation for breaking up rock irrespective of class of rock.CM8GReturn, fill and ram Approved fillings around columns and sub-walls: backfill, water and compact in 150 mm layers; selected excavated materials.CM21HRemoval of surplus materials by the local authority.CM21JAllow for upholding and supporting sides of excavations including any necessary plunking and strutting.ITEMKDisposal of Water Remove stagnant water and maintain all substructural works free from water by any means necessary including pumping, baling, etc.ITEMLSomm Thick blinding under column bases.SM9	С		СМ	-		
Reck excavationCMFExtra over all excavation for breaking up rock irrespective of class of rock.CM8GReturn, fill and ram Approved fillings around columns and sub-walls: backfill, water and compact in 150 mm layers; selected excavated materials.CM21HRemoval of surplus materials Remove surplus excavated spoil from site to a place approved by the local authority.CM21JPlunking and strutting Allow for upholding and supporting sides of excavations including any necessary plunking and strutting.ITEMKDisposal of Water Remove stagnant water and maintain all substructural works free from water by any means necessary including pumping, baling, etc.ITEMLMass concrete class 15: in S0mm Thick blinding under column bases.SM9	D		СМ	18		
FExtra over all excavation for breaking up rock irrespective of class of rock.CM8GReturn, fill and ram Approved fillings around columns and sub-walls: backfill, water and compact in 150 mm layers; selected excavated materials.CM21HRemoval of surplus materials Remove surplus excavated spoil from site to a place approved by the local authority.CM21JPlunking and strutting Allow for upholding and supporting sides of excavations including any necessary plunking and strutting.ITEMKDisposal of Water Remove stagnant water and maintain all substructural works free from water by any means necessary including pumping, baling, etc.ITEMLMass concrete class 15: in S0mm Thick blinding under column bases.SM9	E	Excavate pits for column bases: ditto.	СМ	14		
GApproved fillings around columns and sub-walls: backfill, water and compact in 150 mm layers; selected excavated materials.CM21HRemoval of surplus materials Remove surplus excavated spoil from site to a place approved by the local authority.CM21JPlunking and strutting Allow for upholding and supporting sides of excavations including any necessary plunking and strutting.ITEMKDisposal of Water Remove stagnant water and maintain all substructural works free from water by any means necessary including pumping, baling, etc.ITEMLMass concrete class 15: in SOmm Thick blinding under column bases.SM9	F	Extra over all excavation for breaking up rock irrespective of	СМ	8		
HRemove surplus excavated spoil from site to a place approved by the local authority.CM21JPlunking and strutting Allow for upholding and supporting sides of excavations including any necessary plunking and strutting.ITEMKDisposal of Water Remove stagnant water and maintain all substructural works free from water by any means necessary including pumping, baling, etc.ITEMLMass concrete class 15: in 50mm Thick blinding under column bases.SM9		Approved fillings around columns and sub-walls: backfill, water	СМ	21		
JAllow for upholding and supporting sides of excavations including any necessary plunking and strutting.ITEMKDisposal of Water Remove stagnant water and maintain all substructural works free from water by any means necessary including pumping, baling, etc.ITEMLMass concrete class 15: in 50mm Thick blinding under column bases.SM9	н	Remove surplus excavated spoil from site to a place approved	СМ	21		
K Remove stagnant water and maintain all substructural works free from water by any means necessary including pumping, baling, etc. ITEM L Mass concrete class 15: in 50mm Thick blinding under column bases. SM 9	J	Allow for upholding and supporting sides of excavations	ITEM			
L 50mm Thick blinding under column bases. SM 9	К	Remove stagnant water and maintain all substructural works free from water by any means necessary including pumping,	ITEM			
M Ditto under strip foundation. SM 12			SM	9		
	М	Ditto under strip foundation.	SM	12		
CARRIED TO COLLECTION		CARRIED TO COLLECTION				

AWbatted reinforced concrete class 25/20 in- Column bases.CM3BColumns.CM1CStrip foundation footing.CM3D150mm Thick foor slab.SM455Bar reinforcement. High tensile reinforcement to 85. 4451. induding cutting, bending. overlaps, spacer blocks and tying, strings?KG2722FSawn formwork: To Sides: column bases.SM63GSides: column bases.SM8GSides: column bases.SM45MColumn bases.SM45MColumn bases.SM45MSides: column bases.SM45MSides: column bases.SM45MSides: column bases.SM45MSides: column bases.SM45MSides: column bases.SM41Antirece: monthic transmethic transmethic transmethico: column	ITEM		UNIT	QTY	RATE	KSHS.	CTS.
AColumn bases.CM3BColumns.CM1CStrip foundation footing.CM3D150mm Thick floor slab.SM45Bar reinforcement. High tensile reinforcement to BS. 4461 including cutting, bending, overlaps, spacer blocks and tying, stringes.KS272FSawn formwork: to Sider: strip footing.SM8GSider: strip footing.SM5JSider: strip footing.SM8JSider: strip footing.SM20RTo floor slab. 75 - 150mm wide.SM45Approved load basing square shaped natural stones from approved dual thin finumum rushing strangth J.5 Minno.SM45MApproved quary minimum cubing strangth J.5 Minno.SM41NS0mm Thick baptroved quality murram blinding to surfaces of hardcore, rolled smooth.SM41PSindingSm41PSinding proved anitical insettical splied by							
BColumns.CM1CStrip foundation footing.CM3D150mm Thick floor slab.SM45Bar reinforcement. High tendle reinforcement to B5.4461SM45Including uting. bending. overlaps. spacer blocks and Lying.KG272FSates column bases.SM8GSides: column bases.SM8GSides: column bases.SM8GSides: column bases.SM8JEdges: floor slab, 75 - 150mm wide.LM20BEC Fabric mesh reinforcement.IJM20BEC Fabric mesh reinforcement.SM8JEdges: floor slab, 75 - 150mm wide.LM20BEC Fabric mesh reinforcement.SM45Approved load bearing square shaped natural stones from. approved quary minimum crushing strength 75 Lymm2, medium hisel direscen on bus sides. built to courses in. cement/. Sand (1:3) mortar: as described in:- 200mm Thick walting.SM45N300mm Thick approved quality muram blinding to surfaces of hardcore filling in making up levels, laid, well evelled and compacted in 150 mm thick (maximum) layers.SM41PBinding termine treatmentSM41PEmmite treatment remider order and space ide strictly in eccording applied by approved protessional pest corricil spacialist applied by approved protessional pest corricil spac	Δ		СМ	3			
CStandard StandardCM3CStorm Thick floor slab.SM45Barr reinforcement. High tensile reinforcement to BS. 4461 including cutting. tensile, spacer blocks and tying. strupps.KG272EAssorted.KG272FSides: Column bases.SM8GSides: column.SM5HSides: column.SM5HSides: strip footing.SM8JEdges: floor slab, 75 - 150mm wide.LM20BRC Fabric mesh reinforcement. Ref. A142 laid in concrete surface bed with minimum 150m side and end laps (measured) and distance blocks). Allow for laps and connection to existing median distance blocks). Allow for laps and connection to existing median distance blocks). Allow for laps and connection to existing median distance blocks). Allow for laps and connection to existing median distance blocks). Allow for laps and connection to existing median distance blocks). Allow for laps and connection to existing median distance blocks). Allow for laps and connection to existing median distance blocks). Allow for laps and connection to existing median distance blocks). Allow for laps and connection to existing median distance blocks). Allow for laps and connection to existing median distance blocks). Allow for laps and connection to existing median distance blocks). Allow for laps and connection to existing median distance blocks). Allow for laps and connection to existing median distance blocks. Allow for laps.SM41NS00m Thick walling.SM41PTermidor 25EC Anti-termite chemical treatment, or other equal professional pest control spec	~	Column bases.	CIVI	5			
D 150mm Thick floor slab. SM 45 Bar reinforcement: High tensile reinforcement to BS, 4461 KG 2722 E Assorted. KG 2722 Sam formwork: 10 Sides: column bases. SM 8 G Sides: column bases. SM 5 H Sides: column bases. SM 5 J Edges: floor slab, 75 - 150mm wide. LM 20 JRC Fabric mesh reinforcement Ref. A142 laid in concrete surface bed with minimum. 150mm side and end laps (measured nett- no allowances made for laps including bends tying wire. and distance blocks) - Allow for laps and connection to existing mesh-reinforcement. Biol Action Consets in comment block of Laps including bends tying wire. To floor slab. SM 45 Approved load bearing square shaped natural stones from approved quary minimum crushing strength 7.5 N/mm2, medium chiel dressed on both sides. built to courses in comment wire filling in making up levels, laid, well leveled and compacted lin 150 mm thick (maximum) layers. SM 41 L 200mm Thick halforce filling in making up levels, laid, well leveled and compacted in 150 mm thick (maximum) layers. SM 41 P Termider 25C Anti-termite chenical treatment, or other equal and approved ant-termite insecticide: applied strictly in scorafaces of hardcore, rolled smooth. SM 41 P Somm Thick happroved quality murram blinding to surfaces of hardcore bed laid in minoutinum 150mm side laps; measured net+ no	В	Columns.	СМ	1			
Barreinforcement: High tensile reinforcement to BS. 4461 including cutting, bending, overlaps, spacer blocks and tying. Strups: KG 272 E Assorted. KG 272 F Sawn formwork: to Sides: column bases. SM 8 G Sides: columns. SM 5 H Sides: columns. SM 8 J Edges: floor slab, 75 - 150mm wide. LM 20 BC Fabric mesh reinforcement Ref. A142 laid in concrete surface bed with minimum 150mm side and end laps (measured nett - no allowances made for laps, including bends tying wire, and distance blocks) - Now for laps and connection to existing mesh reinforcement, To floor slab. SM 45 Approved load bearing square shaped natural stones form approved quary, minimum, crushing strength 75.5 M/mm2, medium chiel dressed on both sides, built to courses in cement2, and fL3 motar, as described in:: SM 41 L 200mm Thick hardcore filling in making up levels; laid, well evelled and compacted in 150 mm thick (maximum) layers. SM 41 N Sform Thick approved quality murram blinding to surfaces of hardcore, rolled smooth. SM 41 P Termitor 25C, Anti-termite chemical treatment, or other equal and approved anti-termite chemical treatment or other equal and approved anti-termite chemical treatment, or other equal and approved anti-termite chemical treatment isole laps; (measured nett - no allowances made for laps) - Allow for laps. SM 41	С	Strip foundation footing.	СМ	3			
Including cutting, bending, overlaps, spacer blocks and tying, stirups;KG272Savin formwork: to Sides: column bases.SM8GSides: column bases.SM8GSides: columns.SM5HSides: stip footing.LM20BRC Fabric mesh reinforcement Ref. A142 laid in concrete. surface bed with minimum 150m side and end laps (measured heft- no allowances made for laps: including bends bring wire- and distance block). Allow for laps and connection to existing- mesh reinforcement.SM45KTo floor slab.SM45Approved load bearing square shaped natural stones from approved quary minimum cosfing strength 7.5 M/mm2, medum. Thick hardcore filling in making up levels; laid, well levelled and compacted in 150 mm thick (maximum) layers.SM41PHardcore remeduce with the anaufacturer's instructions: 10 year guarantee.SM41PAni-termite textment, remeduce with the anaufacturer's instruction: 10 year guarantee.SM41QDamp.Proof Membrane (toro bed, laid in minimum 150mm side laps; (measured net: - no allowances made for laps) - Allow for laps.SM41	D	150mm Thick floor slab.	SM	45			
F States: column bases. SM 8 G Stdes: columns. SM 5 H Stdes: stip footing. SM 8 J Edges: floor slab, 75 - 150mm wide. LM 20 BRC Fabric mesh reinforcement Ref. A142 laid in concrete. LM 20 BRC Fabric mesh reinforcement Ref. A142 laid in concrete. LM 20 BRC Fabric mesh reinforcement. LM 20 Ref. To floor slab. SM 45 Approved load bearing square shaped natural stones from. Approved load bearing square shaped natural stones from. SM approved quary minimum crushing strength 7.5 N/mm2, medium chied dressed on bath sides, built to courses in cement2 stand (1:3) motar: as described in:: SM 29 L 200mm Thick hardcore filling in making up levels; laid, well levelled and compacted in 150 mm thick (maximum) layers. SM 41 N 300mm Thick hardcore filling in making up levels; laid, well levelled and compacted in 150 mm thick (maximum) layers. SM 41 N 300mm Thick approved quality murram blinding to surfaces of hardcore, rolled smooth. SM 41 P Termidor 25C Anti-termite insecticle: applied by approved proved growther banel storture's instructions: 10 year guarantee. SM 41 Q Tomo Proof Membrane (1000 Gauge polythene sheet damp proofing membrane laid over handc	E	including cutting, bending, overlaps, spacer blocks and tying stirrups:	KG	272			
F Sides: column bases. SM 8 G Sides: columns. SM 5 H Sides: strip footing. SM 8 J Edges: floor slab, 75 - 150mm wide LM 20 BSC Fabric mesh reinforcement Ref. A142 laid in concrete surface bed with minimum 150mm side and end laps (measured nett: - no allowances made for laps: including bends tying wire. and distance blocks) - Allow for laps and connection to existing mesh reinforcement. SM 45 K To floor slab. SM 45 Approved load bearing square shaped natural stones from. approved quary minimum crushing strength 7.5 N/mm2. medium chisel dressed on both sides, built to courses in cement/stand(1:3) mortar, as described in:: SM 29 L 200mm Thick walling. SM 29 M 300mm Thick reactore filling in making up levels; laid, well levelled and compacted in 150 mm thick (maximum) layers. SM 41 N S0mm Thick approved quality murram blinding to surfaces of hardcore, rolled smooth. SM 41 N S0mm Thick approved quality murram blinding to surfaces of professional pert control specialits: applied by approved professional pert cont	L	Assoliteu.	KO	212			
GSides: columns.SMSHSides: strip footing.SM8JEdges: floor slab, 75 - 150mm wide.LM20BRC Fabric mesh reinforcement Ref. A142 laid in concrete. surface back with minimum 150mm side and end laps (measured neat in a allowances made for laps) including bench string wire. and distance blocks). Allow for laps and connection to existing. mesh reinforcement.SM45KTo floor slab.SM45Approved load bearing square shaped natural stones from approved quary minimum crushing strength 7.5 N/mm2, medium chisel dressed on both sides, built to courses in cement sand (1:3) mortar, as described in: 200mm Thick walling.SM29M300mm Thick hardcore filling in making up levels; laid, well leveled and compacted in 150 mm thick (maximum) layers.SM41NS0mm Thick approved quality murram blinding to surfaces of hardcore, rolled smooth.SM41PAnti-termite treatment or farbic or torol specialist applied by approved professional pest control specialist applied strictly in accordance with the manufacturer's instructions: 10 year guarantes.SM41QTo00 Gauge polythene sheet damp proofing membrane laid over hardcore bed, laid in minimum 150mm side laps; (measured net - no allowances made for laps) - Allow for laps.SM45	_						
H Sides: strip footing. SM 8 J Edges: floor slab, 75 - 150mm wide. LM 20 BRC Fabric mesh reinforcement Ref. A142 laid in concrete surface bed with minimum 150mm side and end laps (measured nett - no allowances made foc laps: including bends tying wire, and distance blocks) - Allow for laps and connection to existing mesh reinforcement. SM 45 K To floor slab. SM 45 Approved load bearing square shaped natural stones from. approved quary minimum crushing strength 7.5. N/mm2. medium chiel dressed on both sides, built to courses in cement/ sand (1:3) mortar: as described in:: SM 29 L 200mm Thick walling. SM 29 M 300mm Thick approved quality murram blinding to surfaces of hardcore filling in making up levels; laid, well levelled and compacted in 150 mm thick (maximum) layers. SM 41 P Termidor 25EC Anti-termite chemical treatment, or other equal and approved quality murram blinding to surfaces of hardcore, rolled smooth. SM 41 P Anti-termite treatment SM 41 Q 1000 Gauge polythme sheet damp proofing membrane laid over hardcore bed, laid in minimum 150mm side laps; (measured nett - no allowances made for laps) - Allow for laps. SM 41	F	Sides: column bases.	SM	8			
J Edges: floor slab, 75 - 150mm wide LM 20 BRC Fabric mesh reinforcement Ref. A142 laid in concrete. surface bed with minimum 150mm side and end laps (measured nett - no allowances made for laps; including bends tying wite. and distance blocks) - Allow for laps and connection to existing mesh reinforcement. SM 45 K To floor slab. SM 45 Approved load bearing square shaped natural stones from approved quary minimum crushing strength 7.5 N/mm2. medium chisel dressed on both sides, built to courses in cement/ sand (1:3) mortar, as described in:- L SM 29 M 300mm Thick hardcore filling in making up levels; laid, well levelled and compacted in 150 mm thick (maximum) layers. SM 41 Binding SM 51 N S0mm Thick approved quality murram blinding to surfaces of hardcore, rolled smooth. SM 41 P Termidor 25EC Anti-termite chemical treatment, or other equal and approved anti-termite insecticid: applied by approved professional pest control specialist: applied stricty in accordance with the manufacturer's instructions: 10 year guarantee. SM 41 Q 1000 Gauge polythene sheet damp proofing membrane laid over hardcore bed, laid in minimum 150mm side laps; (measured nett - no allowances made for laps) - Allow for laps. SM 45	G	Sides: columns.	SM	5			
BRC Fabric mesh reinforcement RE, A142 laid in concrete. surface bed with minimum 150mm side and end laps (measured nett - no allowances made for laps; including bends tying wire, and distance blocks) - Allow for laps and connection to existing, mesh reinforcement. SM 45 K To floor slab. SM 45 Approved load bearing square shaped natural stones from, approved quary minimum crushing strength 7.5.N/mm2, medium chisel dressed on both sides, built to courses in cement/ sand (1:3) mortar, as described in:- SM 29 L 200mm Thick walling. SM 29 Hardcore SM 41 SOM Thick hardcore filling in making up levels; laid, well levelled and compacted in 150 mm thick (maximum) layers. SM 41 N SOmm Thick approved quality murram blinding to surfaces of hardcore, rolled smooth. SM 41 P Termidor 25EC Anti-termite insecticide: applied by approved professional pest control specialist: applied strictly in accordance with the manufacturer's instructions: 10 year guarantee. SM 41 Q 1000 Gauge polythene sheet damp proofing membrane laid over hardcore bed, laid in minum 150mm side laps; (measured nett - no allowances made for laps) - Allow for laps. SM 45	Н	Sides: strip footing.	SM	8			
surface bed with minimum 150mm side and end laps (measured nett - no allowances made for laps; including bends tying wire, and distance blocks) - Allow for laps and connection to existing mesh.reinforcement.SM45KTo floor slab.SM45Approved load bearing square shaped natural stones from approved quary minimum crushing strength 7.5 N/mm2, medium chisel dressed on both sides, built to courses in cement/sand (1:3) mortar, as described in:: 200mm Thick valling.SM29L200mm Thick valling.SM29M300mm Thick hardcore filling in making up levels; laid, well levelled and compacted in 150 mm thick (maximum) layers.SM41NSomm Thick approved quality murram blinding to surfaces of hardcore, rolled smooth.SM41PTermite treatment professional pest control specialist applied strictly in a cordance with the manufacturer's instructions: 10 year guarantee.SM41QDamp.Proof Membrane lood Gauge polythene sheet damp proofing membrane laid over hardcore bed, laid in minimum 150mm side laps; (measured nett - no allowances made for laps) - Allow for laps.SM45	J	Edges: floor slab, 75 - 150mm wide	LM	20			
approved quarry minimum crushing strength 7.5 N/mm2. medium chisel dressed on both sides, built to courses in cement/ sand (1:3) mortar, as described in:: SM 29 L 200mm Thick walling. SM 29 M 300mm Thick hardcore filling in making up levels; laid, well levelled and compacted in 150 mm thick (maximum) layers. SM 41 N Somm Thick approved quality murram blinding to surfaces of hardcore, rolled smooth. SM 41 P Termidor 25EC Anti-termite chemical treatment, or other equal and approved anti-termite insecticide: applied by approved professional pest control specialist: applied strictly in accordance with the manufacturer's instructions: 10 year guarantee . SM 41 Q Damp Proof Membrane 1000 Gauge polythene sheet damp proofing membrane laid over hardcore bed, laid in minimum 150mm side laps; (measured nett - no allowances made for laps) - Allow for laps. SM 45	K	surface bed with minimum 150mm side and end laps (measured nett - no allowances made for laps; including bends tying wire and distance blocks) - Allow for laps and connection to existing mesh reinforcement.		45			
Hardcore 300mm Thick hardcore filling in making up levels; laid, well levelled and compacted in 150 mm thick (maximum) layers. SM Blinding N S0mm Thick approved quality murram blinding to surfaces of hardcore, rolled smooth. P Termidor 25EC Anti-termite chemical treatment, or other equal and approved anti-termite insecticide: applied by approved professional pest control specialist: applied strictly in accordance with the manufacturer's instructions: 10 year guarantee. Q Damp Proof Membrane 1000 Gauge polythene sheet damp proofing membrane laid over hardcore bed, laid in minimum 150mm side laps; (measured nett - no allowances made for laps) - Allow for laps. SM 45	1	approved quarry minimum crushing strength 7.5 N/mm2, medium chisel dressed on both sides, built to courses in cement/ sand (1:3) mortar; as described in:-	SM	29			
M300mm Thick hardcore filling in making up levels; laid, well levelled and compacted in 150 mm thick (maximum) layers.SM41NBlinding S0mm Thick approved quality murram blinding to surfaces of hardcore, rolled smooth.SM41PAnti-termite treatment Termidor 25EC Anti-termite chemical treatment, or other equal and approved anti-termite insecticide: applied by approved professional pest control specialist: applied strictly in accordance with the manufacturer's instructions: 10 year guarantee.SM41QDamp Proof Membrane 1000 Gauge polythene sheet damp proofing membrane laid over hardcore bed, laid in minimum 150mm side laps; (measured nett - no allowances made for laps) - Allow for laps.SM45	-		5111	LJ			
N 50mm Thick approved quality murram blinding to surfaces of hardcore, rolled smooth. SM 41 P Anti-termite treatment Termidor 25EC Anti-termite chemical treatment, or other equal and approved anti-termite insecticide: applied by approved professional pest control specialist: applied strictly in accordance with the manufacturer's instructions: 10 year guarantee. SM 41 Q Damp Proof Membrane 1000 Gauge polythene sheet damp proofing membrane laid over hardcore bed, laid in minimum 150mm side laps; (measured nett - no allowances made for laps) - Allow for laps. SM 45	М	300mm Thick hardcore filling in making up levels; laid, well	SM	41			
PTermidor 25EC Anti-termite chemical treatment, or other equal and approved anti-termite insecticide: applied by approved professional pest control specialist: applied strictly in accordance with the manufacturer's instructions: 10 year guarantee. SM41QDamp Proof Membrane 1000 Gauge polythene sheet damp proofing membrane laid over hardcore bed, laid in minimum 150mm side laps; (measured nett - no allowances made for laps) - Allow for laps.SM45	N	50mm Thick approved quality murram blinding to surfaces of	SM	41			
Q 1000 Gauge polythene sheet damp proofing membrane laid over hardcore bed, laid in minimum 150mm side laps; (measured nett - no allowances made for laps) - Allow for laps. SM 45		Termidor 25EC Anti-termite chemical treatment, or other equal and approved anti-termite insecticide: applied by approved professional pest control specialist: applied strictly in accordance with the manufacturer's instructions: 10 year	SM	41			
CARRIED TO COLLECTION	Q	1000 Gauge polythene sheet damp proofing membrane laid over hardcore bed, laid in minimum 150mm side laps;	SM	45			
		CARRIED TO COLLECTION					

		UNIT	QTY	RATE	KSHS. CTS.
А	<u>Plinth Finish</u> 16mm Thick cement/sand (1:3) render to plinth; wood float finish.	SM	6		
В	Approved bituminous paint to rendered plinths.	SM	6		
С	<u>Precast Concrete Slabs</u> 600 x 600 x 80 mm Thick precast concrete paving slabs square patterns pointed in cement/sand (1:4) mortar and bedded on 50 mm sand bed on and including hardcore bed.	SM	20		
	CARRIED TO COLLECTION				
	COLLECTION				
	Brought forward from Bill 2/S5/1				
	Brought forward from Bill 2/S5/2				
	Brought down from above				
	TOTAL				
	SUBSTRUCTURES				
	CARRIED TO SUMMARY OF SECTION NO. 5				

Reinforced ofSawn formwerASides and sorBSides: columnBar reinforceincluding_custirrupsCAssorted.Vibrated reinDRing beams.EColumns.Structural SiAll steel wornprimer beforPrices shall inposition andplates, bracksundries is agthey are attaManager's diThe following1,500mm Higsteel gusset pand 4 No. 25(m.s): stanchiD100 x 100 x 44E60 x 60 x 4mFEittingsF250 x 250 x 6(2 No. to anddrilling of 4 NG25mm Diame		UNIT	QTY	RATE	KSHS. CTS.
ELEMENT NSUPERSTRUReinforced fReinforced fSides and sorBSides: columnBar reinforceincluding_custirrupsCAssorted.Vibrated reinDRing beams.EColumns.BStructural SiAll steel wornprimer beforPrices shall inposition andplates, bracksundries is authey are attaManager's diThe following1,500mm Higsteel gusset fand 4 No. 25(m.s); stanchiD100 x 100 x 40E60 x 60 x 4mF250 x 250 x 60(2 No. to anddrilling of 4 hG25mm Diame	<u>DN NO. 5</u>				
ELEMENT NSUPERSTRUReinforced fReinforced fSides and sorBSides: columnBar reinforceincluding_custirrupsCAssorted.Vibrated reinDRing beams.EColumns.BStructural SiAll steel wornprimer beforPrices shall inposition andplates, bracksundries is authey are attaManager's diThe following1,500mm Higsteel gusset jand 4 No. 25(m.s): stanchiD100 x 100 x 40E60 x 60 x 4mF250 x 250 x 60(2 No. to anddrilling of 4 No.G25mm Diame					
SUPERSTRUReinforced ofReinforced ofSides and soreBSides: columnBar reinforceincluding_custirrupsCAssorted.Vibrated reinDRing beams.EColumns.Structural SiAll steel wornprimer beforPrices shall inposition andplates, bracksundries is agthey are attaManager's diThe following1,500mm Higsteel gusset painand 4 No. 25(m.s.): stanchiD100 x 100 x 40E60 x 60 x 4mF250 x 250 x 60(2 No. to anddrilling of 4 No.G25mm Diame					
Reinforced ofASawn formwerSides and sorBSides: columnBar reinforceincluding_custirrupsCAssorted.Vibrated reinDRing beams.EColumns.EColumns.Structural SiA// steel wornprimer beforPrices shall inposition andplates, bracksundries is agthey are attaManager's diThe following1,500mm Higsteel gusset jand 4 No. 25(m.s): stanchiD100 x 100 x 4E60 x 60 x 4mFFittingsFSto x 250 x 6(2 No. to anddrilling of 4 NG25mm Diame	<u>NT NO. 2</u>				
 A Sawn formwa Sides and so Sides and so Sides: column Bar reinforce including cu stirrups C Assorted. Vibrated rein Ring beams. E Columns. E Columns. Structural Si All steel worm primer befor Prices shall in position and plates, brack sundries is au they are atta Manager's di Its (manager's di Its (<u>STRUCTURES</u>				
ASides and solBSides: columnBar reinforce including_cu stirrupsCAssorted.Vibrated reinDRing beams.EColumns.EColumns.BStructural Si All steel worn primer befor Prices shall in position and plates, brack sundries is ag they are atta Manager's diDIne following steel gusset p and 4 No. 25 (m.s): stanchiD100 x 100 x 4 E 60 x 60 x 4mF250 x 250 x 6 (2 No. to and drilling of 4 No.	rced Concrete Superstructures				
 B Sides: column Bar reinforce including curstirrups C Assorted. Vibrated rein D Ring beams. E Columns. E Columns. Structural Sting beams. E Columns. Structural Sting beams. E Columns. Structural Sting beams. E Columns. The following 1,500 mm Hig steel gusset pand 4 No. 25 (m.s); stanchi D 100 x 100 x 44 E 60 x 60 x 4m F 1250 x 250 x 60 (2 No. to and drilling of 4 No. 25 (m.s); stanchi 	ormwork: to				
Bar reinforce including_cu stirrups C Assorted. Vibrated rein D Ring beams. E Columns. Structural Si All steel worn primer befor Prices shall in position and plates, brack sundries is ag they are atta Manager's di The following 1,500mm Hig steel gusset parts and 4 No. 25 (m.s); stanchi D 100 x 100 x 4 E 60 x 60 x 4m F 250 x 250 x 6 (2 No. to and drilling of 4 N	nd soffits: beams.	SM	16		
C Assorted. Vibrated rein D Ring beams. E Columns. E Columns. Structural St All steel word primer befor Prices shall in position and plates, brack sundries is au they are atta Manager's di The following 1,500mm Hig steel gusset p and 4 No. 25 (m.s): stanchi D 100 x 100 x 4 E 60 x 60 x 4m F 250 x 250 x 6 (2 No. to and drilling of 4 N	olumns.	SM	5		
C Assorted. Vibrated rein D Ring beams. E Columns. E Columns. Structural St All steel word primer befor Prices shall in position and plates, brack sundries is au they are atta Manager's di The following 1,500mm Hig steel gusset p and 4 No. 25 (m.s): stanchi D 100 x 100 x 4 E 60 x 60 x 4m Fittings F 250 x 250 x 6 (2 No. to and drilling of 4 N	forcement: High tensile reinforcement to BS. 4461				
CAssorted.Vibrated reinDRing beams.EColumns.BStructural SiAll steel wornprimer beforPrices shall inposition andplates, bracksundries is agthey are attaManager's diThe following1,500mm Higsteel gusset 1and 4 No. 25(m.s): stanchiD100 x 100 x 4E60 x 60 x 4mFittingsF250 x 250 x 6(2 No. to anddrilling of 4 NG25mm Diame	ng cutting bending overlaps spacer blocks and tying				
DRing beams.EColumns.EColumns.Structural Si All steel worn primer beforn Prices shall in position and plates, brack sundries is au they are atta Manager's daThe following steel gusset p and 4 No. 25 (m.s); stanchiD100 x 100 x 40E60 x 60 x 4mF250 x 250 x 6 (2 No. to and drilling of 4 NG25mm Diame		KG	176		
EColumns.Structural StAll steel word primer befor Prices shall in position and plates, brack sundries is au they are atta Manager's diThe following steel gusset p and 4 No. 25 (m.s): stanchiD100 x 100 x 4E60 x 60 x 4mFittings (2 No. to and drilling of 4 NG25mm Diame	d reinforced concrete class 25/20 in:-				
Structural SiAll steel wordprimer beforPrices shall inposition andplates, bracksundries is authey are attaManager's diThe following1,500mm Higsteel gusset pand 4 No. 25(m.s); stanchiD100 x 100 x 44E60 x 60 x 4mFittingsF250 x 250 x 6(2 No. to anddrilling of 4 NG25mm Diame	eams.	СМ	2		
All steel word primer beford Prices shall in position and plates, brack sundries is au they are attan Manager's data The following 1,500mm Hig steel gusset p and 4 No. 25 (m.s); stanchiD100 x 100 x 40 ED100 x 100 x 40 EF250 x 250 x 60 (2 No. to and drilling of 4 N G	ns.	СМ	1		
All steel word primer beford Prices shall if position and plates, brack sundries is au they are attand Manager's data The following 1,500mm Hig steel gusset p and 4 No. 25 (m.s); stanchiD100 x 100 x 40 ED100 x 100 x 40 EF250 x 250 x 60 (2 No. to and 					
primer beforPrices shall inposition andplates, bracksundries is authey are attaManager's diThe following1,500mm Higsteel gusset pand 4 No. 25(m.s); stanchiD100 x 100 x 4E60 x 60 x 4mFittingsF250 x 250 x 6(2 No. to anddrilling of 4 hG25mm Diame	ural Steel Superstructures I work shall be primed with two coats zinc chromate				
position and plates, brack sundries is a they are atta 	before fixing and touched up with one coat after fixing.				
plates, bracksundries is agthey are attaManager's diThe following1,500mm Higsteel gusset pand 4 No. 25(m.s); stanchiD100 x 100 x 4E60 x 60 x 4mFittingsF250 x 250 x 6(2 No. to anddrilling of 4 NG25mm Diame	shall include cost of steel members, assembling, fixing in				
sundries is ag they are atta Manager's di The following 1,500mm Hig steel gusset p and 4 No. 25 (m.s); stanchi D 100 x 100 x 4 E 60 x 60 x 4m Fittings F 250 x 250 x 6 (2 No. to and drilling of 4 N	n and of all associated gusset plates, cleats, caps, splice				
they are atta Manager's di The following 1,500mm Hig steel gusset p and 4 No. 25 (m.s): stanchi D 100 x 100 x 4 E 60 x 60 x 4m Fittings F 250 x 250 x 6 (2 No. to and drilling of 4 N G 25mm Diame	brackets, stiffeners and any other sundries; weight of the as is aggregated with the weight of the member to which				
Manager's diThe following1,500mm Higsteel gusset iand 4 No. 25(m.s): stanchiD100 x 100 x 4E60 x 60 x 4mFittingsF250 x 250 x 6(2 No. to anddrilling of 4 NG25mm Diame	e attached; All to be in accordance to the Project				
1,500mm Hig steel gusset ; and 4 No. 25 (m.s); stanchi D 100 x 100 x 4 E 60 x 60 x 4m <u>Fittings</u> F 250 x 250 x 6 (2 No. to and drilling of 4 N G 25mm Diame	er's details and approval				
steel gusset iand 4 No. 25(m.s); stanchiD100 x 100 x 4E60 x 60 x 4mF250 x 250 x 6(2 No. to and drilling of 4 NG25mm Diame	lowing in Grade 43A structural steel:-				
and 4 No. 25 (m.s); stanchi D 100 x 100 x 4 E 60 x 60 x 4m F 250 x 250 x 6 (2 No. to and drilling of 4 No. 4) G 25mm Diame	m High steel stanchions, with 250 x 250 x 6mm thick				
(m.s); stanchi D 100 x 100 x 4 E 60 x 60 x 4m Fittings 250 x 250 x 6 (2 No. to and drilling of 4 N) G	usset plates (m.s) welded to top and bottom of stanchion,	-			
 D 100 x 100 x 4 E 60 x 60 x 4m <u>Fittings</u> F 250 x 250 x 6 (2 No. to and drilling of 4 N G 25mm Diame 	No. 25mm diameter x 250mm long steel anchor bolts tanchion bottom bolted to stub column, to:-				
E 60 x 60 x 4m <u>Fittings</u> F 250 x 250 x 6 (2 No. to and drilling of 4 N G 25mm Diame					
Fittings F 250 x 250 x 6 (2 No. to and drilling of 4 N G 25mm Diame	00 x 4mm Thick SHS columns.	KG	81		
F 250 x 250 x 6 (2 No. to and drilling of 4 N G 25mm Diame	x 4mm thick RHS tie beams.	KG	159		
(2 No. to and drilling of 4 N G 25mm Diame					
drilling of 4 f G 25mm Diame	50 x 6mm thick MS gusset plate welded to SHS columns,	NO	10		
	to anchor trusses, 2 No. to anchor foundation); including of 4 No. holes for bolts.	NO	16		
	Diameter 250mm long bolts with head, nut and washer.	NO	32		
Painting	đ				
H Prepare and	e and apply 3 coats of gloss oil paint to metal, 300 - n (max.) girth.	LM	26		
TOTAL					
SUPERSTRU	STRUCTURES				

SECTION NO. 5 WASTE CUBICLE ELEMENT NO. 3 WALLING A pproved load bearing square shaped natural stones from approved dumy, machine cut an bath sides, built to course in the second dumy, machine cut an bath sides, built to course in the pop ion at entry alternate course for walling less than 200mm indice: a described in: A 200mm Thick walling: Externally. SM 200mm Wide. UM 200mW W	ITEM		UNIT	QTY	RATE	KSHS. CTS.
ELEMENT NO. 3 WALLING Approved load bearing square shaped natural stones from approved duary. machine cut on both sides, built to courses in the port soul and labour and materials in awas filling, including, memory alternate course for walling less than 200mm. Thick are described in: SM 27 A 200mm Thick walling. Externally. SM 27 Hessian based bituminous felt 3 ply membrane damp proof. course and the thing is greater shaped natural stones from including greater and and (1:4) mortar: LM 20 B 200 mm Wide. LM 20 C Recently cash and thin tommsteel bars: 300 x 100 mm Thick course jalout on the think and thin tomm steel bars: 300 x 100 mm Thick course jalout on the through and the thorated bedded in cement stand (1:3) mortar. To Planters and Kitchen Yard dwarf wall. LM 20 C TotaL TotaL LM 20		SECTION NO. 5				
ELEMENT NO. 3 MALLING Approved load bearing square shaped natural stones from: spored quary, machine cut on both sides built to course in tenforcing with 20 gauge galaxies dmil steele built for gauge natural stones from: spored sectible difference SM 27 A 200mm Thick walling. Externally. SM 27 Hessian based bituminous felt 3 ply membrane damp proof. course or other equal approved damp-proof course. laid on and including centent and sand (1/3).mortar: LM 20 B 200 mm Wide. LM 20 C Precast/ Cast insitu concrete class 20.including moulds and. formwork and reinforced with 10mm tate! basis: a00 x 100 mm Thick coups play cut and twice throated! bedded in cenent/ sand (1:3) mortar. To Planters and Kitchen LM 20 Vari dwarf wail. LM 20 20 TotaL TotaL LM 20						
WALLING Approved load bearing square shaped natural stones from approved quary, machine cut on both sides, built to courses in, response will and labour and materials in easiers filing including, reinforcing with 20 gauge galvanised mild steel butterfly tie hoop iron at every alternate course for walling less than 200mm, thick, as described in: SM 27 A 200mm Thick walling. Externally. SM 27 Hessian based bituminous felt 3 ply membrane damp proof. course in including cement and sand (14) membrane damp proof. including cement and sand (14) membrane damp proof. S00 mm Wide. UM 20 B 200 mm Wide. UM 20 C The easier cance of the equal approved damp. proof course. laid on and. including and leasier and the leasier. UM 20 300 x 100 mm Thick coping: splay cut and twice throated: bedded in cement of sand (13) motrar. To Planters and Kitchen Vari dwarf wall. UM 20 C Marking dwarf wall. UM 20 Vari dwarf wall. UM 20						
Approved load bearing square shaped natural stones from approved quary, machine cut on both sides, built to courses in. rement/ sand (13) motar, complete with fair raking cutting to top of wall and labour and materials in exercisifing, including. http://s.ad.decribed.in: SM 27 A 200mm Thick walling. Externally. SM 27 Hessian based bituminous fielt 3 ply membrane damp proof. course or other equal approved damp-proof course: laid on and including cement and sand (1/4) montar: LM 20 B 200 mm Wide. LM 20 C 300 x 100 mm Thick coping: splay cut and twice throated: bedded in cement/ sand (1:3) mortar. To Planters and Kitchen LM 20 Varid dwarf wall. SM 20 SM 20		ELEMENT NO. 3				
approved quarry, machine cut on both sides, built to courses in. sement/sand (1:3) motar. complete with fair raking cutting to hoto prior and every alternate course for walling less than 200mm thick; as described in: 200mm Thick walling. Externally. SM 200mm Thick copies for walling less than 200mm including cement and sand (1:4) mortar: B 200 mm Wide. LM 200 mm Wide. Precast/Cast insitu concrete class 20, including moulds and formoritar. To Planters and Kitchen SM 20 Yard dwarf wall. C Vard dwarf wall. Vard dwarf wall.		WALLING				
B including cement and sand (1:4) mortar: B 200 mm Wide. Precast/ Cast insitu concrete class 20, including moulds and formwork and reinforced with 10mm steel bars: C 300 x 100 mm Thick coping: splay cut and twice throated: bedded in cement/ sand (1:3) mortar. To Planters and Kitchen Yard dwarf wall. LM Vard dwarf wall. LM TotAL TotAL		approved quarry, machine cut on both sides, built to courses in cement/ sand (1:3) mortar; complete with fair raking cutting to top of wall and labour and materials in eaves filling; including reinforcing with 20 gauge galvanised mild steel butterfly tie hoop iron at every alternate course for walling less than 200mm thick; as described in:- 200mm Thick walling. Externally. Hessian based bituminous felt 3 ply membrane damp proof	SM	27		
C 300 × 100 mm Thick coping: splay cut and twice throated; bedded in cement/ sand (1:3) mortar. To Planters and Kitchen Yard dwarf wall.		including cement and sand (1:4) mortar:-				
C 300 x 100 mm Thick coping: splay cut and twice throated; bedded in cement/ sand (1:3) mortar. To Planters and Kitchen Yard dwarf wall. ToTAL	В	200 mm Wide.	LM	20		
	с	formwork and reinforced with 10mm steel bars: 300 x 100 mm Thick coping: splay cut and twice throated; bedded in cement/ sand (1:3) mortar. To Planters and Kitchen	LM	20		
		TOTAL				
CARRIED TO SUMMARY OF SECTION NO. 5						

ITEM		UNIT	QTY	RATE	KSHS. CTS.
	SECTION NO. 5				
	<u>WASTE CUBICLE</u>				
	ELEMENT NO. 4				
	ROOFING & RAINWATER DISPOSAL				
	(ALL PROVISIONAL)				
	Roof Covering				
А	IT5 26 gauge prepainted galvanized corrugated iron sheets with overall width of 1,020mm, effective cover width of 910mm and end laps of 250mm (all measured net): fixed to mild steel zed- purlins (m.s.) with and including nails or 8mm dia. corroshield self-tapping screws; with rubber washers and capping; complete with raking cutting as necessary; all fixed in accordance with manufacturer's printed instructions.	SM	56		
В	Ridge /hip cover accessory in IT5 profile 26 gauge; fixed in accordance with manufacturer's printed instructions.	LM	7		
	Roof Structure				
	All steel work shall be primed with two coats zinc chromate				
	primer before fixing and touched up with one coat after fixing.				
	Prices shall include cost of steel members, assembling, fixing in				
	position and of all associated gusset plates, cleats, caps, splice plates, brackets, stiffeners and any other sundries; weight of the				
	sundries is aggregated with the weight of the member to which				
	they are attached; All to be in accordance to the Project				
	Manager's details and approval				
	The following in Grade 43A structural steel, hoisted and fixed				
	approximately 4,000mm high, including truss to beam/ column				
	connection:				
	Independent members				
С	76.1mm Dia. x 3.25mm thick CHS upper chord, curved to profile	KG	67		
	(m.s).	KG	07		
D	Ditto, to lower chord.	KG	67		
E	48.3mm Dia. x 2.9mm thick CHS infils, curved to profile.	KG	48		
F	50 x 50 x 4mm Thick angle line bracing.	KG	60		
G	152.4 x 50.8 x 22 x 2mm Thick Z - purlins fixed to rafters with				
	and including purlin cleats at 1,300mm c/c, with and including	KG	241		
	all fixing labours and accessories.				
н	M16 antisug rods.	KG	30		
	CARRIED TO COLLECTION				

ITEM		UNIT	QTY	RATE	KSHS. CTS.
A	<u>Painting</u> Prepare and apply 3 coats of gloss oil paint to metal, 300 - 400mm (max.) girth.	LM	129		
	Rainwater Goods				
	14 Gauge galvanised mild steel primed and prepainted (m.s) gutters, pipes and fittings 250 x 300mm High purpose made box gutters, with and including colas lining, jointed with mastic and bolts and fixed to fascia boards (m.s) with and including approved brackets at 900mm centres, laid to falls to fulbora outlets (m.s).	LM	7		
с	Extra over for closed ends.	NO	2		
D	Extra over for 75mm fulbora outlets.	NO	2		
E	75mm Dia. Pressed steel rainwater down pipe jointed with hemp gasket and cold caulking compound fixed to columns with approved holderbats.	LM	6		
F	Extra over for swanneck.	NO	2		
G	Extra over for shoe.	NO	2		
н	Prepare and apply 3 coats gloss oil paint as "Crown Paint" or other equal approved equivalent to metal surfaces in approved colour to: Metal surfaces, generally.	SM	5		
	CARRIED TO COLLECTION				
	COLLECTION				
	Brought forward from Bill 2/S5/6				
	Brought down from above				
	TOTAL				
	ROOFING & RAINWATER DISPOSAL				
	CARRIED TO SUMMARY OF SECTION NO. 5				
		I			

		UNIT	QTY	RATE	KSHS. CTS.
	SECTION NO. 5				
	WASTE CUBICLE				
	<u>ELEMENT NO. 5</u>				
	DOORS				
	Mild Steel Doors				
	Purpose-made mild steel grille gate; comprising 50 x 50 x 2mm mild steel door frames, 40 x 25 x 2mm RHS forming the frames of the opening leaf and 25mm dia. vertical internal members welded at 100mm centres and including 300mm wide x 2mm thick M.S sheet fixed centrally to receive locks; all neatly cut, bent and welded to pattern; with one coat grey oxide primer and fixing to and making good masonry/ concrete surfaces; to Project Manager's detail				
	Door overall size 2,500 x 2,100 mm high; to Project Manager's detail.	NO	1		
В	<u>In mild steel</u> 50 x 50 x 2mm RHS frame bedded in masonry/ concrete surfaces.	LM	5		
	Three coats first quality gloss oil paint to Crown Paints or equal and approved:-				
С	To doors; both sides measured flat.	SM	6		
D	Ditto, 100 - 200mm girth.	LM	5		
	Supply and fix: 'UNION' or other equal approved ironmongery: matching screws: locks to include a set of 3 keys: available from their authorised local dealers; to Project Manager's approval; welded to frame. 100mm Soldered MS washered hinges.	PRS	3.0		
F	MS barrel bolt slide lock with padlock clasp.	NO	1		
	Heavy duty pull handles.	NO	2		
	TOTAL				
	DOORS				
	CARRIED TO SUMMARY OF SECTION NO. 5				

ITEM		UNIT	QTY	RATE	KSHS. CTS.
	SECTION NO. 5				
	WASTE CUBICLE				
	ELEMENT NO. 6				
	FINISHES				
	Floor Finishes				
А	Screed: cement and sand (1:4) on concrete: Power float finished 50mm Thick screed with approved integral dust proofing and concrete hardener additives; laid on concrete surface bed a.b.d to falls and cross falls; power floated finish, with and including	SM	45		
	all labours of floating and finishing.				
	Wall Finishes				
	Internal wall finishes				
	Plaster; 9mm first coat of cement, lime putty and sand (1:2:9); 4mm second coat of cement lime putty and sand (1:1:6); wood floated				
В	13mm Thick to concrete/ masonry surfaces.	SM	27		
	Prepare surfaces and apply three coats silk vinyl emulsion paint of approved colour as 'Crown Paints' or similar approved equivalent to:				
	Plastered surfaces.	SM	27		
	<u>External wall finishes</u>				
	Cement and sand(1:3) render:	614			
D	To concrete/ masonry surfaces.	SM	9		
	Painting and decoration Prepare and apply three coats of exterior quality emulsion				
	permacote paint with Teflon as "Crown Paints" or equal and approved equivalent; to rendered surfaces.	SM	9		
F	Key pointing Extra over walling for key pointing with neat half round recessed horizontal and flush vertical joints in cement and sand (1:4)	SM	27		
	mortar.	0			
	TOTAL				
	FINISHES				
	CARRIED TO SUMMARY OF SECTION NO. 5				

ITEM		UNIT QTY	RATE	KSHS.	CTS.
	SECTION NO. 5				
	WASTE CUBICLE				
	SECTION SUMMARY				
	ELEMENT				
1	SUBSTRUCTURES	:			
2	SUPERSTRUCTURES	:			
3	WALLING	:			
4	ROOFING & RAINWATER DISPOSAL	:			
5	DOORS	:			
6	FINISHES	:			
	TOTAL				
	WASTE CUBICLE				
	CARRIED TO SUMMARY OF BILL 2				

BILL 2; SECTION NO. 6:

EXTERNAL WORKS

SECTION NO. 5 SCETERNAL WORKS ELEMENT NO. 1 FINCING ALL PROVISIONAL) FINCING CALL PROVISIONAL) FINCING CALL PROVISIONAL) FINCING Discovered pits for fencing post bases; depth not exceeding 1,500 mm deeping free from water, mud and fallen materials. CM 16 B Discovered free from water, mud and fallen materials. CM 16 C Reinforced concrete class 20/20 aggregate as described in:- end including structs straining post every and a 30mm motised and data into mass concrete class 20/20 aggregate as described in:- end including structs straining posts every allow of the straining post every allow of a 30mm context and data into mass concrete class 20/20 aggregate as described in:- end including structs straining posts every allow of a 30mm motised and data into mass concrete class 20/20 aggregate as described in:- end including structs straining posts every allow of a 30mm motised and data into mass concrete class 20/20 aggregate as described in:- end including structs straining posts every allow of a 30mm motised and data into mass concrete class 20/20 aggregate as described in:- end including structs straining post every allow of a 30mm motised and data into mass concrete class 20/20 aggregate as described in- end including structs straining post every allow of a 30mm motised and ast including all above the ground and 30mm motised and ast including all above the ground and structs wateride bass with the find hall incleasing and accessionies. NO 275 F Fence Fine following in galvaniaed steal as "Wire Pr	ITEM		UNIT	QTY	RATE	KSHS. CTS.
FLEMENT NO.1 FERCING ALL PROVISIONAL) Eachworks Eachworks CM Backwate pits for frencing post bases; depth not exceeding 1,500 memory including maintaining and supporting sides and teeping free from water, mud and fallen materials. CM B Disposal teeping free from water, mud and fallen materials. CM C Fencing Posts CM In precast Concrete: CM 14 Pencing Posts CM 14 In precast Concrete: CM 14 In our dign statuses on the deposits overall height 2.400mm hight 2.400		SECTION NO. 6				
ELEMENT NO.1 ENCING ALL PROVISIONALJ Earthworks Earthworks CM Earthworks CM B Disposal CA Encode concrete class 20/20 aggregate as described in:- fencing posts bases. CM CA Encing Posts CA Encing Posts CA Encing Posts CD In precase concrete: 10 100 migh above the ground and 300mm mortised and cast into migh above the ground and 300mm mortised and cast incoluding all labours of cutting and jointing, and all necessary reinforcement. NO E The following in galvanised steel as "Wire Products" or other stating posts with and including all fixing iabours and accessories. SM 1.470 F 12.5 G x 3 No. tension wire strands pulse (ms). SM 1.470 zteel hook stirrups fixed to timber poles (ms). LM 2.100		EXTERNAL WORKS				
FENCING (ALL PROVISIONAL) Earthworks						
(ALL PROVISIONAL) Earthworks Excavations Excavations A Excavate pits for fencing post bases; depth not exceeding 1,500 mm deep including maintaining and supporting sides and keeping free from water, mud and fallen materials. CM 16 Disposal C.M 16 B Load and cart away surplus excavated materials and dispose where directed. CM 16 Concrete Works CM 16 E Reinforced concrete class 20/20 aggregate as described in:: CM 14 E In precast concreter. CM 14 D 100 × 100mm High cranked posts, overall height 2.400mm high; 2.100m high above the ground and 300mm mortised and cast into mass concrete class 20 bases (m.s.): fixed at 3.0m centres and including stuts to straining posts event 31.0m c/c, with and including stuts to straining posts event 31.0m c/c, with and including all labours of cutting and jointing, and all necessary reinforcement. NO 275 F 11 G x 4mm (50 × 50mm) & 6ft High chain-link fencing, fixed to straining posts event and including all fixing labours and accessories. SM 1.470 F 12.5 G x 3 No. tension wire strands pulled through and including all fixing labours and accessories. SM 1.470 F 12.5 G x 3 No. tension wire strands pulled through and including all fixing labours for this straines fixed to timb		ELEMENT NO. 1				
A Excavations A Excavations B Excavations pois for forcing post bases; depth not exceeding 1,500 mm deep including maintaining and supporting sides and keeping free from water, mud and fallen materials. CM 16 B Disposal CM 16 Concrete Works CM 16 C Fencing Posts CM 14 Fencing Posts CM 14 D 100x 100mm High cranked posts, overall height 2,400mm high; 2,100mm High cranked post as every 180m c/c, with and including at labours of cutting and jointing, and all necessary reinforcement. No 275 F 11 G x 4mm (50 x 50mm) x 6ft High chain-link fencing, fixed to 3M SM 1,470 accessories. F 12 S G x 3 No. tension wire strands pulled through and including LM LM 2,100 F 12 S G x 3 No. tension wire strands pulled through and including LM LM 2,100 F 12 S G x		FENCING				
A Excavations Lexavate pits for fencing post bases; depth not exceeding 1,500 mm deep including maintaining and supporting sides and keeping free from water, mud and fallen materials. CM 16 B Load and cart away surplus excavated materials and dispose where directed. CM 16 C Reinforced concrete class 20/20 aggregate as described in:: CM 14 Fencing Posts CM 14 D 100x 100mm High cranked posts, overall height 2,400mm high; 2,100m high bacve the ground and 300mm mortised and cast into mass concrete class 20 bases (m.s.); fived at 3.0m centers and including struts to staining posts very 180m c/c; with and including all labours of cutting and jointing, and all necessary reinforcement. No 275 Fence The following in galvanised steel as "Wire Products" or other. equal and approved equivalent: SM 1,470 E 11 G x 4mm (50 x 50mm) x 6ft High chain-link fencing, fixed to straining posts with and including all fixing labours and accessories. SM 1,470 F 12.5 G x 3 No: tension wire strands pulled through and including strut to timber poles (m.s). LM 2,100		(ALL PROVISIONAL)				
A Excavate pits for fencing post bases; depth not exceeding 1,500 mm deep including maintaining and supporting sides and keeping free from water, mud and fallen materials. CM 16 B Load and cart away surplus excavated materials and dispose where directed. CM 16 C Reinforced concrete class 20/20 aggregate as described in:- Fencing Posts CM 14 D In precast concrete: 100 x 100m High cranked posts, overall height 2,400mm high; 2,100m high above the ground and 300mm motised and cast into mass concrete class 20 posts every 18.0m c/c with and including structs to straining posts every 18.0m c/c with and including structs to straining posts every 18.0m c/c with and including all abours of cutting and jointing, and all necessary reinforcement. NO 275 E The following in galvanised steel as "Wire Products" or other: equal and approved equivalent: 11 G x 4mm (50 x 50mm) x 6ft High chain-link fencing, fixed to straining posts with and including all fixing labours and accessories. SM 1.470 F 12.5 G x 3 No. tension wire strands pulled through and including steel hook stirrups fixed to timber poles (m.5). LM 2,100		<u>Earthworks</u>				
Execute pincluding maintaining and supporting sides and keeping free from water, mud and fallen materials. CM 16 B Disposal CM 16 Concrete Works CM 16 Concrete Works CM 16 C Fencing Posts CM 14 D In precast concrete: CM 14 D 100 x 100mm High crower and posts, overall height 2,400mm high, 2,100m high above the ground and 300mm mortised and cast into mass concrete class 20 bases (m.s.); fixed at 3.0m centres and including atrust to straining posts servery 18.0m c/c, with and including atrust to straining posts every 18.0m c/c, with and including all labours of cutting and jointing, and all necessary reinforcement. NO 275 E The following in galvanised steel as "Wire Products" or other. equal and approved equivalent: SM 1,470 E The following in galvanised steel as "Wire Products" or other. equal and approved equivalent: SM 1,470 F 12.5 G x 3 No. tension wire strands pulled through and including steel hook stirrups fixed to timber poles (m.s). SM 1,470 F 12.5 G x 3 No. tension wire strands pulled through and including steel hook stirrups fixed to timber poles (m.s). LM 2,100		Excavations				
B Load and cart away surplus excavated materials and dispose where directed. CM 16 Concrete Works Reinforced concrete class 20/20 aggregate as described in:-Fencing post bases. CM 14 C Fencing Posts CM 14 D 100 x100mn High cranked posts, overall height 2,400mn high; 2,100m high boxe the ground and 300mm mortised and cast into mass concrete class 20 bases (m.s.); fixed at 3.0m centres and including strus to straining posts every 18.0m c/c; with and including all labours of cutting and jointing, and all necessary reinforcement. NO 275 Encce The following in galvanised steel as "Wire Products" or other equal and approved equivalent: SM 1,470 E 11 S x 4mm (50 x 50mm) x 6ft High chain-link fencing, fixed to straining posts with and including all fixing labours and accessories. SM 1,470 F 12.5 G x 3 No. tension wire strands pulled through and including steel hook stirrups fixed to timber poles (m.s). LM 2,100	A	mm deep including maintaining and supporting sides and	СМ	16		
C Reinforced concrete class 20/20 aggregate as described in:- Fencing post bases. CM 14 D In precast concrete:: 100 x 100mm High cranked posts, overall height 2,400mm high; 2,100m high above the ground and 300mm mortised and cast into mass concrete class 20 bases (m.s.); fixed at 3.0m centres and including stutis to straining posts every 18.0m /cr, with and including stutis to straining posts every 18.0m /cr, with and including stutis to straining and jointing, and all necessary reinforcement. NO 275 E 11 G x 4mm (50 x 50mm) x 6ft High chain-link fencing, fixed to straining posts with and including all fixing labours and accessories. SM 1,470 F 12.5 G x 3 No. tension wire strands pulled through and including steel hook stirrups fixed to timber poles (m.s). LM 2,100 TOTAL TOTAL TOTAL Interval Interval		Load and cart away surplus excavated materials and dispose	СМ	16		
C Fencing post bases. CM 14 Fencing Posts In precast concrete:- 100 × 100mm High cranked posts, overall height 2,400mm high; 2,100m High cranked posts, overall height 2,400mm high; NO 275 D 2,100m high above the ground and 300mm mortised and cast into mass concrete class 20 bases (m.s.); fixed at 3.0m centres and including struts to straining posts every 18.0m c/c; with and including all labours of cutting and jointing, and all necessary reinforcement. NO 275 Fence The following in galvanised steel as "Wire Products" or other. equal and approved equivalent: NI 1,470 E The following struth and including all fixing labours and accessories. SM 1,470 F 12.5 G x 3 No. tension wire strands pulled through and including steel hook stirrups fixed to timber poles (m.s). LM 2,100 TOTAL TOTAL Implementation of the structure fixed to timber poles (m.s). Implementation of the structure fixed to timber poles (m.s).		Concrete Works				
In precast concrete:- 100 × 100mm High cranked posts, overall height 2,400mm high; 2,100m high above the ground and 300mm mortised and cast into mass concrete class 20 bases (m.s.); fixed at 3.0m centres and including struts to straining posts every 18.0m c/c; with and including all labours of cutting and jointing, and all necessary reinforcement. NO 275 Fence The following in galvanised steel as "Wire Products" or other. equal and approved equivalent: E NI G x 50mm) x 6ft High chain-link fencing, fixed to straining posts with and including all fixing labours and accessories. SM 1,470 F 12.5 G x 3 No. tension wire strands pulled through and including steel hook stirrups fixed to timber poles (m.s). LM 2,100			СМ	14		
D 100 x 100mm High cranked posts, overall height 2,400mm high; 2,100m high above the ground and 300mm mortised and cast into mass concrete class 20 bases (m.s.); fixed at 3.0m centres and including strust to straining posts every 18.0m c/c; with and including all labours of cutting and jointing, and all necessary reinforcement. NO 275 Fence The following in galvanised steel as "Wire Products" or other. equal and approved equivalent: NO SM 1,470 E 11 G x 4mm (50 x 50mm) x 6ft High chain-link fencing, fixed to straining posts with and including all fixing labours and accessories. SM 1,470 F 12.5 G x 3 No. tension wire strands pulled through and including steel hook stirrups fixed to timber poles (m.s). LM 2,100		Fencing Posts				
The following in galvanised steel as "Wire Products" or other equal and approved equivalent: I1 G x 4mm (50 x 50mm) x 6ft High chain-link fencing, fixed to straining posts with and including all fixing labours and accessories. SM 1,470 F 12.5 G x 3 No. tension wire strands pulled through and including steel hook stirrups fixed to timber poles (m.s). LM 2,100	D	100 x 100mm High cranked posts, overall height 2,400mm high; 2,100m high above the ground and 300mm mortised and cast into mass concrete class 20 bases (m.s.); fixed at 3.0m centres and including struts to straining posts every 18.0m c/c; with and including all labours of cutting and jointing, and all necessary	NO	275		
E 11 G x 4mm (50 x 50mm) x 6ft High chain-link fencing, fixed to straining posts with and including all fixing labours and accessories. SM 1,470 F 12.5 G x 3 No. tension wire strands pulled through and including steel hook stirrups fixed to timber poles (m.s). LM 2,100 TOTAL TOTAL Image: constraint of the strand straint of the straint of th		Fence				
E 11 G x 4mm (50 x 50mm) x 6ft High chain-link fencing, fixed to straining posts with and including all fixing labours and accessories. SM 1,470 F 12.5 G x 3 No. tension wire strands pulled through and including steel hook stirrups fixed to timber poles (m.s). LM 2,100 TOTAL TOTAL Image: constraint of the strand straint of the straint of th		The following in galvanised steel as "Wire Products" or other				
steel hook stirrups fixed to timber poles (m.s).	Е	equal and approved equivalent: 11 G x 4mm (50 x 50mm) x 6ft High chain-link fencing, fixed to straining posts with and including all fixing labours and	SM	1,470		
	F		LM	2,100		
I FENCING						
		FENCING				
CARRIED TO SUMMARY OF SECTION NO. 6		CARRIED TO SUMMARY OF SECTION NO. 6				

ITEM		UNIT	QTY	RATE	KSHS. CTS.
	SECTION NO. 6				
	EXTERNAL WORKS				
	ELEMENT NO. 2				
	PARKING, PAVED SIDEWALK, LOADING ZONE				
	A. Site Clearance and Top soil Stripping				
A	Clear site including removal of trees, hedges, bushes and other vegetation and other deleterious materials, grub up roots and backfilling of holes left by removal of stumps and roots in accordance with the Specifications, as shown on the drawings and as instructed by Engineer.	SM	1,800		
	<u>B. Earthworks</u>				
	No separate payments shall be made for the overhaul of the material and the cost of such haulage shall be included in the rates and or prices.				
В	Excavation in soft material to formation level n.e 1.5m deep ,transport over any distance and stockpile for re-use or spoil andcompaction of the formation level to 95% modified AASHTO and to the approval of the Engineer.	СМ	1,440		
С	Ditto item 2 in Hard material	СМ	360		
	<u>C. Natural Material for Subgrade, Sub-base and Base</u>				
D	Provide, spread, water, process and compact 300 mm improved subgrade to 100% MDD (AASHTO T99) in two layers of 150 mm thickness.	СМ	540		
E	Provide, place, water and compact Natural Gravel Material to 95% MDD (AASHTO T180) of sub base quality for base for the walkways of thickness 100mm and on the carriageway and parking to a consolidated thickness of not more than 300mm as shown in the drawings and as instructed by the Engineer	СМ	540		
F	Prepare surface provide, place, handpack (200mm in One layer)and compact quarry chips (natural blue stone) to refusal densities on the carriageway and parking as directed by the Engineer.	СМ	360		
	CARRIED TO COLLECTION				

ITEM		UNIT	QTY	RATE	KSHS. CTS.
	D. Concrete Works				
	D. CONCIENCE WORKS				
A	Provide and fix on the carriageway and parking interlocking concrete paved unishaped blocks (monolithic single layer precast concrete blocks) of any specified colour/size & shape, with approved pattern of 60 mm thick having average crushing strength of 50 N/mm2 on average thickness of 50 mm complete with uniformly graded river sand cushioning properly compacted with a mechanical compactor to required level, grade and camber as instructed by Engineer. Rate to include bedding sand and that to fill the joints, ties and edge restraints	SM	1,800		
	Provide, lay in place and joint 600x600x50mm well cured paving slabs on 50mm well compacted sand/quarry dust bed to footpaths/islands and around the blocks as stipulated in the special Specifications.	SM	-		
	E. Drainage works				
с	No separate payment shall be made for the haulage of surplus or unsuitable excavated material and the cost of such haulage shall be included in the rates and/or prices Clear site and excavate for minor drainage structures including access Culverts in soft material, compaction of the invert of the excavation and backfilling of the excavated material or removing the excavated material to spoil	СМ	4		
D	Provide, Lay and Joint Pipes with Concrete class 15/20 to Beds, Sorrounds and Haunches as per the specification and as directed by the Engineer (a) 900mm diameter (b) 600mm diameter (b) 450mm diameter	LM LM LM	6		
	Concrete class 25/20 to Headwalls, Wingwalls, Aprons, Toe Beams and other Drainage Structures	LIVI			
E	Provide and place concrete class 20/20, including reinforcement and shuttering; all in accordance with the specifications and in conformity with the Engineer's instructions.	СМ	1		
F	Invert Block Drains Provide and place invert block drains with two course side slabs including bedding and backfilling with selected material; all in accordance with the specifications and in conformity with the Engineer's instructions.	LM	100		
G	<u>Shallow IBD</u> Provide all materials lay and joint shallow IBD as directed by the Engineer to form mitre drains. Rate to include provision of 100mm well compacted bed and jointed by 1:3 cement mortar	LM	100		
	CARRIED TO COLLECTION				
<u> </u>					

ITEM		UNIT	QTY	RATE	KSHS. CTS.
A	Untrapped gully pot and polyresin frames Provide all materials and construct standard untrapped gully pot in concrete class 20/20 reinforced with BRC A142 and with 350x500mm polyresin frames and covers conforming with standard specifications	NO	5		
	F. Road Furniture				
	Concrete road Kerbs				
В	Provide material, transport, handle, mix and place (a) Raised straight precast kerbs 130mmx220mm	LM	237		
	Channel blocks				
С	Provide, lay and joint 125 x 100mm channel blocks to roads, footpaths and shoulders.	LM	237		
	Quadrants				
D	Provide and lay quadrants of radius less than 1.0m	LM	60		
E	<u>PCC bollards - Provisional</u> Provide and erect PCC bollards in class 20/20 concrete of size 1.2 x 2 x 0.2mm, embeded to a depth of 0.3m at place and as directed by Engineer.	NO	8		
F	Road marking in thermoplastic paint Prepare road and parking area surface, supply approved tack coat and road thermoplastic paint, spray approved tack coat, mark out and paint as instructed by the Engineer: (a) White paint (b) Yellow paint	SM SM	25 25		
	Road signs				
G	Provide, excavate for and erect road signs, including backfill as instructed by the Engineer.	NO	2		
	CARRIED TO COLLECTION				
	COLLECTION				
	Brought forward from Bill 2/S6/2				
	Brought forward from Bill 2/S6/3				
	Brought down from above				
	TOTAL				
Ļ	PARKING, PAVED SIDEWALK, LOADING ZONE				
	CARRIED TO SUMMARY OF SECTION NO. 6				
		1			

ITEM		UNIT	QTY	RATE	KSHS.	CTS.
	SECTION NO. 6	<u> </u>				
	EXTERNAL WORKS					
	SECTION SUMMARY					
	ELEMENT					
1	FENCING		:			
2	PARKING, PAVED SIDEWALK, LOADING ZONE		:			
	TOTAL					
	EXTERNAL WORKS CARRIED TO SUMMARY OF BILL 2					

SERVICES INSTALLATIONS

BILL 2; SECTION NO. 7:

cabing installations to be expended as directed by the Project Manager, Generally. Plumbing & Drainage Installations Provide a Provisional Sum of Kenya Shillings Five Hundred Thousand only (Kshs. 500,000/) for plumbing and drainage installation works to be expended as directed by the Project ITEM Borehole Drilling C C Provide a Provisional Sum of Kenya Shillings Four Million only (Kshs. 400,000/) for borehole drilling and equiping, including undertaking a hydro-geological survey on the proposed drill site and preparing a report. ITEM Water Storage Tanks ITEM 4,000,000 D Provide a Provisional Sum of Kenya Shillings Two Million only (Kshs. 2000,000/-) for high level water tank in galvanised iron, complete with 18 might MS platform and plumbing accessories to be expended as directed by the Project Manager. ITEM 2,000,000 E Provide a Provisional Sum of Kenya Shillings Three Million Five Hundred Thousand only (Kshs. 3,500,000/-) for rection of a 30 metre high mast with all associated accessories to be expended as directed by the Project Manager. ITEM 3,500,000 F Provide a Provisional Sum of Kenya Shillings One Million only (Kshs. 1,000,000/-) for construction of a sepit cank and soak pit to be expended as directed by the Project Manager. ITEM 3,500,000 F Provide a Provisional Sum of Kenya Shillings One Million only (Kshs. 1,000,000/-) for construction of a sepit cank and soak pit to be expended as directed by the Pro	ITEM		UNIT	QTY	RATE	KSHS. CTS.
A Provide a Provisional Sum of Kenya Shillings Six Hundred Thousand only (Khs. 600,000/-) for electrical and structured cabling installations to be expended as directed by the Project Manager; Generally. ITEM 600,000 B Provide a Provisional Sum of Kenya Shillings Five Hundred Thousand only (Khs. 500,000/-) for plumbing and drainage installation works to be expended as directed by the Project Manager; Generally. ITEM 500,000 C Provide a Provisional Sum of Kenya Shillings Five Hundred Thousand only (Khs. 500,000/-) for borehole drilling and drainage installation works to be expended as directed by the Project Manager; Generally. ITEM 500,000 C Provide a Provisional Sum of Kenya Shillings Four Million only (Khs. 4,000,000/-) for borehole drilling and equipping. including undertaking a hydro-geological survey on the proposed drill site and preparing a report. ITEM 4,000,000 D Provide a Provisional Sum of Kenya Shillings Two Million only (Khs. 2,000,000/-) for high level water tank in galvanited iron, complete with Tam ing in Kplatform and plumbing accessories to be expended as directed by the Project Manager. ITEM 2,000,000 E Provide a Provisional Sum of Kenya Shillings Twoe Million Five Hundred Thousand only (Khs. 3,000,000/-) for exection of a 30- metre high mast with all associated accessories to be expended as directed by the Project Manager. ITEM 3,500,000 F Provide a Provisional Sum of Kenya Shillings One Million only (Khs. 1,000,000 ITEM 1,000,000 <t< td=""><td></td><td>SECTION NO. 7</td><td></td><td></td><td></td><td></td></t<>		SECTION NO. 7				
A Provide a Provisional Sum of Kenya Shillings Six Hundred Thousand only (Khs. 600,000/-) for electrical and structured cabling installations to be expended as directed by the Project Manager; Generally. ITEM 600,000 B Provide a Provisional Sum of Kenya Shillings Five Hundred Thousand only (Khs. 500,000/-) for plumbing and drainage installation works to be expended as directed by the Project Manager; Generally. ITEM 500,000 C Provide a Provisional Sum of Kenya Shillings Five Hundred Thousand only (Khs. 500,000/-) for borehole drilling and drainage installation works to be expended as directed by the Project Manager; Generally. ITEM 500,000 C Provide a Provisional Sum of Kenya Shillings Four Million only (Khs. 4,000,000/-) for borehole drilling and equipping. including undertaking a hydro-geological survey on the proposed drill site and preparing a report. ITEM 4,000,000 D Provide a Provisional Sum of Kenya Shillings Two Million only (Khs. 2,000,000/-) for high level water tank in galvanited iron, complete with Tam ing in Kplatform and plumbing accessories to be expended as directed by the Project Manager. ITEM 2,000,000 E Provide a Provisional Sum of Kenya Shillings Twoe Million Five Hundred Thousand only (Khs. 3,000,000/-) for exection of a 30- metre high mast with all associated accessories to be expended as directed by the Project Manager. ITEM 3,500,000 F Provide a Provisional Sum of Kenya Shillings One Million only (Khs. 1,000,000 ITEM 1,000,000 <t< td=""><td></td><td>SERVICES INSTALLATIONS</td><td></td><td></td><td></td><td></td></t<>		SERVICES INSTALLATIONS				
A Provide a Provide a Providenal Sum of Kenya Shillings Six Hundred Thousand only (Khs 600,000/-) for electrical and structured cabling installations to be expended as directed by the Project Manager; Generally. ITEM 600,000 B Provide a Provisional Sum of Kenya Shillings Five Hundred Thousand only (Khs. 500,000/-) for plumbing and drainage installation works to be expended as directed by the Project Manager; Generally. ITEM 500,000 C Provide a Provisional Sum of Kenya Shillings Four Million only (Khs. 4,000,000/-) for borehole ciriling and equipping, including undertaking a hydro-geological survey on the proposed drill site and preparing a report. ITEM 4,000,000 D Provide a Provisional Sum of Kenya Shillings Two Million only (Khs. 2,000,000/-) for borehole ciriling and equipping, including undertaking a hydro-geological survey on the proposed drill site and preparing a report. ITEM 2,000,000 D Provide a Provisional Sum of Kenya Shillings Two Million only (Khs. 2,000,000/-) for high level water tank in galvanised iron, complete with 18m high MS platform and plumbing accessories to be expended as directed by the Project Manager. ITEM 3,500,000 E Provide a Provisional Sum of Kenya Shillings Three Million Five Hundred Thousand only (Khs. 3,500,000/-) for cerection of a 30 metre high mast with all associated accessories to be expended as directed by the Project Manager. ITEM 3,500,000 F Provide a Provisional Sum of Kenya Shillings One Million only (Kshs. 1,000,000/-) for construction of a septic tank and s						
Tousand only (Kshs. 600.000/-) for electrical and structured dailing installations to be expended as directed by the Project Manager, Generally. ITEM 600,000 B Provide a Provisional Sum of Kenya Shillings Five Hundred Thousand only (Kshs. 500,000/-) for plumbing and drainage installation works to be expended as directed by the Project Manager, Generally. ITEM 500,000 C Provide a Provisional Sum of Kenya Shillings Fuer Million only (Kshs. 4.000,000/-) for borehole drilling and equipping, including undertaking a hydro-geological survey on the proposed drill site and preparing a report. ITEM 4,000,000 D Provide a Provisional Sum of Kenya Shillings Two Million only (Kshs. 2.000,000/-) for high level water tank in galvanised iron, complete with 18m high MS platform and plumbing accessories to be expended as directed by the Project Manager. ITEM 2,000,000 E Provide a Provisional Sum of Kenya Shillings Two Million Five Hundred Thousand only (Kshs. 3,000,000/-) for erection of a 300, metre high mast with all associated accessories to be expended as directed by the Project Manager. ITEM 3,500,000 F Provide a Provisional Sum of Kenya Shillings One Million only (Kshs. 1,000,000/-) for construction of a septic tank and seak pit to be expended as directed by the Project Manager. ITEM 1,000,000 F Provide a Provisional Sum of Kenya Shillings One Million only (Kshs. 10,00,000/-) for construction of a septic tank and seak pit to be expended as directed by the Project Manager. ITEM 1,000,000		Electrical Installations				
B Provide a Provisional Sum of Kenya Shillings Five Hundred Thousand only (Ksh: 500,000/=) for plumbing and drainage installation works to be expended as directed by the Project Manager, Generally. ITEM 500,000 C Borehole Drilling ITEM 4,000,000 C Provide a Provisional Sum of Kenya Shillings Four Million only (Ksh: 4,000,000/-) for borehole drilling and equipping, including undertaking a hydro-geological survey on the proposed drill site and preparing a report. ITEM 4,000,000 Water Storage Tanks Provide a Provisional Sum of Kenya Shillings Two Million only (Ksh: 2,000,000/-) for high level water tank in galvanised iron, complete with 18m high MS platform and plumbing accessories to be expended as directed by the Project Manager. ITEM 2,000,000 E Provide a Provisional Sum of Kenya Shillings Three Million Five Hundred Thousand only (Ksh: 3,500,000/-) for erection of a 30- metre high mast with all associated accessories to be expended as directed by the Project Manager. ITEM 3,500,000 F Provide a Provisional Sum of Kenya Shillings One Million only (ksh: 1,000,000/-) for construction of a septic tank and soak pit to be expended as directed by the Project Manager. ITEM 1,000,000 F Provide a Provisional Sum of Kenya Shillings One Million only (ksh: 1,000,000/-) for construction of a septic tank and soak pit to be expended as directed by the Project Manager. ITEM 1,000,000 F Provide a Provisional Sum of Kenya Shillings One Million	A	Thousand only (Kshs. 600,000/=) for electrical and structured cabling installations to be expended as directed by the Project	ITEM			600,000
Thousand only (Kshs. 500,000/=) for plumbing and drainage installation works to be expended as directed by the Project. ITEM \$500,000 Borehole Drilling Provide a Provisional Sum of Kenya Shillings Four Million only (Kshs. 4,000,000/=) for borehole drilling and equipping, including undertaking a hydro-geological survey on the proposed drill site and preparing a report. ITEM 4,000,000 D Provide a Provisional Sum of Kenya Shillings Two Million only (Kshs. 2,000,000/=) for high level water tank in galvanised iron, complete with 18m high MS platform and plumbing accessories to be expended as directed by the Project Manager. ITEM 2,000,000 E Provide a Provisional Sum of Kenya Shillings Three Million Five Hundred Thousand only (Kshs. 3,00,000/=) for recetion of a 30-metre high mast with all associated accessories to be expended as directed by the Project Manager. ITEM 3,500,000 F Provide a Provisional Sum of Kenya Shillings Three Million Five Million Complete with 18 masociated accessories to be expended as directed by the Project Manager. ITEM 3,500,000 F Provide a Provisional Sum of Kenya Shillings One Million only (Kshs. 1,000,000/-) for construction of a septic tank and soak pti to be expended as directed by the Project Manager. ITEM 1,000,000 F Provide a Provisional Sum of Kenya Shillings One Million only (Kshs. 1,000,000/-) for construction of a septic tank and soak pti to be expended as directed by the Project Man		Plumbing & Drainage Installations				
C Provide a Provisional Sum of Kenya Shillings Four Million only (Kshs. 4,000,000/=) for borehole drilling and equipping, including undertaking a hydro-geological survey on the proposed drill site and preparing a report. ITEM 4,000,000 D Provide a Provisional Sum of Kenya Shillings Two Million only (Kshs. 2,000,000/=) for high level water tank in galvanised iron, complete with 18m high MS platform and plumbing accessories to be expended as directed by the Project Manager. ITEM 2,000,000 E Provide a Provisional Sum of Kenya Shillings Three Million Five Hundred Thousand only (Kshs. 3,500,000/=) for erection of a 30-metre high mast with all associated accessories to be expended as directed by the Project Manager. ITEM 3,500,000 F Provide a Provisional Sum of Kenya Shillings One Million only (Kshs. 1,000,000/=) for construction of a septic tank and soak pit to be expended as directed by the Project Manager. ITEM 3,500,000 F Provide a directed by the Project Manager. ITEM 1,000,000 F Provide a Provisional Sum of Kenya Shillings One Million only (Kshs. 1,000,000/=) for construction of a septic tank and soak pit to be expended as directed by the Project Manager. ITEM 1,000,000 F Provide a directed by the Project Manager. ITEM 1,000,000 1,000,000 F Septic Tank Septic Tank ITEM 1,000,000 1,000,000 F Septic Tank	В	Thousand only (Kshs. 500,000/=) for plumbing and drainage installation works to be expended as directed by the Project	ITEM			500,000
Image: services installations (Kshs. 4,000,000/=) for borehole drilling and equipping, including undertaking a hydro-geological survey on the proposed drill site and preparing a report. ITEM 4,000,000 D Water Storage Tanks ITEM ITEM 2,000,000 D Provide a Provisional Sum of Kenya Shillings Two Million only (Kshs. 2,000,000/=) for high level water tank in galvanised iron, complete with 18m high MS platform and plumbing accessories to be expended as directed by the Project Manager. ITEM 2,000,000 E Provide a Provisional Sum of Kenya Shillings Three Million Five Hundred Thousand only (Kshs. 3,500,000/-) for erection of a 30-metre high mast with all associated accessories to be expended as directed by the Project Manager. ITEM 3,500,000 F Provide a Provisional Sum of Kenya Shillings One Million only (Kshs. 1,000,000/=) for construction of a septic tank and soak pit to be expended as directed by the Project Manager. ITEM 1,000,000 F Provide a Provisional Sum of Kenya Shillings One Million only (Kshs. 1,000,000/=) for construction of a septic tank and soak pit to be expended as directed by the Project Manager. ITEM 1,000,000 F Provide a Simeted by the Project Manager. ITEM 1,000,000 1,000,000 F Septic Tank ITEM 1,000,000 1,000,000 1,000,000 F Septic Tank ITEM ITEM<		Borehole Drilling				
D Provide a Provisional Sum of Kenya Shillings Two Million only (Kshs. 2,000,000/=) for high level water tank in galvanised iron, complete with 18m high MS platform and plumbing accessories to be expended as directed by the Project Manager. ITEM 2,000,000 E Provide a Provisional Sum of Kenya Shillings Three Million Five Hundred Thousand only (Kshs. 3,500,000/=) for erection of a 30-metre high mast with all associated accessories to be expended as directed by the Project Manager. ITEM 3,500,000 F Provide a Provisional Sum of Kenya Shillings One Million only (Kshs. 1,000,000/=) for construction of a septic tank and soak pit to be expended as directed by the Project Manager. ITEM 3,500,000 F Provide a Provisional Sum of Kenya Shillings One Million only (Kshs. 1,000,000/=) for construction of a septic tank and soak pit to be expended as directed by the Project Manager. ITEM 1,000,000 F Provide a Provisional Sum of Kenya Shillings One Million only (Kshs. 1,000,000/=) for construction of a septic tank and soak pit to be expended as directed by the Project Manager. ITEM 1,000,000 F Provide a directed by the Project Manager. ITEM ITEM 1,000,000 F Provide as directed by the Project Manager. ITEM ITEM 1,000,000 F Septic Tank ITEM ITEM 1,000,000 F Provide as directed by the Project Manager. ITEM <td>С</td> <td>(Kshs. 4,000,000/=) for borehole drilling and equipping, including undertaking a hydro-geological survey on the</td> <td>ITEM</td> <td></td> <td></td> <td>4,000,000</td>	С	(Kshs. 4,000,000/=) for borehole drilling and equipping, including undertaking a hydro-geological survey on the	ITEM			4,000,000
Provide a Provisional Sum of Kenya Shillings Two Million only (Kshs. 2,000,000/=) for high level water tank in galvanised iron, complete with 18m high MS platform and plumbing accessories to be expended as directed by the Project Manager. ITEM 2,000,000 E Provide a Provisional Sum of Kenya Shillings Three Million Five Hundred Thousand only (Kshs. 3,500,000/=) for erection of a 30- metre high mast with all associated accessories to be expended as directed by the Project Manager. ITEM 3,500,000 F Provide a Provisional Sum of Kenya Shillings One Million only (Kshs. 1,000,000/=) for construction of a septic tank and soak pit to be expended as directed by the Project Manager. ITEM 1,000,000 F Provide a Provisional Sum of Kenya Shillings One Million only (Kshs. 1,000,000/=) for construction of a septic tank and soak pit to be expended as directed by the Project Manager. ITEM 1,000,000 F Septic Tank ITEM 1,000,000 F Provide a Provisional Sum of Kenya Shillings One Million only (Kshs. 1,000,000/=) for construction of a septic tank and soak pit to be expended as directed by the Project Manager. ITEM 1,000,000 TOTAL SERVICES INSTALLATIONS KSHS. 11,600,000		Water Storage Tanks				
E Provide a Provisional Sum of Kenya Shillings Three Million Five Hundred Thousand only (Kshs. 3,500,000/=) for erection of a 30- metre high mast with all associated accessories to be expended as directed by the Project Manager. ITEM ITEM F Provide a Provisional Sum of Kenya Shillings One Million only (Kshs. 1,000,000/=) for construction of a septic tank and soak pit to be expended as directed by the Project Manager. ITEM ITEM F Provide a Provisional Sum of Kenya Shillings One Million only (Kshs. 1,000,000/=) for construction of a septic tank and soak pit to be expended as directed by the Project Manager. ITEM ITEM TOTAL E KSHS. 11,600,000	D	(Kshs. 2,000,000/=) for high level water tank in galvanised iron, complete with 18m high MS platform and plumbing accessories	ITEM			2,000,000
Hundred Thousand only (Kshs. 3,500,000/=) for erection of a 30- metre high mast with all associated accessories to be expended as directed by the Project Manager. ITEM 3,500,000 Septic Tank Septic Tank ITEM ITEM 1,000,000 F Provide a Provisional Sum of Kenya Shillings One Million only (Kshs. 1,000,000/=) for construction of a septic tank and soak pit to be expended as directed by the Project Manager. ITEM ITEM 1,000,000 TOTAL SERVICES INSTALLATIONS KSHS. 11,600,000		High Mast				
F Provide a Provisional Sum of Kenya Shillings One Million only (Kshs. 1,000,000/=) for construction of a septic tank and soak pit to be expended as directed by the Project Manager. ITEM ITEM 1,000,000 TOTAL TOTAL KSH5. 11,600,000	E	Hundred Thousand only (Kshs. 3,500,000/=) for erection of a 30- metre high mast with all associated accessories to be expended	ITEM			3,500,000
Instruction of a septic tank and soak pit to be expended as directed by the Project Manager. ITEM 1,000,000 TOTAL SERVICES INSTALLATIONS KSHS. 11,600,000		Septic Tank				
SERVICES INSTALLATIONS KSHS. 11,600,000	F	(Kshs. 1,000,000/=) for construction of a septic tank and soak pit	ITEM			1,000,000
SERVICES INSTALLATIONS KSHS. 11,600,000						
SERVICES INSTALLATIONS KSHS. 11,600,000		тота				
					КСНС	11 600 000
		CARRIED TO SUMMARY OF BILL 2				

		Kene	CTC
	PROPOSED CONSTRUCTION OF ESP MARKETS IN MARSABIT COUNTY	KSHS.	CIS.
	BILL NO. 2		
	BIASHARA STREET ESP MARKET		
	BILL SUMMARY PAGE NO.		
1	REHABILITATION WORKS		
2	ABLUTION BLOCK		
3	OFFICE BLOCK		
4	WASTE COLLECTION CUBICLE		
5	EXTERNAL WORKS		
6	SERVICES INSTALLATIONS		
	TOTAL		
	BIASHARA STREET ESP MARKET		
	CARRIED TO GRAND SUMMARY		

<u>BILL NO. 2:</u>

NORTH HORR ESP MARKET

REHABILITATION WORKS

BILL 2; SECTION NO. 1:

ITEM		UNIT	QTY	RATE	KSHS. CTS.
	SECTION NO. 1				
	REHABILITATION WORKS				
	ELEMENT NO. 1				
	PREPARATORY WORKS				
	(ALL PROVISIONAL)				
	The tenderer is advised to visit the site before pricing and ascertain the nature of the existing buildings and services. No claims arising from the tenderer's ignorance will be entertained.				
	Materials arising from demolitions will not be used in permanent works without express written permission from the Architect: All salvaged materials shall become the property of the Employer and the tenderer shall allow in his rates the cost				
	of transporting such materials as directed by the Architect. All debris arising from the demolition works shall be cart away from site and all existing works disturbed made good to the Architect's satisfaction.				
	Tenderers should allow a discount for the recovery of salvaged materials that can be re-used elsewhere during the currency of the project.				
	Allow for protection, removal and/or re-location of existing_ services.				
	Demolitions and Alterations				
	To Existing Shed:				
A	Roofing Carefully bring down any existing damaged roofing sheets, gutters and downpipes, including connectors and clips, as directed; load and cart away all arising debris; make good all disturbed surfaces.	SM	60		
В	Rub down existing painted MS roofing members; allow for cleaning of rusted surfaces with acid, repairs to damaged members to approval as necessary; apply one coat grey oxide and prepare metal surfaces to receive new finish (m.s), member girths 300-400mm (max.).	LM	1,101		
С	Structural Steel Superstructure Rub down existing MS superstructure members; repair breaks/ bends as necessary, all welded joints ground smooth; apply one coat grey oxide to prepared areas and prepare members to receive new finish (m.s), member girths 300-400mm (max.).	LM	176		
D	<u>Floor</u> Hack floor to remove existing chipped screed; load and cart away all arising debris; prepare surfaces to receive new finish (m.s).	SM	480		
	CARRIED TO COLLECTION				

ITEM		UNIT	QTY	RATE	KSHS. CTS.
	To Existing Ablution Block:				
A	Roofing Carefully bring down any existing damaged roofing sheets, gutters and downpipes, including connectors and clips, as directed; load and cart away all arising debris; make good all disturbed surfaces.	SM	10		
В	<u>Ceiling</u> Carefully bring down existing timber ceiling, including brandering framework, timber cornice and all other related fixtures; load and cart away all arising debris; make good all disturbed surfaces; prepare area to receive new finish (m.s).	SM	59		
C	<u>Walling</u> Rub down existing internal painted concrete/ masonry walls/ columns; repair and fill dents and voids with approved cement filler, sanded smooth, and apply a scheming coat to approval; prepare wall to receive new finish (m.s).	SM	124		
D	Hack wall to remove existing wall tiles; load and cart away all arising debris; prepare surfaces to receive new finish (m.s).	SM	62		
E	<u>Floor</u> Hack floor to remove existing floor tiles, including skirting; prepare surfaces to receive new finish (m.s).	SM	59		
F	Windows and Doors Rub down existing painted metal window frames and grilles; allow for cleaning of rusted surfaces with acid, repairs to damaged frames and grilles and replacement of damaged/ missing ironmongery to approval where necessary; allow for replacement of broken glazing panes; prepare metal surfaces to receive new finish (m.s).	SM	22		
G	Rub down existing painted metal doors including frames; allow for cleaning of rusted surfaces with acid, repairs to damaged panels and frames and replacement of damaged/ missing ironmongery to approval where necessary; allow for replacement of broken glazing panes; prepare metal surfaces to receive new finish (m.s).	SM	18		
Н	Carefully remove existing doors (approx. size 900 X 2,400mm high), including associated framework, ironmongery, and glazing where necessary; load and cart away all arising debris; make good all disturbed surfaces.	NO	-		
J	Carefully remove existing windows (approx. size 900 X 1,200mm high), including associated framework, ironmongery, and glazing where necessary; load and cart away all arising debris; make good all disturbed surfaces.	NO	-		
	CARRIED TO COLLECTION				

ITEM		UNIT	QTY	RATE	KSHS. CTS.
	To Existing Office Block:				
A	Roofing Carefully bring down any existing damaged roofing sheets, gutters and downpipes, including connectors and clips, as directed; load and cart away all arising debris; make good all disturbed surfaces.	SM	10		
В	<u>Ceiling</u> Carefully bring down existing timber ceiling, including brandering framework, timber cornice and all other related fixtures; load and cart away all arising debris; make good all disturbed surfaces; prepare area to receive new finish (m.s).	SM	65		
С	Walling Rub down existing internal painted concrete/ masonry walls/ columns; repair and fill dents and voids with approved cement filler, sanded smooth, and apply a scheming coat to approval; prepare wall to receive new finish (m.s).	SM	142		
D	Hack wall to remove existing wall tiles; load and cart away all arising debris; prepare surfaces to receive new finish (m.s).	SM	-		
E	<u>Floor</u> Hack floor to remove existing floor tiles, including skirting; prepare surfaces to receive new finish (m.s).	SM	65		
F	Windows and Doors Rub down existing painted metal window frames and grilles; allow for cleaning of rusted surfaces with acid, repairs to damaged frames and grilles and replacement of damaged/ missing ironmongery to approval where necessary; allow for replacement of broken glazing panes; prepare metal surfaces to receive new finish (m.s).	SM	13		
G	Rub down existing painted metal doors including frames; allow for cleaning of rusted surfaces with acid, repairs to damaged panels and frames and replacement of damaged/ missing ironmongery to approval where necessary; allow for replacement of broken glazing panes; prepare metal surfaces to receive new finish (m.s).	SM	18		
Н	Carefully remove existing doors (approx. size 900 X 2,400mm high), including associated framework, ironmongery, and glazing where necessary; load and cart away all arising debris; make good all disturbed surfaces.	NO	-		
J	Carefully remove existing windows (approx. size 900 X 1,200mm high), including associated framework, ironmongery, and glazing where necessary; load and cart away all arising debris; make good all disturbed surfaces.	NO	-		
	CARRIED TO COLLECTION				

To Existing Waste Collection Cubicle:WallingRub down existing internal painted concrete/ masonry walls/ columns; repair and fill dents and voids with approved cement filler, sanded smooth, and apply a scheming coat to approval; prepare wall to receive new finish (m.s).SM67BGates Rub down existing painted metal gate including frames; allow for cleaning of rusted surfaces with acid, repairs to damaged panels and frames and replacement of damaged/ missing ironmongery to approval where necessary; allow for replacement of broken glazing panes; prepare metal surfaces to receive new finish (m.s).SM9	
prepare wall to receive new finish (m.s). Gates B Rub down existing painted metal gate including frames; allow for cleaning of rusted surfaces with acid, repairs to damaged panels and frames and replacement of damaged/ missing ironmongery to approval where necessary; allow for replacement of broken glazing panes; prepare metal surfaces to SM 9	
ironmongery to approval where necessary; allow for replacement of broken glazing panes; prepare metal surfaces to	
C Carefully remove existing gate (approx. size 2,500 X 1,800mm	
high), including associated framework, ironmongery, and glazing where necessary; load and cart away all arising debris; make good all disturbed surfaces.	
CARRIED TO COLLECTION	

Generally: Disting Services Installations. Allow for Linkon with relevant Authonities where required. arcospect tempporary disconnections of service and pay all charges in connection therewith. IEEM A Remove existing sanitary fittings including associated pipework, accessories and ancillates, blocking of service connection where required. Sterilize outlets of appliances with chiende of line, and flush oil pipe runs, conduits or chases with cement mortar. IEEM B Remove existing electrical fittings including associated conduits transport of service control where required. Allow for checking and inspection of wiring and fittings. ITEM C Allow a provisional sum of Kenya Shillings One Hundred Thousand only (KMs: to be expended as directed by the Project Manager. ITEM B Remove wiring velocity works to be expended as directed by the Project Manager. ITEM C Allow a provisional sum of Kenya Shillings One Hundred Thousand only (KMs: to be expended as directed by the Project Manager. ITEM	ITEM		UNIT	QTY	RATE	KSHS. CTS.
Allow for lision with relevant Authorities where required. proper temporary disconnections of service and pay all charges: Image: Comparing the compari						
acconnection therewith ITEM A Remove existing sanitary fittings including associated pipework, accessories and ancillaries; blocking of service connection where required. Storike outlete of appliances with choide of lime, and flush old pipe runs, conduits or chases with cement mortar. ITEM B Remove existing electrical fittings including associated conduits and ancillaries; disconnection of service connection where required. Allow for checking and inspection of wiring and fittings. ITEM C Allow a provisional sum of Kenya Shillings One Hundred Throusand only (Kbr. 25.000.00) for any incidental/ unforseen Preparatory Works to be expended as directed by the Project ITEM Wanager. ITEM ITEM		Allow for liaison with relevant Authorities where required.				
 accessories and anciliaries; blocking of service connection where and flukh old pipe runs, conduits or chases with clonide of lime, and flukh old pipe runs, conduits or chases with cement motiza. B Remove existing electrical fittings including associated conduits in an anciliaries; disconnection of service connection where required. Allow for checking and inspection of wiring and fittings. C Allow a provisional sum of Kenya Shillings One Hundred Thousand only (Kshz. 25,000.00) for any incidental/ unforseen Preparatory Works to be expended as directed by the Project Manager. 						
and ancillaries; disconnection of service connection where required. Allow for checking and inspection of wiring and fittings. C Allow a provisional sum of Kenya Shillings One Hundred Thousand only (Kshs. 25,000.00) for any incidental/ unforseen Preparatory Works to be expended as directed by the Project Manager. ITEM	A	accessories and ancillaries; blocking of service connection where required. Sterilize outlets of appliances with chloride of lime,				
Thousand only (Kshs. 25,000.00) for any incidental/ unforseen Preparatory Works to be expended as directed by the Project Manager.	В	and ancillaries; disconnection of service connection where required. Allow for checking and inspection of wiring and	ITEM			
	C	Thousand only (Kshs. 25,000.00) for any incidental/ unforseen Preparatory Works to be expended as directed by the Project	ITEM			
CARRIED TO COLLECTION						
CARRIED TO COLLECTION						
CARRIED TO COLLECTION						
CARRIED TO COLLECTION						
CARRIED TO COLLECTION						
CARRIED TO COLLECTION						
		CARRIED TO COLLECTION				

ITEM		UNIT	QTY	RATE	KSHS. CTS.
	COLLECTION				
	Brought forward from Bill 2/S1/1				
	Brought forward from Bill 2/S1/2				
	Brought forward from Bill 2/S1/3				
	Brought forward from Bill 2/S1/4				
	Brought forward from Bill 2/S1/5				
	TOTAL				
	PREPARATORY WORKS				
	CARRIED TO SUMMARY OF SECTION NO. 1				
L	И	I	1	I	11

ITEM		UNIT	QTY	RATE	KSHS. CTS.
	<u>SECTION NO. 1</u>				
	REHABILITATION WORKS				
	ELEMENT NO. 2				
	ROOFING & RAINWATER DISPOSAL				
	(ALL PROVISIONAL)				
	To Existing Shed:				
	Roof Covering				
	IT5 26 gauge prepainted galvanized corrugated iron sheets as MRM or other equal and approved equivalent, with overall width of 1,020mm, effective cover width of 910mm and end laps of 250mm (all measured net): crimped to form curve; fixed to mild steel zed-purlins (m.s.) with and including nails or 8mm dia. corroshield self-tapping screws; with rubber washers and capping; complete with raking cutting as necessary; all fixed in accordance with manufacturer's printed instructions.	SM	60		
	Roof Structure				
В	Prepare and apply 3 coats gloss oil paint as "Crown Paint" or other equal approved equivalent to metal surfaces in approved colour to: Prepared metal surfaces, 300 - 400mm (max.) girth.	LM	1,101		
	Rainwater Goods				
	22 Gauge galvanised mild steel primed and prepainted (m.s) gutters, pipes and fittings				
	250 x 300mm High purpose made box gutters, with and including colas lining, jointed with mastic and bolts and fixed to roof trusses (m.s) with and including approved brackets at 900mm centres, laid to falls to fulbora outlets (m.s).	LM	20		
D	Extra over for closed ends.	NO	1		
E	Extra over for 75mm fulbora outlets.	NO	1		
F	75mm Dia. Pressed steel rainwater down pipe jointed with hemp gasket and cold caulking compound fixed to columns with approved holderbats.	LM	4		
G	Extra over for swanneck.	NO	1		
н	Extra over for shoe.	NO	1		
	Prepare and apply 3 coats gloss oil paint as "Crown Paint" or other equal approved equivalent to metal surfaces in approved colour to:				
J	Metal surfaces, 300 - 400mm (max.) girth.	SM	48		
	CARRIED TO COLLECTION				

ITEM		UNIT	QTY	RATE	KSHS. CTS.
	To Existing Ablution Block:				
	TO EXISTING ADUITON DIOLK.				
	Roof Covering				
A	IT5 26 gauge prepainted galvanized corrugated iron sheets as MRM or other equal and approved equivalent, with overall width of 1,020mm, effective cover width of 910mm and end laps of 250mm (all measured net): crimped to form curve; fixed to mild steel zed-purlins (m.s.) with and including nails or 8mm dia. corroshield self-tapping screws; with rubber washers and capping; complete with raking cutting as necessary; all fixed in accordance with manufacturer's printed instructions.	SM	10		
	Roof Structure				
В	Prepare and apply one coat wood primer, one undercoat and two finishing coats of "Crown' first quality gloss oil paint: Timber Fascia/barge boards, 200 - 300 mm girth. Rainwater Goods	LM	41		
	22 Gauge galvanised mild steel primed and prepainted (m.s) gutters, pipes and fittings 250 x 300mm High purpose made box gutters, with and including colas lining, jointed with mastic and bolts and				
	fixed to fascia boards with and including approved brackets at 900mm centres, laid to falls to fulbora outlets (m.s).	LM	-		
D	Extra over for closed ends.	NO	-		
E	Extra over for 75mm fulbora outlets.	NO	-		
F	75mm Dia. Pressed steel rainwater down pipe jointed with hemp gasket and cold caulking compound fixed to columns with approved holderbats.	LM	-		
G	Extra over for swanneck.	NO	-		
н	Extra over for shoe.	NO	-		
J	Prepare and apply 3 coats gloss oil paint as "Crown Paint" or other equal approved equivalent to metal surfaces in approved colour to: Metal surfaces, 300 - 400mm (max.) girth.	SM	-		
	CARRIED TO COLLECTION				

To Existing Office Block:Image: Construct of the sector of th	
Roof Covering.IT5 26 gauge prepainted galvanized corrugated iron sheets as MRM or other equal and approved equivalent, with overall width of 1,020mm, effective cover width of 910mm and end laps of 250mm (all measured net): crimped to form curve; fixed to mild steel zed-purlins (m.s.) with and including nails or 8mm dia. corroshield self-tapping screws; with rubber washers and capping; complete with raking cutting as necessary; all fixed in accordance with manufacturer's printed instructions.SM10BRoof Structure Prepare and apply one coat wood primer, one undercoat and two finishing coats of "Crown' first quality gloss oil paint: Timber Fascia/barge boards, 200 - 300 mm girth.LM36BZa Gauge galvanised mild steel primed and prepainted (m.s) gutters, pipes and fittingsLM36	
AIT5 26 gauge prepainted galvanized corrugated iron sheets as MRM or other equal and approved equivalent, with overall width of 1,020mm, effective cover width of 910mm and end laps of 250mm (all measured net): crimped to form curve; fixed to mild steel zed-purlins (m.s.) with and including nails or 8mm dia. corroshield self-tapping screws; with rubber washers and capping; complete with raking cutting as necessary; all fixed in accordance with manufacturer's printed instructions.SM10BRoof Structure Prepare and apply one coat wood primer, one undercoat and two finishing coats of "Crown" first quality gloss oil paint: Timber Fascia/barge boards, 200 - 300 mm girth.LM36B22 Gauge galvanised mild steel primed and prepainted (m.s) gutters, pipes and fittings22 Gauge galvanised mild steel primed and prepainted (m.s)LM	
MRM or other equal and approved equivalent, with overall width of 1,020mm, effective cover width of 910mm and end laps of 250mm (all measured net): crimped to form curve; fixed to mild steel zed-purlins (m.s.) with and including nails or 8mm dia. corroshield self-tapping screws; with rubber washers and capping; complete with raking cutting as necessary; all fixed in accordance with manufacturer's printed instructions. Roof Structure Prepare and apply one coat wood primer, one undercoat and two finishing coats of "Crown' first quality gloss oil paint: B Timber Fascia/barge boards, 200 - 300 mm girth. LM 36 Rainwater Goods 22 Gauge galvanised mild steel primed and prepainted (m.s) gutters, pipes and fittings	
Prepare and apply one coat wood primer, one undercoat and two finishing coats of "Crown' first quality gloss oil paint: LM 36 B Timber Fascia/barge boards, 200 - 300 mm girth. LM 36 Rainwater Goods 22 Gauge galvanised mild steel primed and prepainted (m.s) gutters, pipes and fittings Image: Comparison of the section o	
two finishing coats of "Crown' first quality gloss oil paint: LM 36 B Timber Fascia/barge boards, 200 - 300 mm girth. LM 36 Rainwater Goods 22 Gauge galvanised mild steel primed and prepainted (m.s) gutters, pipes and fittings LM LM	
two finishing coats of "Crown' first quality gloss oil paint: LM B Timber Fascia/barge boards, 200 - 300 mm girth. LM B Rainwater Goods 22 Gauge galvanised mild steel primed and prepainted (m.s) LM gutters, pipes and fittings LM	
Rainwater Goods 22 Gauge galvanised mild steel primed and prepainted (m.s) gutters, pipes and fittings	
22 Gauge galvanised mild steel primed and prepainted (m.s) gutters, pipes and fittings	
gutters, pipes and fittings	
including colas lining, jointed with mastic and bolts and fixed to fascia boards with and including approved LM - brackets at 900mm centres, laid to falls to fulbora outlets (m.s).	
D Extra over for closed ends. NO -	
E Extra over for 75mm fulbora outlets. NO -	
F 75mm Dia. Pressed steel rainwater down pipe jointed with hemp gasket and cold caulking compound fixed to columns LM - with approved holderbats.	
G Extra over for swanneck. NO -	
H Extra over for shoe. NO -	
Prepare and apply 3 coats gloss oil paint as "Crown Paint" or other equal approved equivalent to metal surfaces in approved colour to:	
J Metal surfaces, 300 - 400mm (max.) girth. SM -	
CARRIED TO COLLECTION	

ITEM		UNIT	QTY	RATE	KSHS.	CTS.
	COLLECTION					
	Brought forward from Bill 2/S1/7					
	Brought forward from Bill 2/S1/8					
	Brought forward from Bill 2/S1/9					
	TOTAL					
	ROOFING & RAINWATER DISPOSAL					

SECTION NO.1 ABLUTION BLOCK ELEMENT NO. 3 VIINDOWS (ALL PROVISIONAL) - TO Existing Ablution Block: - (ALL PROVISIONAL) - Ditto, obscure. SM Ditto, obscure. SM To Existing Office Block: - and approved equivalent:: - Complete with rubber gasket and rubber beadings all round. SM B Ditto, obscure. SM Complete with rubber gasket and rubber beadings all round. SM Zo To metal surfaces; both sides measured flat. SM Complete with rubber gasket and rubber beadings all round. SM D Provide gaivalent:: Complete with rubber gasket and rubber beadings all round. SM E Ditto, obscure. SM D Provide gaivalent:: SM Complete with rubber gasket and rubber beadings all round. SM E Ditto, obscure. SM Three coats first quality gloss oil paint to Crown Paints or equal. and approved equivalent. F To metal surfaces; both sides measured flat. SM F To metal surface	SHS. CTS.	RATE KS	QTY	UNIT		ITEM
ABLUTION BLOCKImage: ABLUTION BLOCK<					SECTION NO. 1	
ELEMENT NO. 3Image: Second						
WINDOWS (ALL PROVISIONAL)IITo Existing Ablution Block:Glazing Provide sizes as per detail x 5 mm thick clear glass unit complete with rubber gasket and rubber beadings all round.SMBDitto, obscure.SMBDitto, obscure.SMCThree coats first quality gloss oil paint to Crown Paints or equal and approved equivalent:- To metal surfaces; both sides measured flat.SMCGlazing Provide sizes as per detail x 5 mm thick clear glass unit complete with rubber gasket and rubber beadings all round.SMCThree coats first quality gloss oil paint to Crown Paints or equal and approved equivalent:- To metal surfaces; both sides measured flat.SMCGlazing Provide sizes as per detail x 5 mm thick clear glass unit complete with rubber gasket and rubber beadings all round.SMEDitto, obscure.SMAFDitto, obscure. <t< td=""><td></td><td></td><td></td><td></td><td>ABLUTION BLOCK</td><td></td></t<>					ABLUTION BLOCK	
(ALL PROVISIONAL)IIO Existing Ablution Block:IGlazing Provide sizes as per detail x 5 mm thick clear glass unit complete with rubber gasket and rubber beadings all round.SMBDitto, obscure.SMBThree coats first quality gloss oil paint to Crown Paints or equal and approved equivalent:- To metal surfaces; both sides measured flat.SMCGlazing Provide sizes as per detail x 5 mm thick clear glass unit complete with rubber gasket and rubber beadings all round.SMBDitto, obscure.SMCThree coats first quality gloss oil paint to Crown Paints or equal and approved equivalent:- To metal surfaces; both sides measured flat.SMCGlazing Provide sizes as per detail x 5 mm thick clear glass unit complete with rubber gasket and rubber beadings all round.SMEDitto, obscure.SMA4Three coats first quality gloss oil paint to Crown Paints or equal and approved equivalent:-SM					ELEMENT NO. 3	
Image: Note Size and Provide sizes as per detail x 5 mm thick clear glass unit complete with rubber gasket and rubber beadings all round.SMBDitto, obscure.SM8CThree coats first quality gloss oil paint to Crown Paints or equal and approved equivalent:- To metal surfaces; both sides measured flat.SM22DGlazing Provide sizes as per detail x 5 mm thick clear glass unit complete with rubber gasket and rubber beadings all round.SM22DDitto, obscure.SM22DGlazing Provide sizes as per detail x 5 mm thick clear glass unit complete with rubber gasket and rubber beadings all round.SM-EDitto, obscure.SM4Three coats first quality gloss oil paint to Crown Paints or equal and approved equivalent:-SM4					WINDOWS	
AGlazing Provide sizes as per detail x 5 mm thick clear glass unit complete with rubber gasket and rubber beadings all round.SM-BDitto, obscure.SM8CThree coats first quality gloss oil paint to Crown Paints or equal and approved equivalent:- To metal surfaces; both sides measured flat.SM22DGlazing Provide sizes as per detail x 5 mm thick clear glass unit complete with rubber gasket and rubber beadings all round.SM22DGlazing Provide sizes as per detail x 5 mm thick clear glass unit complete with rubber gasket and rubber beadings all round.SM-EDitto, obscure.SM4Three coats first quality gloss oil paint to Crown Paints or equal and approved equivalent:-SM4					(ALL PROVISIONAL)	
AProvide sizes as per detail x 5 mm thick clear glass unit complete with rubber gasket and rubber beadings all round.SM-BDitto, obscure.SM8CThree coats first quality gloss oil paint to Crown Paints or equal and approved equivalent:- To metal surfaces; both sides measured flat.SM22CTo Existing Office Block: Glazing Provide sizes as per detail x 5 mm thick clear glass unit complete with rubber gasket and rubber beadings all round.SM-EDitto, obscure.SMAThree coats first quality gloss oil paint to Crown Paints or equal and approved equivalent:-SM22					To Existing Ablution Block:	
Three coats first quality gloss oil paint to Crown Paints or equal and approved equivalent:- To metal surfaces; both sides measured flat.SM22To Existing Office Block:Image: Complete Block:SMImage: Complete Block:DGlazing Provide sizes as per detail x 5 mm thick clear glass unit complete with rubber gasket and rubber beadings all round.SM-EDitto, obscure.SM4Three coats first quality gloss oil paint to Crown Paints or equal and approved equivalent:-SM4			-	SM	Provide sizes as per detail x 5 mm thick clear glass unit	A
Three coats first quality gloss oil paint to Crown Paints or equal and approved equivalent:- To metal surfaces; both sides measured flat.SM22To Existing Office Block:Image: Complete Block:SMImage: Complete Block:DGlazing Provide sizes as per detail x 5 mm thick clear glass unit complete with rubber gasket and rubber beadings all round.SM-EDitto, obscure.SM4Three coats first quality gloss oil paint to Crown Paints or equal and approved equivalent:-SM4			8	SM	Ditto, obscure.	В
And approved equivalent:- To metal surfaces; both sides measured flat.SM22To Existing Office Block:-Blazing Provide sizes as per detail x 5 mm thick clear glass unit complete with rubber gasket and rubber beadings all round.SMEDitto, obscure.SMThree coats first quality gloss oil paint to Crown Paints or equal and approved equivalent:-SM						
To Existing Office Block: Image: Complexity of the sizes as per detail x 5 mm thick clear glass unit complete with rubber gasket and rubber beadings all round. SM - E Ditto, obscure. SM 4 Three coats first quality gloss oil paint to Crown Paints or equal and approved equivalent:- SM 4					and approved equivalent:-	
Glazing D Glazing Provide sizes as per detail x 5 mm thick clear glass unit SM complete with rubber gasket and rubber beadings all round. SM E Ditto, obscure. Three coats first quality gloss oil paint to Crown Paints or equal and approved equivalent:- SM			22	SM	To metal surfaces; both sides measured flat.	С
D Provide sizes as per detail x 5 mm thick clear glass unit complete with rubber gasket and rubber beadings all round. SM - E Ditto, obscure. SM 4 Three coats first quality gloss oil paint to Crown Paints or equal and approved equivalent:- SM 4					To Existing Office Block:	
complete with rubber gasket and rubber beadings all round. SM - E Ditto, obscure. SM 4 Three coats first quality gloss oil paint to Crown Paints or equal and approved equivalent:- SM 4						
Three coats first quality gloss oil paint to Crown Paints or equal and approved equivalent:-			-	SM		D
and approved equivalent:-			4	SM	Ditto, obscure.	E
and approved equivalent:-					Three coats first quality gloss oil paint to Crown Paints or equal.	
			15	CM.	and approved equivalent:-	-
			15	2101	To metal surfaces, both sides measured hat.	г
TOTAL					ΤΟΤΑΙ	
WINDOWS						
CARRIED TO SUMMARY OF SECTION NO. 1					CARRIED TO SUMMARY OF SECTION NO. 1	

SECTION NO.1 ABUITTON BLOCK REMENT NO.4 I DOORS I ALL PROVISIONALI I To Existing Ablution Block: I Mild Steel Doors I To Existing Ablution Block: J Mild Steel Doors I To doors, both sides measured flat. SM Imber doors JM Coreare surfaces: apply three coats first quality gloss oil paint or come dual approved: SM To doors, both sides measured flat. SM Coreare surfaces: apply three coats first quality gloss oil paint or come dual approved: SM To bits: 100mn - 200 mm girth. LM Coreare surfaces: apply three coats first quality gloss oil paint or come dual approved: SM And exceeding 100 mm girth. LM F To Existing Office Block: SM Mild Steel Doors SM F To bits individue gloss oil paint to Crown Paints or equal approved: To boors, both sides measured flat. SM F To Existing Office Block: SM Mild Steel Doors SM 18 F To boors, both sides measured flat. SM	CTS.
ABLUTION BLOCK LEMENT NO. 4 DOORS ALL PROVISIONAL) To Existing Ablution Block:	
ELEMENT NO. 4Image: space sp	
DOORSI.L.PROVISIONAL)I.L.<	
All PROVISIONAL)IIIIF Existing Ablution Block:Mild Steel DoorsIIMild Steel DoorsMild Steel DoorsSM18Preceases first quality gloss oil paint to Crown Paints or equal and approved:: To doors; both sides measured flat.SM18BDitto. 100 - 200mm girth.LM23Timber doorsSM36CGeneral timber surfaces: center qual approved to: center qual approved to: center qual approved to: CSM36DDitto. 100 mm girth.LM56FNot exceeding 100 mm girth.LM69FTo Existing Office Block: Mild Steel DoorsSM18FThree coats first quality gloss oil paint to Crown Paints or equal approved: To doors; both sides measured flat.SM18FTo Existing Office Block: Mild Steel DoorsSM18FThree coats first quality gloss oil paint to Crown Paints or equal approved: To doors; both sides measured flat.SM18FDitto. 100 - 200mm girth.LM23FTrimber doorsSM18FPrepares surfaces: apply three coats first quality gloss oil paint or tother equal approved: tother equal approved: tother equal approved: tother equal approved: tother equal approved: tother equal approved to: tother equal approved to: tother equal approved to: tother equal approved to: tother equal approved to:SMHGeneral timber surfaces.SMJDitto: 10	
Indext stateIndext stateIndext stateMid Steel DoorsThree coats first quality gloss oil paint to Crown Paints or equal and approved:: To doors; both sides measured flat.SM18BDitto, 100 - 200mm girth.LM23Timber doorsSM36CGeneral timber surfaces.SM36DDitto: 100mm - 200 mm girth.LM56ENot exceeding 100 mm girth.LM69FTo Existing Office Block: Mid Steel DoorsSM18GDitto: 100mm - 200 mm girth.LM69FTo Existing Office Block: To coors; both sides measured flat.SM18GDitto: 100mm office Block: Three coats first quality gloss oil paint to Crown Paints or equal and approved:: To doors; both sides measured flat.SM18GDitto: 100 mm girth.LM23FThree coats first quality gloss oil paint to Crown Paints or equal and approved:: To doors; both sides measured flat.SM18GDitto: 100 - 200mm girth.LM23FThree coats first quality gloss oil paint to Crown Paints or equal and approved:: To doors; both sides measured flat.SM18GDitto: 100 - 200mm girth.LM23HGeneral timber surfaces.SM-HGeneral imber surfaces.SM-JDitto: 100mm - 200 mm girth.LM-	
Mild Steel DoorsMild Steel DoorsAThree coats first quality gloss oil paint to Crown Paints or equal and approved:- To doors; both sides measured flat.SM18BDitto, 100 - 200mm girth.LM23Timber doorsTimber doorsSM36CPrepare surfaces: apply three coats first quality gloss oil paint or other equal approved to: other equal approved to:SM36DDitto: 100m - 200 mm girth.LM56ENot exceeding 100 mm girth.LM69FTo Existing Office Block: mid Steel DoorsLM69FTree coats first quality gloss oil paint to Crown Paints or equal and approved:- To doors; both sides measured flat.SM18GDitto: 100 m - 200 mm girth.LM56FTo Existing Office Block: To doors; both sides measured flat.SM18GDitto: 100 - 200 mm girth.LM23FTimber doorsSM18GPrepare surfaces: apply three coats first quality gloss oil paint or crown Paints or equal and approved:- To doors; both sides measured flat.SM18GDitto: 100 - 200 mm girth.LM23-HCherral approved to: General timber surfaces.SM-JDitto: 100 m. 200 mm girth.LM-	
AThree coats first quality gloss oil paint to Crown Paints or equal and approved:: To doors; both sides measured flat.SM18BDitto, 100 - 200mm girth.LM23Timber doorsFrepare surfaces: apply three coats first quality gloss oil paint or other equal approved to: General timber surfaces.SM36CDitto: 100mm - 200 mm girth.LM56FNot exceeding 100 mm girth.LM69FTo Existing Office Block: Mild Steel DoorsSM18GDitto: 100-200mm girth.LM69FThree coats first quality gloss oil paint to Crown Paints or equal. and approved: To doors; both sides measured flat.SM18GDitto: 100-200mm girth.LM23FThree coats first quality gloss oil paint to Crown Paints or equal. and approved: To doors; both sides measured flat.SM18GDitto: 100-200mm girth.LM23FPrepare surfaces: apply three coats first quality gloss oil paint or of ther equal approved to: General timber surfaces.SM18HCharacter surfaces: apply three coats first quality gloss oil paint or General timber surfaces.SMJDitto: 100mn - 200 mm girth.LMJDitto: 100mm - 200 mm girth.LM	
Aand approved:: To doors; both sides measured flat.SM18BDitto, 100 - 200mm girth.LM23Timber doorsFrepare surfaces: apply three coats first quality gloss oil paint or other equal approved to: General timber surfaces.SM36CGeneral timber surfaces.SM36DDitto: 100mm - 200 mm girth.LM56ENot exceeding 100 mm girth.LM69To Existing Office Block: and approved::- To doors; both sides measured flat.SM18FTo function of the sufficience of the sufficie	
ATo doors; both sides measured flat.SM18BDitto, 100 - 200mm girth.LM23Timber doorsImber doorsImber doorsPrepare surfaces: apply three coats first quality gloss oil paint or other equal approved to: General timber surfaces.SM36DDitto: 100mm - 200 mm girth.LM56ENot exceeding 100 mm girth.LM69To Existing Office Block: Mild Steel DoorsImber outpatient or comparison of the equal approved: To doors; both sides measured flat.SM18GDitto: 100- 200mm girth.LM23FTo first quality gloss oil paint to Crown Paints or equal: and approved:- To doors; both sides measured flat.SM18GDitto: 100- 200mm girth.LM23HGeneral timber surfaces: General timber surfaces.SM-HGeneral timber surfaces.SM-JDitto: 100mm - 200 mm girth.LM-	
Imber doorsImber doorsPrepare surfaces: apply three coats first quality gloss oil paint or other equal approved to: General timber surfaces.SM36DDitto: 100mm - 200 mm girth.LM56ENot exceeding 100 mm girth.LM69To Existing Office Block: Mild Steel DoorsImber coats first quality gloss oil paint to Crown Paints or equal: and approved:- To doors; both sides measured flat.SM18GDitto: 100mm - 200 mm girth.LM23FTimber doorsImber doorsSMHPrepare surfaces: apply three coats first quality gloss oil paint or other equal approved to: General timber surfaces.SMJDitto: 100mn - 200 mm girth.LM	
Prepare surfaces: apply three coats first quality gloss oil paint or other equal approved to: General timber surfaces.SM36DDitto: 100mm - 200 mm girth.LM56ENot exceeding 100 mm girth.LM69To Existing Office Block:LM69Mild Steel DoorsThree coats first quality gloss oil paint to Crown Paints or equal and approved:- To doors; both sides measured flat.SM18GDitto; 100 - 200mm girth.LM23FTimber doorsLM23HPrepare surfaces: apply three coats first quality gloss oil paint or other equal approved to: General timber surfaces.SMJDitto: 100mm - 200 mm girth.LM	
Cother equal approved to: General timber surfaces.SM36DDitto: 100mm - 200 mm girth.LM56ENot exceeding 100 mm girth.LM69To Existing Office Block: Mild Steel Doors	
CGeneral timber surfaces.SM36DDitto: 100mm - 200 mm girth.LM56ENot exceeding 100 mm girth.LM69To Existing Office Block:LM69Mild Steel DoorsLLMThree coats first quality gloss oil paint to Crown Paints or equal and approved:- To doors; both sides measured flat.SM18GDitto, 100 - 200mm girth.LM23Timber doorsImmer doorsSMHPrepare surfaces: apply three coats first quality gloss oil paint or other equal approved to: General timber surfaces.SMJDitto: 100mm - 200 mm girth.LM	
ENot exceeding 100 mm girth.LM69To Existing Office Block:IIMild Steel DoorsIIThree coats first quality gloss oil paint to Crown Paints or equal and approved:: To doors; both sides measured flat.SM18GDitto, 100 - 200mm girth.LM23Timber doorsImber doorsSM-HPrepare surfaces: apply three coats first quality gloss oil paint or other equal approved to: General timber surfaces.SM-JDitto: 100mm - 200 mm girth.LM-	
ENot exceeding 100 mm girth.LM69To Existing Office Block:IIMild Steel DoorsIIThree coats first quality gloss oil paint to Crown Paints or equal and approved:: To doors; both sides measured flat.SM18GDitto, 100 - 200mm girth.LM23Timber doorsImber doorsSM-HPrepare surfaces: apply three coats first quality gloss oil paint or other equal approved to: General timber surfaces.SM-JDitto: 100 mm girth.LM-	
Mild Steel DoorsImage: Steel DoorsThree coats first quality gloss oil paint to Crown Paints or equal and approved:- To doors; both sides measured flat.SM18GDitto, 100 - 200mm girth.LM23Timber doorsImage: Steel Coats first quality gloss oil paint or other equal approved to: General timber surfaces.SM-HDitto: 100mm - 200 mm girth.LM-	
Mild Steel DoorsImage: Steel DoorsThree coats first quality gloss oil paint to Crown Paints or equal and approved:- To doors; both sides measured flat.SM18GDitto, 100 - 200mm girth.LM23Timber doorsImage: Steel Coats first quality gloss oil paint or other equal approved to: General timber surfaces.SM-JDitto: 100mm - 200 mm girth.LM-	
FThree coats first quality gloss oil paint to Crown Paints or equal and approved:- To doors; both sides measured flat.SM18GDitto, 100 - 200mm girth.LM23Timber doorsTimber doorsSM-HPrepare surfaces: apply three coats first quality gloss oil paint or other equal approved to: General timber surfaces.SM-JDitto: 100mm - 200 mm girth.LM-	
And approved:- To doors; both sides measured flat.SM18GDitto, 100 - 200mm girth.LM23Timber doorsPrepare surfaces: apply three coats first quality gloss oil paint or other equal approved to: General timber surfaces.SM-JDitto: 100mm - 200 mm girth.LM-	
FTo doors; both sides measured flat.SM18GDitto, 100 - 200mm girth.LM23Timber doorsPrepare surfaces: apply three coats first quality gloss oil paint or other equal approved to: General timber surfaces.SM-JDitto: 100mm - 200 mm girth.LM-	
Timber doors Prepare surfaces: apply three coats first quality gloss oil paint or other equal approved to: H General timber surfaces. J Ditto: 100mm - 200 mm girth.	
Prepare surfaces: apply three coats first quality gloss oil paint or other equal approved to:SM-HGeneral timber surfaces.SM-JDitto: 100mm - 200 mm girth.LM-	
other equal approved to: SM General timber surfaces. SM J Ditto: 100mm - 200 mm girth.	
H General timber surfaces. SM - J Ditto: 100mm - 200 mm girth. LM -	
TOTAL	
DOORS	

ITEM		UNIT	QTY	RATE	KSHS. CTS.
	SECTION NO. 1				
	REHABILITATION WORKS				
	<u>ELEMENT NO. 5</u>				
	FINISHES				
	(ALL PROVISIONAL)				
	To Existing Shed:				
	Floor Finishes				
A	Screed: cement and sand (1:4) on concrete: Power float finished To prepared surfaces; 50mm Thick screed with approved integral dust proofing and concrete hardener additives; laid on concrete surface bed a.b.d to falls and cross falls; power floated finish, with and including all labours of floating and finishing.	SM	480		
	MS Superstructure Paintworks				
	Prepare and apply 3 coats gloss oil paint as "Crown Paint" or other equal approved equivalent to metal surfaces in approved colour to:				
	Metal surfaces, 300 - 400mm (max.) girth.	LM	176		
	CARRIED TO COLLECTION				

		UNIT	QTY	RATE	KSHS. CTS.
	To Existing Ablution Block:				
	Floor Finishes				
	Screed: cement and sand (1:4) on concrete: wood floated.				
	32mm Thick screed with approved integral dust proofing				
	additive; laid to falls and cross falls, wood float finished; to receive terrazzo finish (m.s).	SM	59		
r	receive terrazzo imism (m.s).				
	<u>Terrazzo Paving</u> 15mm Thick insitu terrazzo paving which chippings of colours				
	approved by the Project Manager and to Project Manager's	SM	59		
c	design and patterns on screeded bed (m.s.)				
C 1	100 x 20mm Thick terrazzo skirting.	LM	99		
D		LM	248		
		LIVI	240		
	Wall Finishes				
	Internal wall finishes				
(Ceramic wall tiles to regular pattern bedded and jointed in				
	cement mortar (1:4). Grouting joints with matching colour				
	<u>cement</u> 300 x 600 x 6mm non-slip ceramic tiles to prepared surfaces.	SM	124		
	Prepare surfaces and apply three coats silk vinyl emulsion paint of approved colour as 'Crown Paints' or similar approved				
	equivalent to:				
FF	Prepared surfaces.	SM	62		
<u>E</u>	External wall finishes				
F	Painting and decoration				
	Prepare and apply three coats of exterior quality emulsion	CM.	15		
	permacote paint with Teflon as "Crown Paints" or equal and approved equivalent; to existing surfaces.	SM	15		
	Ceiling				
	Gypsum Ceiling				
H S	9mm Thick gypsum ceiling edged with approved scrim joint				
	filler, fixed at specified centres to and including steel	SM	59		
	hangers/25x25 timber eggcrate framework to Archiect's approval with and including approved screws. Ceiling height as	2101	39		
	per Architectural sections.				
JE	Ex. 75 x 75 mm Gypsum cornice, moulded.	LM	99		
	Prepare surfaces, apply three coats silk vinyl emulsion paint as				
	"Crown Paint" or other equal and approved equivalent: to	CM	50		
К	Gypsum surfaces.	SM	59		
L	Ditto, 100-200mm girth.	LM	99		
	CARRIED TO COLLECTION				
├ ─- [*]					

ITEM		UNIT	QTY	RATE	KSHS. CTS.
	To Existing Office Block:				
	Floor Finishes				
	Screed: cement and sand (1:4) on concrete: wood floated.				
А	32mm Thick screed with approved integral dust proofing				
	additive; laid to falls and cross falls, wood float finished; to receive terrazzo finish (m.s).	SM	65		
В	Terrazzo Paving 15mm Thick insitu terrazzo paving which chippings of colours				
	approved by the Project Manager and to Project Manager's	SM	65		
	design and patterns on screeded bed (m.s.)				
С	100 x 20mm Thick terrazzo skirting.	LM	58		
D	32 x 3 mm Plastic dividing strips to Project Manager's design.	LM	73		
	Wall Finishes				
	Internal wall finishes				
	Ceramic wall tiles to regular pattern bedded and jointed in				
	cement mortar (1:4). Grouting joints with matching colour cement				
E	300 x 600 x 6mm non-slip ceramic tiles to prepared surfaces.	SM	-		
	Prepare surfaces and apply three coats silk vinyl emulsion paint				
	of approved colour as 'Crown Paints' or similar approved				
	<u>equivalent to:</u> Prepared surfaces.	SM	142		
		5111	112		
	External wall finishes				
	Painting and decoration				
	Prepare and apply three coats of exterior quality emulsion permacote paint with Teflon as "Crown Paints" or equal and	SM	15		
	approved equivalent; to existing surfaces.				
	<u>Ceiling</u>				
	Gypsum Ceiling				
	9mm Thick gypsum ceiling edged with approved scrim joint filler,fixed at specified centres to and including steel				
	hangers/25x25 timber eggcrate framework to Archiect's	SM	65		
	approval with and including approved screws. Ceiling height as per Architectural sections.				
J	Ex. 75 x 75 mm Gypsum cornice, moulded.	LM	58		
	Prepare surfaces, apply three coats silk vinyl emulsion paint as				
К	"Crown Paint" or other equal and approved equivalent: to	SM	65		
ĸ	Gypsum surfaces.	JIVI	60		
L	Ditto, 100-200mm girth.	LM	58		
	CARRIED TO COLLECTION				

ITEM		UNIT	QTY	RATE	KSHS. CTS.
	To Existing Waste Collection Cubicle:				
	Floor Finishes				
А	Screed: cement and sand (1:4) on concrete: Power float finished To prepared surfaces; 50mm Thick screed with approved integral dust proofing and concrete hardener additives; laid on concrete surface bed a.b.d to falls and cross falls; power floated finish, with and including all labours of floating and finishing.	SM	25		
	Wall Finishes				
	Internal wall finishes				
В	Plaster; 9mm first coat of cement, lime putty and sand (1:2:9); 4mm second coat of cement lime putty and sand (1:1:6); wood floated 12mm Thick to concrete (maconny curfaces	SM	67		
Б	13mm Thick to concrete/ masonry surfaces.	21/1	67		
	CARRIED TO COLLECTION				

В	COLLECTION Brought forward from Bill 2/S1/13 Brought forward from Bill 2/S1/14		
В	Brought forward from Bill 2/S1/13 Brought forward from Bill 2/S1/14		
В	Brought forward from Bill 2/S1/13 Brought forward from Bill 2/S1/14		
В	rought forward from Bill 2/S1/14		
В	rought forward from Bill 2/S1/14		
В			
В			1
В			
	rought forward from Bill 2/S1/15		
	Brought forward from Bill 2/S1/15		
В			
В			
	rought forward from Bill 2/S1/16		
	-		
	OTAL		
C	ARRIED TO SUMMARY OF SECTION NO. 1		

ITEM		UNIT QTY	RATE	KSHS.	CTS.
	SECTION NO. 1				
	REHABILITATION WORKS				
	SECTION SUMMARY				
	ELEMENT				
1	PREPARATORY WORKS	:			
2	ROOFING & RAINWATER DISPOSAL	:			
3	WINDOWS	:			
4	DOORS	:			
5	FINISHES	:			
	TOTAL				
	CARRIED TO SUMMARY OF BILL 2				

ABLUTION BLOCK

BILL 2; SECTION NO. 3:

ITEM		UNIT	QTY	RATE	KSHS. CTS.
	SECTION NO. 3				
	ABLUTION BLOCK				
	<u>ELEMENT NO. 1</u>				
	<u>SUBSTRUCTURES</u>				
	(ALL PROVISIONAL)				
А	Site Clearance Clear site of all vegetation including small trees, scrubs and bushes; grub up roots; load and cart away material to spoil.	SM	109		
	<u>Excavation</u> Oversite excavation to reduce levels; average depth of 200mm.	SM	109		
	Bulk excavation in red cotton soil: depth not exceeding 1.50m commmencing from stripped level.	СМ	-		
	Excavate trenches for strip foundation: depth not exceeding 1.50m commencing from stripped level.	СМ	47		
E	Excavate pits for column bases: ditto.	СМ	27		
F	<u>Rock excavation</u> Extra over all excavation for breaking up rock irrespective of class of rock.	СМ	19		
G	<u>Return, fill and ram</u> Approved fillings around columns and sub-walls: backfill, water and compact in 150 mm layers; selected excavated materials.	СМ	46		
н	<u>Removal of surplus materials</u> Remove surplus excavated spoil from site to a place approved by the local authority.	СМ	52		
J	Plunking and strutting Allow for upholding and supporting sides of excavations including any necessary plunking and strutting.	ITEM			
К	<u>Disposal of Water</u> Remove stagnant water and maintain all substructural works free from water by any means necessary including pumping, baling, etc.	ITEM			
	<u>Mass concrete class 15: in</u> 50mm Thick blinding under column bases.	SM	18		
М	Ditto under strip foundation.	SM	32		
	CARRIED TO COLLECTION				

ITEM		UNIT	QTY	RATE	KSHS. CTS.
А	<u>Vibrated reinforced concrete class 25/20 in:-</u> Column bases.	СМ	6		
В	Columns.	СМ	1		
С	Strip foundation footing.	СМ	7		
D	150mm Thick floor slab.	SM	59		
	Bar reinforcement: High tensile reinforcement to BS. 4461 including cutting, bending, overlaps, spacer blocks and tying stirrups:				
E	Assorted.	KG	599		
F	<u>Sawn formwork: to</u> Sides: column bases.	SM	15		
G	Sides: columns.	SM	9		
н	Sides: strip footing.	SM	21		
J	Edges: floor slab, 75 - 150mm wide	LM	32		
К	BRC Fabric mesh reinforcement Ref. A142 laid in concrete surface bed with minimum 150mm side and end laps (measured nett - no allowances made for laps; including bends tying wire and distance blocks) - Allow for laps and connection to existing mesh reinforcement. To floor slab.	SM	59		
L	Approved load bearing square shaped natural stones from approved quarry minimum crushing strength 7.5 N/mm2, medium chisel dressed on both sides, built to courses in cement/ sand (1:3) mortar; as described in:- 200mm Thick walling.	SM	76		
М	<u>Hardcore</u> 300mm Thick hardcore filling in making up levels; laid, well levelled and compacted in 150 mm thick (maximum) layers.	SM	48		
Ν	<u>Blinding</u> 50mm Thick approved quality murram blinding to surfaces of hardcore, rolled smooth.	SM	48		
	Anti-termite treatment Termidor 25EC Anti-termite chemical treatment, or other equal and approved anti-termite insecticide: applied by approved professional pest control specialist: applied strictly in accordance with the manufacturer's instructions: 10 year guarantee.	SM	48		
	<u>Damp Proof Membrane</u> 1000 Gauge polythene sheet damp proofing membrane laid over hardcore bed, laid in minimum 150mm side laps; (measured nett - no allowances made for laps) - Allow for laps.	SM	59		
	CARRIED TO COLLECTION				

ITEM		UNIT	QTY	RATE	KSHS. CTS.
A	<u>Plinth Finish</u> 16mm Thick cement/sand (1:3) render to plinth; wood float finish.	SM	10		
В	Approved bituminous paint to rendered plinths.	SM	10		
С	Precast Concrete Slabs 600 x 600 x 80 mm Thick precast concrete paving slabs square patterns pointed in cement/sand (1:4) mortar and bedded on 50 mm sand bed on and including hardcore bed.	SM	44		
	CARRIED TO COLLECTION				
	COLLECTION				
	Brought forward from Bill 2/S3/1				
	Brought forward from Bill 2/S3/2				
	Brought down from above				
 					
	SUBSTRUCTURES				
	CARRIED TO SUMMARY OF SECTION NO. 3				

ITEM		UNIT	QTY	RATE	KSHS. CTS.
	SECTION NO. 3				
	ABLUTION BLOCK				
	ELEMENT NO. 2				
	<u>SUPERSTRUCTURES</u>				
	Reinforced Concrete Superstructures				
	<u>Sawn formwork: to</u>				
А	Sides and soffits: beams.	SM	53		
В	Sides: columns.	SM	18		
	Bar reinforcement: High tensile reinforcement to BS. 4461				
	including cutting bending overlaps spacer blocks and tying stirrups				
	Assorted.	KG	588		
	<u>Vibrated reinforced concrete class 25/20 in:-</u>				
	Ring beams.	СМ	4		
E	Columns.	СМ	1		
		1			
		1			
	TOTAL	1			
	SUPERSTRUCTURES				
	CARRIED TO SUMMARY OF SECTION NO. 3				

ITEM		UNIT	QTY	RATE	KSHS. CTS.
	SECTION NO. 3				
	ABLUTION BLOCK				
	ELEMENT NO. 3				
	WALLING				
A	Approved load bearing square shaped natural stones from approved quarry, machine cut on both sides, built to courses in cement/ sand (1:3) mortar; complete with fair raking cutting to top of wall and labour and materials in eaves filling: including_ reinforcing with 20 gauge galvanised mild steel butterfly tie hoop iron at every alternate course for walling less than 200mm thick; as described in:- 200mm Thick walling. Externally.	SM	58		
В	Ditto, Internally.	SM	31		
С	150mm Thick walling. Internally.	SM	33		
D	Hessian based bituminous felt 3 ply membrane damp proof course or other equal approved damp-proof course; laid on and including cement and sand (1:4) mortar:- 200 mm Wide.	LM	47		
E	150 mm Wide.	LM	20		
	TOTAL				
	WALLING				
	CARRIED TO SUMMARY OF SECTION NO. 3				

ITEM		UNIT	QTY	RATE	KSHS. CTS.
	SECTION NO. 3				
	ABLUTION BLOCK				
	<u>ELEMENT NO. 4</u>				
	ROOFING & RAINWATER DISPOSAL				
	(ALL PROVISIONAL)				
	Roof Covering				
А	IT5 26 gauge prepainted galvanized corrugated iron sheets with overall width of 1,020mm, effective cover width of 910mm and end laps of 250mm (all measured net): fixed to mild steel zed- purlins (m.s.) with and including nails or 8mm dia. corroshield self-tapping screws; with rubber washers and capping; complete with raking cutting as necessary; all fixed in accordance with manufacturer's printed instructions.	SM	73		
В	Ridge /hip cover accessory in IT5 profile 26 gauge; fixed in accordance with manufacturer's printed instructions.	LM	16		
с	Flashing accessory ditto, to valleys.	LM	11		
	Roof Structure				
	Sawn cypress second grade; pressure impregnated; hoisted to a height of approx. 2,700 mm above ground level; all nails, hoop iron, splice plates and other jointing accessories: treated with approved preservative; in trusses to structural engineer's				
D	<u>approval:</u> 100 x 50 mm Rafters.	LM	111		
E	100 x 50 mm Tie beam or Joist.	LM	89		
F	100 x 50 mm King post.	LM	22		
G	75 x 50mm Struts/ ties.	LM	122		
	Independent members				
н	100 x 50mm Purlins.	LM	214		
J	100 x 50mm Ridge/hip board.	LM	16		
К	Ditto Common Rafters.	LM	111		
L	Ditto, Valley rafters.	LM	11		
М	100 x 50 mm Wall plate on and including cement and sand (1:4) bed; plugged and fixed to concrete ring beam with and including 24 gauge hoop iron lapped over and nailed to wall plate and 100 mm dia. x 150 mm long mild steel fish tailed bolts at 1200mm c/c.	LM	67		
	CARRIED TO COLLECTION				

ITEM		UNIT	QTY	RATE	KSHS. CTS.
	<u>Wrot cypress; knot primed and stopped; fixed to trusses</u> 25 x 225mm Wide fascia/barge boards.	LM	41		
	Prepare and apply one coat wood primer, one undercoat and				
	two finishing coats of "Crown' first quality gloss oil paint:				
В	Fascia/barge boards, 200 - 300 mm girth.	LM	41		
	Rainwater Goods				
	14 Gauge galvanised mild steel primed and prepainted (m.s) gutters, pipes and fittings				
	250 x 300mm High purpose made box gutters, with and				
	including colas lining, jointed with mastic and bolts and				
	fixed to fascia boards (m.s) with and including approved	LM	16		
	brackets at 900mm centres, laid to falls to fulbora outlets				
	(m.s).				
D	Extra over for closed ends.	NO	4		
E	Extra over for 75mm fulbora outlets.	NO	4		
		110	-		
	75mm Dia. Pressed steel rainwater down pipe jointed with				
	hemp gasket and cold caulking compound fixed to columns with approved holderbats.	LM	11		
G	Extra over for swanneck.	NO	4		
н	Extra over for shoe.	NO	4		
	Prepare and apply 3 coats gloss oil paint as "Crown Paint" or				
	other equal approved equivalent to metal surfaces in approved colour to:				
J	Metal surfaces, generally.	SM	11		
	In wrot cypress				
	20mm Thick T&G boarding in 75mm widths to eaves on and				
	including 50 x 50mm sawn treated cypress brandering at	SM	25		
	600mm c/c and 75 x 50mm timber brackets at 1800mm centres.	2101	25		
	25mm Wrot cypress quadrant, bedded, plugged and fixed to wall/fascia at junction with T&G boarding (m.s).	LM	41		
	Prepare and apply three coats premium quality clear varnish				
	from an approved manufacturer				
М	Timber surfaces.	SM	25		
Ν	Ditto, 0-100mm girth.	LM	41		
	CARRIED TO COLLECTION				

1	UNIT	QTY	RATE	KSHS. CTS
COLLECTION				
Brought forward from Bill 2/S3/6				
Brought forward from Bill 2/S3/7				
TOTAL				
ROOFING & RAINWATER DISPOSAL			1	

ITEM		UNIT	QTY	RATE	KSHS. CTS.
	SECTION NO. 3				
	ABLUTION BLOCK				
	ELEMENT NO. 5				
	<u>WINDOWS</u>				
	Window moulds/ cill in cement sand 1:4 mix; cill fair faced, twice throated, twice weathered:	-			
А	100 x 50 mm Thick.	LM	11		
	Prepare surfaces, apply three coats 'Crown Solo' vinyl emulsion				
В	<u>paint or other equal approved equivalent: to</u> Concrete surfaces.	LM	11		
	Purpose made mild steel metal casement windows; comprising 25 x 25 x 3 mm Z-sections mullions and transoms, 50mm dia. x. 3mm thick mild steel louvres welded to and including 50 x 50 x 2mm mild steel frames at specified centres; all neatly cut, bent and welded to pattern; complete with brass fixing lugs, stay				
	bars, fasteners and all other ironmongery, and with permanent. vents with 3-ply mosquito gauze at the top; with one coat red oxide primer: build into masonry including bedding frames in cement and sand (1:3) mortar and pointing in mastic all round:				
С	Window overall size 2,100mm x 900mm high; to Project Manager's detail.	NO	2		
D	Ditto size 1,200mm x 900mm high; ditto.	NO	3		
E	Ditto size 1,200mm x 1,500mm high; ditto.	NO	2		
F	<u>Glazing</u> Provide sizes as per detail x 5 mm thick clear glass unit complete with rubber gasket and rubber beadings all round.	SM	4		
G	Ditto, obscure.	SM	8		
Н	<u>Three coats first quality gloss oil paint to Crown Paints or equal</u> <u>and approved equivalent:-</u> To metal surfaces; both sides measured flat.	SM	22		
	TOTAL				
	WINDOWS				
	CARRIED TO SUMMARY OF SECTION NO. 3				

ITEM		UNIT	QTY	RATE	KSHS. CTS.
	SECTION NO. 3				
	ABLUTION BLOCK				
	<u>ELEMENT NO. 6</u>				
	<u>DOORS</u>				
	Mild Steel Doors				
	Mild steel door overall size 2,000 x 2,100 mm high; with 2no.				
	equal openable leaves: each leaf comprising 50mm dia. x 3mm thick mild steel louvres welded to and including 50 x 50 x 2mm				
	mild steel frames at specified centres; all neatly cut, bent and				
	welded to pattern; with one coat red oxide primer and including fixing to and making good masonry/ concrete surfaces; to				
	Project Manager's detail				
A	Door overall size 900 x 2,400 mm high ; to Project Manager's detail. Externally.	NO	4		
	In mild steel				
В	50 x 50 x 2mm RHS frame bedded in masonry/ concrete surfaces.	LM	23		
	Three coats first quality gloss oil paint to Crown Paints or equal				
C	<u>and approved:-</u> To doors; both sides measured flat.	SM	18		
С	To doors, both sides measured hat.	2101	10		
D	Ditto, 100 - 200mm girth.	LM	23		
	Supply and fix: 'UNION' or other equal approved ironmongery:				
	matching screws: locks to include a set of 3 keys: available from their authorised local dealers; to Project Manager's approval; welded to frame.				
E	100mm Soldered mild steel washered hinges.	PRS	1.5		
F	Union master keyed cylinder lock.	NO	1		
G	Stainless steel lever handles.	NO	2		
	Timber doors				
Н	45mm Thick solid core ordinary flush door overall size 900 x 2,400mm high: to Project Manager's detail.	NO	8		
J	Ditto, overall size 1,200 x 2,400mm high: to Project Manager's detail.	NO	1		
	In wrot cypress, prime grade				
к	Ex. 120 x 25mm moulded frames.	LM	47		
L	Ex. 75 x 25mm moulded architrave.	LM	47		
М	Ex. 100 x 25mm transomes.	LM	9		
Ν	Ex. 25 x 25mm beading to glazing (m.s).	LM	23		
	CARRIED TO COLLECTION				

ITEM		UNIT	QTY	RATE	KSHS. CTS.
	Durana and annu case set of all minium word miner hafers				
	Prepare and apply one coat of aluminium wood primer before fixing: to back of wood				
А	Over 100 but not exceeding 200 mm girth.	LM	47		
В	Not exceeding 100 mm girth.	LM	47		
	Prepare surfaces: apply three coats first quality gloss oil paint or				
	other equal approved to:				
С	General timber surfaces.	SM	36		
D	Ditta: 100mm 200 mm sinth	LM	56		
D	Ditto: 100mm - 200 mm girth.	LIVI	20		
E	Not exceeding 100 mm girth.	LM	69		
F	<u>Glazing</u> Provide sizes as per detail x 5 mm thick clear glass unit to				
'	timber glazing beads (m.s).	SM	3		
	Supply and fix: 'UNION' or other equal approved ironmongery:				
	matching screws: locks to include a set of 3 keys: available from				
	their authorised local dealers; to Project Manager's approval;				
G	<u>welded to frame.</u> 100mm Brass butt hinges.	PRS	13.5		
0	loonin blass batt ninges.		1010		
Н	Indicator lock "Vacant/Engaged".	NO	9		
		NO	10		
J	Door handles.	NO	18		
К	Rubber door stop (floor/ wall mounted).	NO	9		
	CARRIED TO COLLECTION				
	COLLECTION				
	Brought forward from Bill 1(C)/S4/9				
	Brought down from above				
	TOTAL DOORS				
	CARRIED TO SUMMARY OF SECTION NO. 3				
L	0	I	1		1

ITEM		UNIT	QTY	RATE	KSHS. CTS.
	SECTION NO. 3				
	ABLUTION BLOCK				
	ELEMENT NO. 7				
	<u>FINISHES</u>				
	Floor Finishes				
A	Screed: cement and sand (1:4) on concrete: wood floated. 32mm Thick screed with approved integral dust proofing additive; laid to falls and cross falls, wood float finished; to receive terrazzo finish (m.s).	SM	59		
В	<u>Terrazzo Paving</u> 15mm Thick insitu terrazzo paving which chippings of colours approved by the Project Manager and to Project Manager's	SM	59		
	design and patterns on screeded bed (m.s.)				
С	100 x 20mm Thick terrazzo skirting.	LM	99		
D	32 x 3 mm Plastic dividing strips to Project Manager's design.	LM	248		
	Wall Finishes				
	Internal wall finishes				
	Plaster; 9mm first coat of cement, lime putty and sand (1:2:9); 4mm second coat of cement lime putty and sand (1:1:6); wood floated				
Е	13mm Thick to concrete/ masonry surfaces.	SM	124		
F	<u>Backing; cement and sand 1:4 with approved integral dust</u> proofing additive wood floated. 15mm Thick to receive ceramic tiles.	SM	62		
	Ceramic wall tiles to regular pattern bedded and jointed in cement mortar (1:4). Grouting joints with matching colour				
G	<u>cement</u> 300 x 600 x 6mm non-slip ceramic tiles to plastered surfaces.	SM	62		
	Prepare surfaces and apply three coats silk vinyl emulsion paint of approved colour as 'Crown Paints' or similar approved equivalent to:				
н	Plastered surfaces.	SM	124		
	External wall finishes				
	Cement and sand(1:3) render:				
J	To concrete/ masonry surfaces.	SM	15		
	CARRIED TO COLLECTION				

ITEM		UNIT	QTY	RATE	KSHS. CTS.	
A	Painting and decoration Prepare and apply three coats of exterior quality emulsion permacote paint with Teflon as "Crown Paints" or equal and approved equivalent; to rendered surfaces.	SM	15			
В	<u>Key pointing</u> Extra over walling for key pointing with neat half round recessed horizontal and flush vertical joints in cement and sand (1:4) mortar.	SM	58			
	Ceiling					
с	<u>Gypsum Ceiling</u> 9mm Thick gypsum ceiling edged with approved scrim joint filler,fixed at specified centres to and including steel hangers/25x25 timber eggcrate framework to Archiect's approval with and including approved screws. Ceiling height as per Architectural sections.	SM	59			
D	Ex. 75 x 75 mm Gypsum cornice, moulded.	LM	99			
E	Prepare surfaces, apply three coats silk vinyl emulsion paint as "Crown Paint" or other equal and approved equivalent: to Gypsum surfaces.	SM	59			
F	Ditto, 100-200mm girth.	LM	99			
	CARRIED TO COLLECTION					
	COLLECTION					
	Brought forward from Bill 1(C)/S4/11					
	Brought down from above					
	TOTAL					
 						┥
						4
	FINISHES CARRIED TO SUMMARY OF SECTION NO. 3					

ITEM		UNIT QTY	RATE	KSHS.	CTS.
	SECTION NO. 3				
	ABLUTION BLOCK				
	SECTION SUMMARY				
	<u>ELEMENT</u>				
1	SUBSTRUCTURES	:			
2	SUPERSTRUCTURES	:			
3	WALLING	:			
4	ROOFING & RAINWATER DISPOSAL	:			
5	WINDOWS	:			
6	DOORS	:			
7	FINISHES	:			
	TOTAL				
	CARRIED TO SUMMARY OF BILL 2				

OFFICE BLOCK

BILL 2; SECTION NO. 4:

ITEM		UNIT	QTY	RATE	KSHS. CTS.
	SECTION NO. 4				
	OFFICE BLOCK				
	ELEMENT NO. 1				
	<u>SUBSTRUCTURES</u>				
	(ALL PROVISIONAL)				
А	Site Clearance Clear site of all vegetation including small trees, scrubs and bushes; grub up roots; load and cart away material to spoil.	SM	56		
	<u>Excavation</u> Oversite excavation to reduce levels; average depth of 200mm.	SM	56		
	Bulk excavation in red cotton soil: depth not exceeding 1.50m commmencing from stripped level.	СМ	-		
	Excavate trenches for strip foundation: depth not exceeding 1.50m commencing from stripped level.	СМ	32		
E	Excavate pits for column bases: ditto.	СМ	14		
F	<u>Rock excavation</u> Extra over all excavation for breaking up rock irrespective of class of rock.	СМ	12		
G	Return, fill and ram Approved fillings around columns and sub-walls: backfill, water and compact in 150 mm layers; selected excavated materials.	СМ	28		
н	<u>Removal of surplus materials</u> Remove surplus excavated spoil from site to a place approved by the local authority.	СМ	30		
J	Plunking and strutting Allow for upholding and supporting sides of excavations including any necessary plunking and strutting.	ITEM			
К	<u>Disposal of Water</u> Remove stagnant water and maintain all substructural works free from water by any means necessary including pumping, baling, etc.	ITEM			
	<u>Mass concrete class 15: in</u> 50mm Thick blinding under column bases.	SM	9		
м	Ditto under strip foundation.	SM	21		
	CARRIED TO COLLECTION				

A Co B Co C St D 15 <u>Ba</u> in sti E As	ibrated reinforced concrete class 25/20 in:- olumn bases. olumns. trip foundation footing. 50mm Thick floor slab. ar reinforcement: High tensile reinforcement to BS. 4461 including cutting, bending, overlaps, spacer blocks and tying tirrups: ssorted.	CM CM SM KG	3 1 5 50		
A Co B Co C St D 15 <u>Ba</u> in sti E As	olumn bases. olumns. trip foundation footing. 50mm Thick floor slab. ar reinforcement: High tensile reinforcement to BS. 4461 icluding cutting, bending, overlaps, spacer blocks and tying <u>irrups:</u> ssorted.	CM CM SM	1		
C St D 15 <u>Ba</u> in sti E As <u>Sa</u>	trip foundation footing. 50mm Thick floor slab. ar reinforcement: High tensile reinforcement to BS. 4461 icluding cutting, bending, overlaps, spacer blocks and tying irrups: ssorted.	CM SM	5		
D 15 <u>Ba</u> in sti E As <u>Sa</u>	50mm Thick floor slab. ar reinforcement: High tensile reinforcement to BS. 4461 icluding cutting, bending, overlaps, spacer blocks and tying irrups: ssorted.	SM			
<u>Ba</u> in E As Sa	ar reinforcement: High tensile reinforcement to BS. 4461_ icluding cutting, bending, overlaps, spacer blocks and tying :irrups: ssorted.		50		
<u>in</u> sti E As Sa	icluding cutting, bending, overlaps, spacer blocks and tying cirrups: ssorted.	KG			
Sa		KG			
	awn formwork: to		343		
	ides: column bases.	SM	8		
G Si	ides: columns.	SM	5		
H Sie	ides: strip footing.	SM	14		
J Ed	dges: floor slab, 75 - 150mm wide	LM	30		
su ne ar m	RC Fabric mesh reinforcement Ref. A142 laid in concrete urface bed with minimum 150mm side and end laps (measured ett - no allowances made for laps: including bends tying wire nd distance blocks) - Allow for laps and connection to existing tesh reinforcement. o floor slab.	SM	50		
ar <u>m</u> ce	pproved load bearing square shaped natural stones from pproved quarry minimum crushing strength 7.5 N/mm2, nedium chisel dressed on both sides, built to courses in ement/ sand (1:3) mortar; as described in:- 00mm Thick walling.	SM	51		
M 30	<u>ardcore</u> 00mm Thick hardcore filling in making up levels; laid, well evelled and compacted in 150 mm thick (maximum) layers.	SM	44		
N 50	linding 0mm Thick approved quality murram blinding to surfaces of ardcore, rolled smooth.	SM	44		
P Te ar pr ac	nti-termite treatment ermidor 25EC Anti-termite chemical treatment, or other equal nd approved anti-termite insecticide: applied by approved rofessional pest control specialist: applied strictly in ccordance with the manufacturer's instructions: 10 year uarantee.	SM	44		
Q 10 ov	amp Proof Membrane 000 Gauge polythene sheet damp proofing membrane laid ver hardcore bed, laid in minimum 150mm side laps; neasured nett - no allowances made for laps) - Allow for laps.	SM	50		
C/	ARRIED TO COLLECTION			 	

A Finish SM 9 B Approved bituminous paint to rendered plinths. SM 9 C EC00 x 600 x 80 mm Thick precast concrete paiving slabs square patterns pointed in cemendsand (14) mortar and bedded on 50 SM 9 C CARRIED TO COLLECTION SM 24 Collection SM 9 Brought forward from Bill 2/54/1 SM 9 Brought down from above SM 9	KSHS. CTS.
A 16mm Thick cement/sand (1:3) render to plinth; wood float finish. SM 9 B Approved bituminous paint to rendered plinths. SM 9 C Precast Concrete Slabs 600 x 600 x 80 mm Thick precast concrete paving slabs square patterns pointed in cement/sand (1:4) mortar and bedded on 50 mm sand bed on and including hardcore bed. SM 44 C CARRIED TO COLLECTION SM 44 Brought forward from Bill 2/S4/1 Image: Simple forward from Bill 2/S4/2 Image: Simple forward from Bill 2/S4/2	
C Precast Concrete Slabs 600 x 600 x 80 mm Thick precast concrete paving slabs square patterns pointed in cement/sand (1:4) mortar and bedded on 50 mm sand bed on and including hardcore bed. SM 44 C CARRIED TO COLLECTION Image: SM Image: SM 44 C COLLECTION Image: SM	
C 600 x 600 x 80 mm Thick precast concrete paving slabs square patterns pointed in cement/sand (1:4) mortar and bedded on 50 mm sand bed on and including hardcore bed. SM 44 C CARRIED TO COLLECTION Image: collection in the second sec	
COLLECTION Brought forward from Bill 2/S4/1 Brought forward from Bill 2/S4/2	
Brought forward from Bill 2/S4/1 Brought forward from Bill 2/S4/2	
Brought forward from Bill 2/S4/1 Brought forward from Bill 2/S4/2	
Brought forward from Bill 2/S4/2	
Brought down from above	
TOTAL	
SUBSTRUCTURES	
CARRIED TO SUMMARY OF SECTION NO. 4	

ITEM		UNIT	QTY	RATE	KSHS. CTS.
	SECTION NO. 4				
	OFFICE BLOCK				
	ELEMENT NO. 2				
	<u>SUPERSTRUCTURES</u>				
	Reinforced Concrete Superstructures				
	<u>Sawn formwork: to</u>				
	Sides and soffits: beams.	SM	33		
В	Sides: columns.	SM	9		
	Bar reinforcement: High tensile reinforcement to BS. 4461				
	including cutting bending overlaps spacer blocks and tying				
	<u>stirrups</u> Assorted.	KG	343		
С	Assorted.	KG	545		
	Vibrated reinforced concrete class 25/20 in:-				
D	Ring beams.	СМ	3		
Е	Columns.	СМ	1		
	TOTAL				
	SUPERSTRUCTURES				
	CARRIED TO SUMMARY OF SECTION NO. 4				

		UNIT	QTY	RATE	KSHS. CTS.
	SECTION NO. 4				
	<u>OFFICE BLOCK</u>				
	ELEMENT NO. 3				
	WALLING				
A	Approved load bearing square shaped natural stones from approved quarry, machine cut on both sides, built to courses in cement/ sand (1:3) mortar; complete with fair raking cutting to top of wall and labour and materials in eaves filling; including. reinforcing with 20 gauge galvanised mild steel butterfly tie hoop iron at every alternate course for walling less than 200mm thick; as described in:- 200mm Thick walling. Externally.	SM	44		
В	Ditto, Internally.	SM	-		
С	150mm Thick walling. Internally.	SM	26		
D	Hessian based bituminous felt 3 ply membrane damp proof course or other equal approved damp-proof course; laid on and including cement and sand (1:4) mortar:- 200 mm Wide.	LM	27		
E	150 mm Wide.	LM	11		
	TOTAL				
	WALLING				
	CARRIED TO SUMMARY OF SECTION NO. 4				

ITEM		UNIT	QTY	RATE	KSHS. CTS.
	SECTION NO. 4				
	OFFICE BLOCK				
	ELEMENT NO. 4				
	ROOFING & RAINWATER DISPOSAL				
	(ALL PROVISIONAL)				
	Roof Covering				
А	IT5 26 gauge prepainted galvanized corrugated iron sheets with overall width of 1,020mm, effective cover width of 910mm and end laps of 250mm (all measured net): fixed to mild steel zed- purlins (m.s.) with and including nails or 8mm dia. corroshield self-tapping screws; with rubber washers and capping; complete with raking cutting as necessary; all fixed in accordance with manufacturer's printed instructions.	SM	63		
В	Ridge /hip cover accessory in IT5 profile 26 gauge; fixed in accordance with manufacturer's printed instructions.	LM	11		
С	Flashing accessory ditto, to valleys.	LM	-		
	Roof Structure				
	Sawn cypress second grade; pressure impregnated; hoisted to a height of approx. 2,700 mm above ground level; all nails, hoop iron, splice plates and other jointing accessories: treated with approved preservative; in trusses to structural engineer's				
D	<u>approval:</u> 100 x 50 mm Rafters.	LM	63		
E	100 x 50 mm Tie beam or Joist.	LM	51		
F	100 x 50 mm King post.	LM	15		
G	75 x 50mm Struts/ ties.	LM	70		
	Independent members				
н	100 x 50mm Purlins.	LM	123		
J	100 x 50mm Ridge/hip board.	LM	11		
К	Ditto Common Rafters.	LM	63		
L	Ditto, Valley rafters.	LM	-		
М	100 x 50 mm Wall plate on and including cement and sand (1:4) bed; plugged and fixed to concrete ring beam with and including 24 gauge hoop iron lapped over and nailed to wall plate and 100 mm dia. x 150 mm long mild steel fish tailed bolts at 1200mm c/c.	LM	38		
	CARRIED TO COLLECTION				

			QTY	KSHS. CTS.
	Nrot cypress; knot primed and stopped; fixed to trusses			
	25 x 225mm Wide fascia/barge boards.	LM	21	
F	Prepare and apply one coat wood primer, one undercoat and			
	wo finishing coats of "Crown' first quality gloss oil paint:			
	ascia/barge boards, 200 - 300 mm girth.	LM	21	
F	Rainwater Goods			
1	14 Gauge galvanised mild steel primed and prepainted (m.s)			
	gutters, pipes and fittings			
	250 x 300mm High purpose made box gutters, with and			
	ncluding colas lining, jointed with mastic and bolts and			
	ixed to fascia boards (m.s) with and including approved	LM	21	
	prackets at 900mm centres, laid to falls to fulbora outlets			
((m.s).			
DE	Extra over for closed ends.	NO	2	
EE	Extra over for 75mm fulbora outlets.	NO	2	
			-	
	75mm Dia. Pressed steel rainwater down pipe jointed with			
	nemp gasket and cold caulking compound fixed to columns	LM	6	
v	with approved holderbats.			
GE	Extra over for swanneck.	NO	2	
	Extra over for shoe.	NO	2	
ΗE	extra over for shoe.	NO	2	
P	Prepare and apply 3 coats gloss oil paint as "Crown Paint" or			
	other equal approved equivalent to metal surfaces in approved colour to:			
	Metal surfaces, generally.	SM	13	
	<u>n wrot cypress</u> 20mm Thick T&G boarding in 75mm widths to eaves on and			
	ncluding 50 x 50mm sawn treated cypress brandering at			
	500mm c/c and 75 x 50mm timber brackets at 1800mm centres.	SM	13	
	•••••••••••••••••••••••••••••••••••••••			
L 2	25mm Wrot cypress quadrant, bedded, plugged and fixed to			
	wall/fascia at junction with T&G boarding (m.s).	LM	21	
	Prepare and apply three coats premium quality clear varnish			
	rom an approved manufacturer		10	
МТ	limber surfaces.	SM	13	
NC	Ditto, 0-100mm girth.	LM	21	
	CARRIED TO COLLECTION			

1	UNIT	QTY	RATE	KSHS. CTS
COLLECTION				
Brought forward from Bill 2/S4/6				
Brought forward from Bill 2/S4/7				
TOTAL				
ROOFING & RAINWATER DISPOSAL				

ITEM		UNIT	QTY	RATE	KSHS. CTS.
	SECTION NO. 4				
	OFFICE BLOCK				
	ELEMENT NO. 5				
	<u>WINDOWS</u>				
	Window moulds/ cill in cement sand 1:4 mix; cill fair faced, twice throated, twice weathered:				
А	100 x 50 mm Thick.	LM	12		
	Prepare surfaces, apply three coats 'Crown Solo' vinyl emulsion				
Р	paint or other equal approved equivalent: to	1.5.4	12		
В	Concrete surfaces.	LM	12		
	Purpose made mild steel metal casement windows; comprising				
	$25 \times 25 \times 3$ mm Z-sections mullions and transoms, 50mm dia. x 3mm thick mild steel louvres welded to and including 50 x 50 x				
	2mm mild steel frames at specified centres; all neatly cut, bent				
	and welded to pattern; complete with brass fixing lugs, stay bars, fasteners and all other ironmongery, and with permanent.				
	vents with 3-ply mosquito gauze at the top; with one coat red				
	oxide primer: build into masonry including bedding frames in cement and sand (1:3) mortar and pointing in mastic all round:				
С	Window overall size 1,200mm x 1,200mm high; to Project Manager's detail.	NO	4		
D	Ditto size 900mm x 1,200mm high; ditto.	NO	3		
	Glazing				
F	Provide sizes as per detail x 5 mm thick clear glass unit complete with rubber gasket and rubber beadings all round.	SM	6		
	complete with rubbel gasket and rubbel beadings an round.				
G	Ditto, obscure.	SM	-		
	Three coats first quality gloss oil paint to Crown Paints or equal				
	and approved equivalent:-	SM	26		
н	To metal surfaces; both sides measured flat.	SIVI	26		
	TOTAL				
	WINDOWS				
	CARRIED TO SUMMARY OF SECTION NO. 4				

ITEM		UNIT	QTY	RATE	KSHS. CTS.
	SECTION NO. 4				
	OFFICE BLOCK				
	ELEMENT NO. 6				
	DOORS				
	Mild Steel Doors				
	Mild steel door overall size 2,000 x 2,100 mm high; with 2no.				
	equal openable leaves: each leaf comprising 50mm dia. x 3mm thick mild steel louvres welded to and including 50 x 50 x 2mm				
	mild steel frames at specified centres; all neatly cut, bent and				
	welded to pattern; with one coat red oxide primer and including fixing to and making good masonry/ concrete surfaces; to	-			
	Project Manager's detail				
A	Door overall size 900 x 2,400 mm high ; to Project Manager's detail. Externally.	NO	4		
	In mild steel				
В	50 x 50 x 2mm RHS frame bedded in masonry/ concrete surfaces.	LM	23		
	Three coats first quality gloss oil paint to Crown Paints or equal				
с	<u>and approved:-</u> To doors; both sides measured flat.	SM	18		
		-	-		
D	Ditto, 100 - 200mm girth.	LM	23		
	Supply and fix: 'UNION' or other equal approved ironmongery:				
	matching screws: locks to include a set of 3 keys: available from their authorised local dealers; to Project Manager's approval;				
E	<u>welded to frame.</u> 100mm Soldered mild steel washered hinges.	PRS	6.0		
F	Union master keyed cylinder lock.	NO	4		
G	Stainless steel lever handles.	NO	8		
	<u>Timber doors</u>				
н	45mm Thick solid core ordinary flush door overall size 900 x 2,400mm high: to Project Manager's detail.	NO	-		
J	Ditto, overall size 1,200 x 2,400mm high: to Project Manager's detail.	NO	-		
	In wrot cypress, prime grade				
к	Ex. 120 x 25mm moulded frames.	LM	-		
L	Ex. 75 x 25mm moulded architrave.	LM	-		
М	Ex. 100 x 25mm transomes.	LM	-		
Ν	Ex. 25 x 25mm beading to glazing (m.s).	LM	-		
	CARRIED TO COLLECTION				

ITEM		UNIT	QTY	RATE	KSHS. CTS.
	Durana and annu case set of all minium word miner hafers				
	Prepare and apply one coat of aluminium wood primer before fixing: to back of wood				
	Over 100 but not exceeding 200 mm girth.	LM	-		
В	Not exceeding 100 mm girth.	LM	-		
	Prepare surfaces: apply three coats first quality gloss oil paint or				
	other equal approved to:				
С	General timber surfaces.	SM	-		
D	Ditta: 100mm 200 mm sinth	LM			
D	Ditto: 100mm - 200 mm girth.	LIVI	-		
E	Not exceeding 100 mm girth.	LM	-		
F	<u>Glazing</u> Provide sizes as per detail x 5 mm thick clear glass unit to				
	timber glazing beads (m.s).	SM	-		
	Supply and fix: 'UNION' or other equal approved ironmongery:				
	matching screws: locks to include a set of 3 keys: available from				
	their authorised local dealers; to Project Manager's approval;				
G	<u>welded to frame.</u> 100mm Brass butt hinges.	PRS	-		
0	Toomin brass batt ninges.				
Н	Indicator lock "Vacant/Engaged".	NO	-		
		NO			
J	Door handles.	NO	-		
К	Rubber door stop (floor/ wall mounted).	NO	-		
	CARRIED TO COLLECTION				
	COLLECTION				
	Brought forward from Bill 1(C)/S4/9				
	Brought down from above				
	TOTAL DOORS				
	CARRIED TO SUMMARY OF SECTION NO. 4				
J	0			1	0

	SECTION NO. 4			
	SECTION NO. 4			
-	OFFICE BLOCK			
E	ELEMENT NO. 7			
F	FINISHES			
F	Floor Finishes			
A a	Screed: cement and sand (1:4) on concrete: wood floated. 32mm Thick screed with approved integral dust proofing additive; laid to falls and cross falls, wood float finished; to receive terrazzo finish (m.s).	SM	50	
1	Terrazzo Paving			
	15mm Thick insitu terrazzo paving which chippings of colours		50	
	approved by the Project Manager and to Project Manager's design and patterns on screeded bed (m.s.)	SM	50	
C 1	100 x 20mm Thick terrazzo skirting.	LM	49	
DB	32 x 3 mm Plastic dividing strips to Project Manager's design.	LM	146	
Ŋ	Wall Finishes			
I	Internal wall finishes			
4	Plaster; 9mm first coat of cement, lime putty and sand (1:2:9); 4mm second coat of cement lime putty and sand (1:1:6); wood floated			
	13mm Thick to concrete/ masonry surfaces.	SM	96	
ţ	Backing; cement and sand 1:4 with approved integral dust proofing additive wood floated. 15mm Thick to receive ceramic tiles.	SM	-	
<u>c</u>	Ceramic wall tiles to regular pattern bedded and jointed in cement mortar (1:4). Grouting joints with matching colour cement			
G	300 x 600 x 6mm non-slip ceramic tiles to plastered surfaces.	SM	-	
<u>c</u> e	Prepare surfaces and apply three coats silk vinyl emulsion paint of approved colour as 'Crown Paints' or similar approved equivalent to:			
ΗF	Plastered surfaces.	SM	96	
Ē	External wall finishes			
	Cement and sand(1:3) render:			
F L	To concrete/ masonry surfaces.	SM	14	
	CARRIED TO COLLECTION			

A Pripare and apply three costs of exterior quality emulsion permacroic paint with Tellma S'Crown Paints' or equal and approved equivalent; to rendered surfaces. SM 14 B Extra over walling for key pointing with neat half round recessed horizontal and flush vertical joints in cement and sand (14) SM 44 C Birm Thick gyssum ceiling edged with approved scrim joint fliffer/toxed specified centres to and including steel hangers/25A25 timber eggcrate framework to Architects approval with and including approved screws. Ceiling height as per Architectural sections. SM 50 D Ex: 75 x 75 mm Gypsum ceiling edged with approved equivalent. to Gypsum Surfaces. apply three costs silk vinyl emulsion paint as the structural sections. SM 50 E Gypsum Surfaces. apply three costs silk vinyl emulsion paint as the structural sections. SM 50 F Ditto, 100-200mm girth. LM 49 49 Collection Si 50 50 F Ditto, 100-200mm girth. LM 49 F Ditto, 100-200mm girth. LM 10 10	IS. CTS.
B Extra over walling for key pointing with next half round recessed horizontal and flush vertical joints in cement and sand (1:4) motar. SM 44 Ceiling SM 44 C Gynsum Ceiling edged with approved scrim joint filter,fixed at specified centres to and including stell hanger;25x25 timber eggrarte framework to Architect's approval with and including approved screws. Ceiling height as per Architectural sections. SM 50 D Ex. 75 x 75 mm Gypsum cornice, moulded. LM 49 Prepare surfaces. apply three coats silk vinyl emulsion paint as: "Crown Paint Cor other equal and approved equivalent. to SM 50 F Ditto, 100-200mm girth. LM 49 Collection Collection SM Brought forward from Bill 1/CI/S4/11 Brought down from above Image: Collection Image: Collection	
Gypsum Ceiling SM 50 C 9mm Thick gypsum ceiling edged with approved scrim joint filler,fixed at specified centres to and including steel hanger,J25x25 timber eggcrate framework to Archiect's approval with and including approved screws. Ceiling height as per Architectural sections. SM 50 D Ex. 75 x 75 mm Gypsum cornice, moulded. LM 49 Prepare surfaces, apply three coats silk vinyl emulsion paint as. "Crown Paint" or other equal and approved equivalent to Gypsum surfaces. SM 50 F Ditto, 100-200mm girth. LM 49 CARRIED TO COLLECTION Collection Brought forward from Bill 1(C)/54/11 Brought down from above	
C 9mm Thick gypsum ceiling edged with approved scrim joint filler,fixed at specified centres to and including steel hangers/25x25 times regreate farmework to Archiect's approval with and including approved screws. Ceiling height as per Architectural sections. SM 50 D Ex. 75 x 75 mm Gypsum cornice, moulded. LM 49 Prepare surfaces, apply three coats silk vinyl emulsion paint as: "Crown Paint" or other equal and approved equivalent: to Gypsum surfaces. SM 50 F Ditto, 100-200mm girth. LM 49 Collection Collection Collection SM 50 F Ditto, 100-200mm girth. LM 49 Collection Collection SM Brought forward from Bill 1(C)/S4/11 Brought down from above	
Prepare surfaces. apply three coats silk vinyl emulsion paint as. SM 50 E Gypsum surfaces. SM 50 F Ditto, 100-200mm girth. LM 49 CARRIED TO COLLECTION C CARRIED TO COLLECTION Image: Collection Brought forward from Bill 1(C)/S4/11 Image: Collection Image: Collection Brought down from above Image: Collection Image: Collection	
"Crown Paint" or other equal and approved equivalent: to Gypsum surfaces. SM 50 F Ditto, 100-200mm girth. LM 49 CARRIED TO COLLECTION Image: Constraint of the second	
COLLECTION COLLECTION Brought forward from Bill 1(C)/S4/11 Brought down from above	
COLLECTION Brought forward from Bill 1(C)/S4/11 Brought down from above	
COLLECTION Brought forward from Bill 1(C)/S4/11 Brought down from above	
Brought forward from Bill 1(C)/S4/11 Brought down from above	
Brought forward from Bill 1(C)/S4/11 Brought down from above	
Brought down from above	
TOTAL	
	ſ
FINISHES	
CARRIED TO SUMMARY OF SECTION NO. 4	

SECTION NO.4 OFFICE BLOCK SECTION SUMMARY ELEMENT 1 SUBSTRUCTURES 2 SUPERSTRUCTURES 3 WALLING 4 ROOFING & RAINWATER DISPOSAL 5 WINDOWS 6 DOORS 7 FINISHES YOTAL OFFICE BLOCK	ITEM		UNIT	QTY	RATE	KSHS.	CTS.
SECTION SUMMARY ELEMENT 1 SUBSTRUCTURES 2 SUPERSTRUCTURES 3 WALLING 4 ROOFING & RAINWATER DISPOSAL 5 WINDOWS 6 DOORS 7 FINISHES 7 FINISHES 8 TOTAL		SECTION NO. 4					
SECTION SUMMARY ELEMENT 1 SUBSTRUCTURES 2 SUPERSTRUCTURES 3 WALLING 4 ROOFING & RAINWATER DISPOSAL 5 WINDOWS 6 DOORS 7 FINISHES 7 FINISHES 8 TOTAL							
I ELEMENT		<u>OFFICE BLOCK</u>					
1 SUBSTRUCTURES :		SECTION SUMMARY					
1 SUBSTRUCTURES :		ELEMENT					
2 SUPERSTRUCTURES ::							
3 WALLING :	1	SUBSTRUCTURES		·			
4 ROOFING & RAINWATER DISPOSAL : 5 WINDOWS : 6 DOORS : 7 FINISHES : INISHES TOTAL OFFICE BLOCK	2	SUPERSTRUCTURES		:			
4 ROOFING & RAINWATER DISPOSAL : 5 WINDOWS : 6 DOORS : 7 FINISHES : INISHES TOTAL OFFICE BLOCK	2						
5 WINDOWS :	3	WALLING		•			
6 DOORS ::	4	ROOFING & RAINWATER DISPOSAL		:			
6 DOORS ::	_						
7 FINISHES :	5	WINDOWS		:			
TOTAL OFFICE BLOCK	6	DOORS		:			
TOTAL OFFICE BLOCK	-						
OFFICE BLOCK	/	FINISHES		:			
OFFICE BLOCK							
OFFICE BLOCK							
OFFICE BLOCK							
OFFICE BLOCK							
OFFICE BLOCK							
OFFICE BLOCK							
OFFICE BLOCK							
OFFICE BLOCK							
		CARRIED TO SUMMARY OF BILL 2					

WASTE CUBICLE

BILL 2; SECTION NO. 5:

SECTION NO. 5Image: section of the sectio	ITEM		UNIT	QTY	RATE	KSHS. CTS.
LEMENT NO. 1SubstructuresALL PROVISIONAL)		SECTION NO. 5				
SUBSTRUCTURES (AL PROVISIONAL)SUBSTRUCTURES (AL PROVISIONAL)Substructures (Provisional)Substructures (Provi		WASTE CUBICLE				
IALL PROVISIONAL)Image: set of all vegetation including small trees, scrubs and busies; grub up roots; load and cart away material to spoil.SM45BExcavation Oversite excavation to reduce levels; average depth of 200mm. commencing from stripped level.SM45CBuk excavation in red cotton soil: depth not exceeding 1.50m commencing from stripped level.CM18DExcavate trenches for strip foundation: depth not exceeding 1.50m commencing from stripped level.CM18EExcavate pits for column bases: ditto.CM14FExcavation Extra over all excavation for breaking up rock irrespective of class of rock.CM21HRemoval of surplus materials not compact in 150 mm layers; selected excavated materials.CM21JAllow for upholding and supporting sides of excavations including any necessary plunking and strutting.ITEMITEMLSong roft water and maintain all substructural works free from water by any means necessary including pumping. bating, etc.SM9		ELEMENT NO. 1				
ASite Clearance Clear site of all vegetation including small trees, scrubs and bushes; grub up roots; load and cart away material to spoil.SM45BExcavation Oversite excavation to reduce levels; average depth of 200mm. commencing from stripped level.SM45CBulk excavation in red cotton soil: depth not exceeding 1.50m to commencing from stripped level.CM.DExcavate trenches for strip foundation: depth not exceeding 1.50m commencing from stripped level.CM18EExcavate pits for column bases: ditto.CM14FExtra over all excavation for breaking up rock irrespective of class of rock.CM21GApproved fillings around columns and sub-walls: backfill, water and compact in 150 mm layers; selected excavated materials.CM21HRemoval of surplus materials by the local authority.ITEMITEMJAllow for upholding and supporting sides of excavations including any necessary plunking and strutting.ITEMKRemove surplus excavated spoil from site to a place approved by the local authority.ITEMJAllow for upholding and supporting sides of excavations including any necessary plunking and strutting.ITEMLSom Thick blinding under column bases.SM9		<u>SUBSTRUCTURES</u>				
A Clear site of all vegetation including small trees, scrubs and bushes; grub up roots; load and cart away material to spoil. SM 45 B Oversite excavation to reduce levels; average depth of 200mm. SM 45 C Bulk excavation to reduce levels; average depth of 200mm. SM 45 D Excavation in red cotton soil: depth not exceeding 1.50m cmmencing from stripped level. CM 18 E Excavate trenches for strip foundation: depth not exceeding 1.50m commencing from stripped level. CM 14 F Excavate pits for column bases: ditto. CM 14 F Rock excavation for breaking up rock irrespective of class of rock. CM 8 G Approved fillings around columns and sub-walls: backfill, water and compact in 150 mm layers; selected excavated materials. CM 21 H Removal of surplus materials point from site to a place approved by the local authority. ITEM 21 J Allow for upholding and strutting. ITEM ITEM 21 J Remove starplus materials and maintain all substructural works free from water by any means necessary including pumping, baing, etc. SM 9 L S0mm Thick blinding under column bases. SM 9		(ALL PROVISIONAL)				
BOversite excavation to reduce levels; average depth of 200mm.SM445CBulk excavation in red cotton soil: depth not exceeding 1.50m commencing from stripped level.CM.DExcavate trenches for strip foundation: depth not exceeding 1.50m commencing from stripped level.CM118EExcavate trenches for strip foundation: depth not exceeding 1.50m commencing from stripped level.CM118EExcavate pits for column bases: ditto.CM114FExtra over all excavation for breaking up rock irrespective of class of rock.CM8GApproved fillings around columns and sub-walls: backfill, water and compact in 150 mm layers; selected excavated materials.CM21HRemoval of surplus materials network upholding and supporting sides of excavations including any necessary plunking and strutting.ITEMITEMJAllow for upholding and supporting sides of excavations including any meessary plunking and strutting.ITEMITEMLSomm Thick blinding under column bases.SM99	A	Clear site of all vegetation including small trees, scrubs and	SM	45		
commencing from stripped level.CMImage: CMDExcavate trenches for strip foundation: depth not exceeding 1.50m commencing from stripped level.CM18EExcavate pits for column bases: ditto.CM14FExtra over all excavation for class of rock.CM14GReturn, fill and ram Approved fillings around columns and sub-walls: backfill, water and compact in 150 mm layers; selected excavated materials.CM21HRemoval of surplus materials by the local authority.CM21JAllow for upholding and supporting sides of excavations including any necessary plunking and strutting.ITEMLSomm Thick blinding under column bases.SM9	В		SM	45		
1.50m commencing from stripped level.CM18EExcavate pits for column bases: ditto.CM14FExtra over all excavation for breaking up rock irrespective of class of rock.CM8GReturn, fill and ram Approved fillings around columns and sub-walls: backfill, water and compact in 150 mm layers; selected excavated materials.CM21HRemoval of surplus materials by the local authority.CM21JAllow for upholding and supporting sides of excavations including any necessary plunking and strutting.ITEMKDisposal of Water Remove stagnant water and maintain all substructural works free from water by any means necessary including pumping, baling, etc.ITEMLSomm Thick blinding under column bases.SM9	С		СМ	-		
Reck excavationCMFExtra over all excavation for breaking up rock irrespective of class of rock.CM8GReturn, fill and ram Approved fillings around columns and sub-walls: backfill, water and compact in 150 mm layers; selected excavated materials.CM21HRemoval of surplus materials Remove surplus excavated spoil from site to a place approved by the local authority.CM21JPlunking and strutting Allow for upholding and supporting sides of excavations including any necessary plunking and strutting.ITEMKDisposal of Water Remove stagnant water and maintain all substructural works free from water by any means necessary including pumping, baling, etc.ITEMLMass concrete class 15: in S0mm Thick blinding under column bases.SM9	D		СМ	18		
FExtra over all excavation for breaking up rock irrespective of class of rock.CM8GReturn, fill and ram Approved fillings around columns and sub-walls: backfill, water and compact in 150 mm layers; selected excavated materials.CM21HRemoval of surplus materials Remove surplus excavated spoil from site to a place approved by the local authority.CM21JPlunking and strutting Allow for upholding and supporting sides of excavations including any necessary plunking and strutting.ITEMKDisposal of Water Remove stagnant water and maintain all substructural works free from water by any means necessary including pumping, baling, etc.ITEMLMass concrete class 15: in S0mm Thick blinding under column bases.SM9	E	Excavate pits for column bases: ditto.	СМ	14		
GApproved fillings around columns and sub-walls: backfill, water and compact in 150 mm layers; selected excavated materials.CM21HRemoval of surplus materials Remove surplus excavated spoil from site to a place approved by the local authority.CM21JPlunking and strutting Allow for upholding and supporting sides of excavations including any necessary plunking and strutting.ITEMKDisposal of Water Remove stagnant water and maintain all substructural works free from water by any means necessary including pumping, baling, etc.ITEMLMass concrete class 15: in SOmm Thick blinding under column bases.SM9	F	Extra over all excavation for breaking up rock irrespective of	СМ	8		
HRemove surplus excavated spoil from site to a place approved by the local authority.CM21JPlunking and strutting Allow for upholding and supporting sides of excavations including any necessary plunking and strutting.ITEMKDisposal of Water Remove stagnant water and maintain all substructural works free from water by any means necessary including pumping, baling, etc.ITEMLMass concrete class 15: in 50mm Thick blinding under column bases.SM9		Approved fillings around columns and sub-walls: backfill, water	СМ	21		
JAllow for upholding and supporting sides of excavations including any necessary plunking and strutting.ITEMKDisposal of Water Remove stagnant water and maintain all substructural works free from water by any means necessary including pumping, baling, etc.ITEMLMass concrete class 15: in 50mm Thick blinding under column bases.SM9	н	Remove surplus excavated spoil from site to a place approved	СМ	21		
K Remove stagnant water and maintain all substructural works free from water by any means necessary including pumping, baling, etc. ITEM L Mass concrete class 15: in 50mm Thick blinding under column bases. SM 9	J	Allow for upholding and supporting sides of excavations	ITEM			
L 50mm Thick blinding under column bases. SM 9	К	Remove stagnant water and maintain all substructural works free from water by any means necessary including pumping,	ITEM			
M Ditto under strip foundation. SM 12			SM	9		
	М	Ditto under strip foundation.	SM	12		
CARRIED TO COLLECTION		CARRIED TO COLLECTION				

ITEM		UNIT	QTY	RATE	KSHS. CTS.
А	<u>Vibrated reinforced concrete class 25/20 in:-</u> Column bases.	СМ	3		
В	Columns.	СМ	1		
С	Strip foundation footing.	СМ	3		
D	150mm Thick floor slab.	SM	45		
	Bar reinforcement: High tensile reinforcement to BS. 4461 including cutting, bending, overlaps, spacer blocks and tying stirrups:				
Е	Assorted.	KG	272		
F	<u>Sawn formwork: to</u> Sides: column bases.	SM	8		
G	Sides: columns.	SM	5		
н	Sides: strip footing.	SM	8		
J	Edges: floor slab, 75 - 150mm wide	LM	20		
К	BRC Fabric mesh reinforcement Ref. A142 laid in concrete. surface bed with minimum 150mm side and end laps (measured nett - no allowances made for laps; including bends tying wire and distance blocks) - Allow for laps and connection to existing mesh reinforcement. To floor slab.	SM	45		
L	Approved load bearing square shaped natural stones from approved quarry minimum crushing strength 7.5 N/mm2, medium chisel dressed on both sides, built to courses in cement/ sand (1:3) mortar; as described in:- 200mm Thick walling.	SM	29		
М	<u>Hardcore</u> 300mm Thick hardcore filling in making up levels; laid, well levelled and compacted in 150 mm thick (maximum) layers.	SM	41		
N	<u>Blinding</u> 50mm Thick approved quality murram blinding to surfaces of hardcore, rolled smooth.	SM	41		
Ρ	Anti-termite treatment Termidor 25EC Anti-termite chemical treatment, or other equal and approved anti-termite insecticide: applied by approved professional pest control specialist: applied strictly in accordance with the manufacturer's instructions: 10 year guarantee.	SM	41		
Q	Damp Proof Membrane 1000 Gauge polythene sheet damp proofing membrane laid over hardcore bed, laid in minimum 150mm side laps; (measured nett - no allowances made for laps) - Allow for laps.	SM	45		
	CARRIED TO COLLECTION				

		UNIT	QTY	RATE	KSHS. CTS.
А	<u>Plinth Finish</u> 16mm Thick cement/sand (1:3) render to plinth; wood float finish.	SM	6		
В	Approved bituminous paint to rendered plinths.	SM	6		
С	<u>Precast Concrete Slabs</u> 600 x 600 x 80 mm Thick precast concrete paving slabs square patterns pointed in cement/sand (1:4) mortar and bedded on 50 mm sand bed on and including hardcore bed.	SM	20		
	CARRIED TO COLLECTION				
	COLLECTION				
	Brought forward from Bill 2/S5/1				
	Brought forward from Bill 2/S5/2				
	Brought down from above				
	TOTAL				
	SUBSTRUCTURES				
	CARRIED TO SUMMARY OF SECTION NO. 5				

Reinforced ofSawn formwerASides and sorBSides: columnBar reinforceincluding_custirrupsCAssorted.Vibrated reinDRing beams.EColumns.Structural SiAll steel wornprimer beforPrices shall inposition andplates, bracksundries is agthey are attaManager's diThe following1,500mm Higsteel gusset pand 4 No. 25(m.s): stanchiD100 x 100 x 44E60 x 60 x 4mFEittingsF250 x 250 x 6(2 No. to anddrilling of 4 NG25mm Diame		UNIT	QTY	RATE	KSHS. CTS.
ELEMENT NSUPERSTRUReinforced fReinforced fSides and sorBSides: columnBar reinforceincluding_custirrupsCAssorted.Vibrated reinDRing beams.EColumns.BStructural SiAll steel wornprimer beforPrices shall inposition andplates, bracksundries is authey are attaManager's diThe following1,500mm Higsteel gusset iand 4 No. 25(m.s); stanchiD100 x 100 x 40E60 x 60 x 4mF250 x 250 x 60(2 No. to anddrilling of 4 hG25mm Diame	<u>DN NO. 5</u>				
ELEMENT NSUPERSTRUReinforced fReinforced fSides and sorBSides: columnBar reinforceincluding_custirrupsCAssorted.Vibrated reinDRing beams.EColumns.BStructural SiAll steel wornprimer beforPrices shall inposition andplates, bracksundries is authey are attaManager's diThe following1,500mm Higsteel gusset fand 4 No. 25(m.s): stanchiD100 x 100 x 40E60 x 60 x 4mF250 x 250 x 60(2 No. to anddrilling of 4 No.G25mm Diame					
SUPERSTRUReinforced ofReinforced ofSides and soreBSides: columnBar reinforceincluding_custirrupsCAssorted.Vibrated reinDRing beams.EColumns.Structural SiAll steel wornprimer beforPrices shall inposition andplates, bracksundries is agthey are attaManager's diThe following1,500mm Higsteel gusset painand 4 No. 25(m.s.): stanchiD100 x 100 x 40E60 x 60 x 4mF250 x 250 x 60(2 No. to anddrilling of 4 No.G25mm Diame					
Reinforced ofASawn formwerSides and sorBSides: columnBar reinforceincluding_custirrupsCAssorted.Vibrated reinDRing beams.EColumns.EColumns.Structural SiA// steel wornprimer beforPrices shall inposition andplates, bracksundries is agthey are attaManager's diThe following1,500mm Higsteel gusset jand 4 No. 25(m.s): stanchiD100 x 100 x 4E60 x 60 x 4mFFittingsFSto x 250 x 6(2 No. to anddrilling of 4 NG25mm Diame	<u>NT NO. 2</u>				
 A Sawn formwa Sides and so Sides and so Sides: column Bar reinforce including cu stirrups C Assorted. Vibrated rein Ring beams. E Columns. E Columns. Structural Si All steel worm primer befor Prices shall in position and plates, brack sundries is au they are atta Manager's di Its (manager's di Its (<u>STRUCTURES</u>				
ASides and solBSides: columnBar reinforce including_cu stirrupsCAssorted.Vibrated reinDRing beams.EColumns.EColumns.BStructural Si All steel worn primer befor Prices shall in position and plates, brack sundries is ag they are atta Manager's diDIne following steel gusset p and 4 No. 25 (m.s): stanchiD100 x 100 x 4 E 60 x 60 x 4mF250 x 250 x 6 (2 No. to and drilling of 4 No.	rced Concrete Superstructures				
 B Sides: column Bar reinforce including curstirrups C Assorted. Vibrated rein D Ring beams. E Columns. E Columns. Structural Sting beams. E Columns. Structural Sting beams. E Columns. Structural Sting beams. E Columns. The following 1,500 mm Hig steel gusset pand 4 No. 25 (m.s); stanchi D 100 x 100 x 44 E 60 x 60 x 4m F 1250 x 250 x 60 (2 No. to and drilling of 4 No. 25 (m.s); stanchi 	ormwork: to				
Bar reinforce including_cu stirrups C Assorted. Vibrated rein D Ring beams. E Columns. Structural Si All steel worn primer befor Prices shall in position and plates, brack sundries is ag they are atta Manager's di The following 1,500mm Hig steel gusset parts and 4 No. 25 (m.s); stanchi D 100 x 100 x 4 E 60 x 60 x 4m F 250 x 250 x 6 (2 No. to and drilling of 4 N	nd soffits: beams.	SM	16		
C Assorted. Vibrated rein D Ring beams. E Columns. E Columns. Structural St All steel word primer befor Prices shall in position and plates, brack sundries is au they are atta Manager's di The following 1,500mm Hig steel gusset p and 4 No. 25 (m.s): stanchi D 100 x 100 x 4 E 60 x 60 x 4m F 250 x 250 x 6 (2 No. to and drilling of 4 N	olumns.	SM	5		
C Assorted. Vibrated rein D Ring beams. E Columns. E Columns. Structural St All steel word primer befor Prices shall in position and plates, brack sundries is au they are atta Manager's di The following 1,500mm Hig steel gusset p and 4 No. 25 (m.s): stanchi D 100 x 100 x 4 E 60 x 60 x 4m Fittings F 250 x 250 x 6 (2 No. to and drilling of 4 N	forcement: High tensile reinforcement to BS. 4461				
C Assorted. Vibrated rein Ring beams. E Columns. E Columns. Structural Si All steel worn primer befor Prices shall in position and plates, brack sundries is au they are atta Manager's di The following 1,500mm Hig steel gusset p and 4 No. 25 (m.s): stanchi D 100 x 100 x 4 E 60 x 60 x 4m Fittings F 250 x 250 x 6 (2 No. to and drilling of 4 N	ng cutting bending overlaps spacer blocks and tying				
DRing beams.EColumns.EColumns.Structural Si All steel worn primer beforn Prices shall in position and plates, brack sundries is au they are atta Manager's daThe following steel gusset p and 4 No. 25 (m.s); stanchiD100 x 100 x 40E60 x 60 x 4mF250 x 250 x 6 (2 No. to and drilling of 4 NG25mm Diame		KG	176		
EColumns.Structural St All steel word primer befor Prices shall in position and plates, brack sundries is au they are atta Manager's diThe following steel gusset p and 4 No. 25 (m.s): stanchiD100 x 100 x 4E60 x 60 x 4mFittings (2 No. to and drilling of 4 NG25mm Diame	d reinforced concrete class 25/20 in:-				
Structural SiAll steel wordprimer beforprices shall inposition andplates, bracksundries is authey are attaManager's diThe following1,500mm Higsteel gusset pand 4 No. 25(m.s); stanchiD100 x 100 x 44E60 x 60 x 4mFittingsF250 x 250 x 6(2 No. to anddrilling of 4 NG25mm Diame	eams.	СМ	2		
All steel word primer beford Prices shall if position and plates, brack sundries is au they are attan Manager's data The following 1,500mm Hig steel gusset p and 4 No. 25 (m.s); stanchiD100 x 100 x 40 ED100 x 100 x 40 EF250 x 250 x 60 (2 No. to and drilling of 4 N G	ns.	СМ	1		
All steel word primer beford Prices shall if position and plates, brack sundries is au they are attand Manager's data The following 1,500mm Hig steel gusset p and 4 No. 25 (m.s); stanchiD100 x 100 x 40 ED100 x 100 x 40 EF250 x 250 x 60 (2 No. to and drilling of 4 No. 250 (m.s); stanchi					
primer beforPrices shall inposition andplates, bracksundries is authey are attaManager's diThe following1,500mm Higsteel gusset pand 4 No. 25(m.s); stanchiD100 x 100 x 4E60 x 60 x 4mFittingsF250 x 250 x 6(2 No. to anddrilling of 4 hG25mm Diame	ural Steel Superstructures I work shall be primed with two coats zinc chromate				
position and plates, brack sundries is a they are atta Manager's diThe following 1,500mm Hig steel gusset 1 and 4 No. 25 (m.s); stanchiD100 x 100 x 4E60 x 60 x 4mF250 x 250 x 6 (2 No. to and drilling of 4 hG25mm Diame	before fixing and touched up with one coat after fixing.				
plates, bracksundries is agthey are attaManager's diThe following1,500mm Higsteel gusset pand 4 No. 25(m.s); stanchiD100 x 100 x 4E60 x 60 x 4mFittingsF250 x 250 x 6(2 No. to anddrilling of 4 NG25mm Diame	shall include cost of steel members, assembling, fixing in				
sundries is ag they are atta Manager's di The following 1,500mm Hig steel gusset p and 4 No. 25 (m.s); stanchi D 100 x 100 x 4 E 60 x 60 x 4m Fittings F 250 x 250 x 6 (2 No. to and drilling of 4 N	n and of all associated gusset plates, cleats, caps, splice				
they are atta Manager's di The following 1,500mm Hig steel gusset p and 4 No. 25 (m.s): stanchi D 100 x 100 x 4 E 60 x 60 x 4m Fittings F 250 x 250 x 6 (2 No. to and drilling of 4 N G 25mm Diame	brackets, stiffeners and any other sundries; weight of the as is aggregated with the weight of the member to which				
Manager's diThe following1,500mm Higsteel gusset iand 4 No. 25(m.s): stanchiD100 x 100 x 4E60 x 60 x 4mFittingsF250 x 250 x 6(2 No. to anddrilling of 4 NG25mm Diame	e attached; All to be in accordance to the Project				
1,500mm Hig steel gusset ; and 4 No. 25 (m.s); stanchi D 100 x 100 x 4 E 60 x 60 x 4m <u>Fittings</u> F 250 x 250 x 6 (2 No. to and drilling of 4 N G 25mm Diame	er's details and approval				
steel gusset iand 4 No. 25(m.s); stanchiD100 x 100 x 4E60 x 60 x 4mF250 x 250 x 6(2 No. to and drilling of 4 NG25mm Diame	lowing in Grade 43A structural steel:-				
and 4 No. 25 (m.s); stanchi D 100 x 100 x 4 E 60 x 60 x 4m F 250 x 250 x 6 (2 No. to and drilling of 4 No. 4) G 25mm Diame	m High steel stanchions, with 250 x 250 x 6mm thick				
(m.s); stanchi D 100 x 100 x 4 E 60 x 60 x 4m Fittings 250 x 250 x 6 (2 No. to and drilling of 4 N) G 25mm Diame	usset plates (m.s) welded to top and bottom of stanchion,	-			
 D 100 x 100 x 4 E 60 x 60 x 4m <u>Fittings</u> F 250 x 250 x 6 (2 No. to and drilling of 4 N G 25mm Diame 	No. 25mm diameter x 250mm long steel anchor bolts tanchion bottom bolted to stub column, to:-				
E 60 x 60 x 4m <u>Fittings</u> F 250 x 250 x 6 (2 No. to and drilling of 4 N G 25mm Diame					
Fittings F 250 x 250 x 6 (2 No. to and drilling of 4 N G 25mm Diame	00 x 4mm Thick SHS columns.	KG	81		
F 250 x 250 x 6 (2 No. to and drilling of 4 N G 25mm Diame	x 4mm thick RHS tie beams.	KG	159		
(2 No. to and drilling of 4 N G 25mm Diame					
drilling of 4 f G 25mm Diame	50 x 6mm thick MS gusset plate welded to SHS columns,	NO	10		
	to anchor trusses, 2 No. to anchor foundation); including of 4 No. holes for bolts.	NO	16		
	Diameter 250mm long bolts with head, nut and washer.	NO	32		
Painting	đ				
H Prepare and	e and apply 3 coats of gloss oil paint to metal, 300 - n (max.) girth.	LM	26		
TOTAL					
SUPERSTRU	STRUCTURES				

SECTION NO. 5 WASTE CUBICLE ELEMENT NO. 3 WALLING A pproved load bearing square shaped natural stones from approved dumy, machine cut an bath sides, built to course in the second dumy, machine cut an bath sides, built to course in the pop ion at entry alternate course for walling less than 200mm indice: a described in: A 200mm Thick walling: Externally. SM 200mm Wide. UM 200mW W	ITEM		UNIT	QTY	RATE	KSHS. CTS.
ELEMENT NO. 3 WALLING Approved load bearing square shaped natural stones from approved duary. machine cut on both sides, built to courses in the port soul and labour and materials in awas filling, including, memory alternate course for walling less than 200mm. Thick are described in: SM 27 A 200mm Thick walling. Externally. SM 27 Hessian based bituminous felt 3 ply membrane damp proof. course and the thing is greater shaped natural stones from including greater and and (1:4) mortar: LM 20 B 200 mm Wide. LM 20 C Recently cash and thin tommsteel bars: 300 x 100 mm Thick course jalout on the think and thin tomm steel bars: 300 x 100 mm Thick course jalout on the throaded bedded in cement stand (1:3) mortar. To Planters and Kitchen Yard dwarf wall. LM 20 C Total Total Varian dialog (1:3) mortar. To Planters and Kitchen Yard dwarf wall. LM 20		SECTION NO. 5				
ELEMENT NO. 3 MALLING Approved load bearing square shaped natural stones from: spored quary, machine cut on both sides built to course in tenforcing with 20 gauge galaxies dmil steele built for gauge natural stones from: spored sectible difference SM 27 A 200mm Thick walling. Externally. SM 27 Hessian based bituminous felt 3 ply membrane damp proof. course or other equal approved damp-proof course. laid on and including centent and sand (1/3).mortar: LM 20 B 200 mm Wide. LM 20 C Precast/ Cast insitu concrete class 20.including moulds and. formwork and reinforced with 10mm tate! basis: a00 x 100 mm Thick coups play cut and twice throated! bedded in cenent/ sand (1:3) mortar. To Planters and Kitchen LM 20 Vari dwarf wail. LM 20 20 TotaL TotaL LM 20						
WALLING Approved load bearing square shaped natural stones from approved quary, machine cut on both sides, built to courses in, response will and labour and materials in easiers filing including, reinforcing with 20 gauge galvanised mild steel butterfly tie hoop iron at every alternate course for walling less than 200mm, thick, as described in: SM 27 A 200mm Thick walling. Externally. SM 27 Hessian based bituminous felt 3 ply membrane damp proof. course in including cement and sand (14) membrane damp proof. including cement and sand (14) membrane damp proof. S00 mm Wide. UM 20 B 200 mm Wide. UM 20 C The easian based bituminous felt 3 ply membrane damp proof. course in all control for output proof course. Jaid on and. The materia and (14) metrac. UM 20 B 200 mm Wide. UM 20 C Bain and color and thill nom rate. UM 20 300 × 100 mm Thick coping: splay cut and twice throated: bedded in cement sand (13) motrat. To Planters and Kitchen Vari dwarf wall. UM 20 Vari dwarf wall. Extended for the equal plance damp. The planter sand Kitchen Vari dwarf wall. UM 20						
Approved load bearing square shaped natural stones from approved quary, machine cut on both sides, built to courses in. rement/ sand (13) motar, complete with fair raking cutting to top of wall and labour and materials in exercisifing, including. http://s.ad.decribed.in: SM 27 A 200mm Thick walling. Externally. SM 27 Hessian based bituminous fielt 3 ply membrane damp proof. course or other equal approved damp-proof course: laid on and including cement and sand (1/4) montar: LM 20 B 200 mm Wide. LM 20 C 300 x 100 mm Thick coping: splay cut and twice throated: bedded in cement/ sand (1:3) mortar. To Planters and Kitchen LM 20 Varid dwarf wall. SM 20 SM 20		ELEMENT NO. 3				
approved quarry, machine cut on both sides, built to courses in. approved quarry, machine cut on both sides, built to courses in. top of wall and labour and materials in aews filling including, reinforcing with 20 quage galvaniated mild steel butterfly tie. hoop into at every alternate course for walling less than 200mm, thick; as described in: A 200mm Thick walling. Externally. SM 27 Hessian based bituminous fielt 3 phy membrane damp proof. course crother equal approved damp-proof course; laid on and including cement and and (1:4) mortar: B 200 mm Wide. LM 20 Precast/ Cast insitu concrete class 20, including moulds and formwork and reinforced with 10mm steel bars; LM 20 300 x 100 mm Thick coping: splay cut and twice throated; bedded in cement/ sand (1:3) mortar. To Planters and Kitchen LM 20 Vard dwarf wall. Implement and salve inforced with planter is and Kitchen LM 20 Vard dwarf wall. Implement and salve inforced with planter is and Kitchen LM 20		WALLING				
B including cement and sand (1:4) mortar: B 200 mm Wide. Precast/ Cast insitu concrete class 20, including moulds and formwork and reinforced with 10mm steel bars: C 300 x 100 mm Thick coping: splay cut and twice throated: bedded in cement/ sand (1:3) mortar. To Planters and Kitchen Yard dwarf wall. LM Vard dwarf wall. LM TotAL TotAL		approved quarry, machine cut on both sides, built to courses in cement/ sand (1:3) mortar; complete with fair raking cutting to top of wall and labour and materials in eaves filling; including reinforcing with 20 gauge galvanised mild steel butterfly tie hoop iron at every alternate course for walling less than 200mm thick; as described in:- 200mm Thick walling. Externally. Hessian based bituminous felt 3 ply membrane damp proof	SM	27		
C 300 × 100 mm Thick coping: splay cut and twice throated; bedded in cement/ sand (1:3) mortar. To Planters and Kitchen Yard dwarf wall.		including cement and sand (1:4) mortar:-				
C 300 x 100 mm Thick coping: splay cut and twice throated; bedded in cement/ sand (1:3) mortar. To Planters and Kitchen Yard dwarf wall. ToTAL	В	200 mm Wide.	LM	20		
	с	formwork and reinforced with 10mm steel bars: 300 x 100 mm Thick coping: splay cut and twice throated; bedded in cement/ sand (1:3) mortar. To Planters and Kitchen	LM	20		
		TOTAL				
CARRIED TO SUMMARY OF SECTION NO. 5						

ITEM		UNIT	QTY	RATE	KSHS. CTS.
	SECTION NO. 5				
	<u>WASTE CUBICLE</u>				
	ELEMENT NO. 4				
	ROOFING & RAINWATER DISPOSAL				
	(ALL PROVISIONAL)				
	Roof Covering				
А	IT5 26 gauge prepainted galvanized corrugated iron sheets with overall width of 1,020mm, effective cover width of 910mm and end laps of 250mm (all measured net): fixed to mild steel zed- purlins (m.s.) with and including nails or 8mm dia. corroshield self-tapping screws; with rubber washers and capping; complete with raking cutting as necessary; all fixed in accordance with manufacturer's printed instructions.	SM	56		
В	Ridge /hip cover accessory in IT5 profile 26 gauge; fixed in accordance with manufacturer's printed instructions.	LM	7		
	Roof Structure				
	All steel work shall be primed with two coats zinc chromate				
	primer before fixing and touched up with one coat after fixing.				
	Prices shall include cost of steel members, assembling, fixing in				
	position and of all associated gusset plates, cleats, caps, splice plates, brackets, stiffeners and any other sundries; weight of the				
	sundries is aggregated with the weight of the member to which				
	they are attached; All to be in accordance to the Project				
	Manager's details and approval				
	The following in Grade 43A structural steel, hoisted and fixed				
	approximately 4,000mm high, including truss to beam/ column				
	connection:				
	Independent members				
С	76.1mm Dia. x 3.25mm thick CHS upper chord, curved to profile	KG	67		
	(m.s).	KG	07		
D	Ditto, to lower chord.	KG	67		
E	48.3mm Dia. x 2.9mm thick CHS infils, curved to profile.	KG	48		
F	50 x 50 x 4mm Thick angle line bracing.	KG	60		
G	152.4 x 50.8 x 22 x 2mm Thick Z - purlins fixed to rafters with				
	and including purlin cleats at 1,300mm c/c, with and including	KG	241		
	all fixing labours and accessories.				
н	M16 antisug rods.	KG	30		
	CARRIED TO COLLECTION				

ITEM		UNIT	QTY	RATE	KSHS. CTS.
A	<u>Painting</u> Prepare and apply 3 coats of gloss oil paint to metal, 300 - 400mm (max.) girth.	LM	129		
	Rainwater Goods				
	14 Gauge galvanised mild steel primed and prepainted (m.s) gutters, pipes and fittings 250 x 300mm High purpose made box gutters, with and including colas lining, jointed with mastic and bolts and fixed to fascia boards (m.s) with and including approved brackets at 900mm centres, laid to falls to fulbora outlets (m.s).	LM	7		
с	Extra over for closed ends.	NO	2		
D	Extra over for 75mm fulbora outlets.	NO	2		
E	75mm Dia. Pressed steel rainwater down pipe jointed with hemp gasket and cold caulking compound fixed to columns with approved holderbats.	LM	6		
F	Extra over for swanneck.	NO	2		
G	Extra over for shoe.	NO	2		
н	Prepare and apply 3 coats gloss oil paint as "Crown Paint" or other equal approved equivalent to metal surfaces in approved colour to: Metal surfaces, generally.	SM	5		
	CARRIED TO COLLECTION				
	COLLECTION				
	Brought forward from Bill 2/S5/6				
	Brought down from above				
	TOTAL				
	ROOFING & RAINWATER DISPOSAL				
	CARRIED TO SUMMARY OF SECTION NO. 5				
		I			

		UNIT	QTY	RATE	KSHS. CTS.
	SECTION NO. 5				
	WASTE CUBICLE				
	<u>ELEMENT NO. 5</u>				
	DOORS				
	Mild Steel Doors				
	Purpose-made mild steel grille gate; comprising 50 x 50 x 2mm mild steel door frames, 40 x 25 x 2mm RHS forming the frames of the opening leaf and 25mm dia. vertical internal members welded at 100mm centres and including 300mm wide x 2mm thick M.S sheet fixed centrally to receive locks; all neatly cut, bent and welded to pattern; with one coat grey oxide primer and fixing to and making good masonry/ concrete surfaces; to Project Manager's detail				
	Door overall size 2,500 x 2,100 mm high; to Project Manager's detail.	NO	1		
В	<u>In mild steel</u> 50 x 50 x 2mm RHS frame bedded in masonry/ concrete surfaces.	LM	5		
	Three coats first quality gloss oil paint to Crown Paints or equal and approved:-				
С	To doors; both sides measured flat.	SM	6		
D	Ditto, 100 - 200mm girth.	LM	5		
	Supply and fix: 'UNION' or other equal approved ironmongery: matching screws: locks to include a set of 3 keys: available from their authorised local dealers; to Project Manager's approval; welded to frame. 100mm Soldered MS washered hinges.	PRS	3.0		
F	MS barrel bolt slide lock with padlock clasp.	NO	1		
	Heavy duty pull handles.	NO	2		
	TOTAL				
	DOORS				
	CARRIED TO SUMMARY OF SECTION NO. 5				

ITEM		UNIT	QTY	RATE	KSHS. CTS.
	SECTION NO. 5				
	WASTE CUBICLE				
	ELEMENT NO. 6				
	FINISHES				
	Floor Finishes				
А	Screed: cement and sand (1:4) on concrete: Power float finished 50mm Thick screed with approved integral dust proofing and concrete hardener additives; laid on concrete surface bed a.b.d to falls and cross falls; power floated finish, with and including	SM	45		
	all labours of floating and finishing.				
	Wall Finishes				
	Internal wall finishes				
	Plaster; 9mm first coat of cement, lime putty and sand (1:2:9); 4mm second coat of cement lime putty and sand (1:1:6); wood floated				
В	13mm Thick to concrete/ masonry surfaces.	SM	27		
	Prepare surfaces and apply three coats silk vinyl emulsion paint of approved colour as 'Crown Paints' or similar approved equivalent to:				
	Plastered surfaces.	SM	27		
	<u>External wall finishes</u>				
	Cement and sand(1:3) render:	614			
D	To concrete/ masonry surfaces.	SM	9		
	Painting and decoration Prepare and apply three coats of exterior quality emulsion				
	permacote paint with Teflon as "Crown Paints" or equal and approved equivalent; to rendered surfaces.	SM	9		
F	Key pointing Extra over walling for key pointing with neat half round recessed horizontal and flush vertical joints in cement and sand (1:4)	SM	27		
	mortar.	0			
	TOTAL				
	FINISHES				
	CARRIED TO SUMMARY OF SECTION NO. 5				

ITEM		UNIT QTY	RATE	KSHS.	CTS.
	SECTION NO. 5				
	WASTE CUBICLE				
	SECTION SUMMARY				
	ELEMENT				
1	SUBSTRUCTURES	:			
2	SUPERSTRUCTURES	:			
3	WALLING	:			
4	ROOFING & RAINWATER DISPOSAL	:			
5	DOORS	:			
6	FINISHES	:			
	TOTAL				
	WASTE CUBICLE				
	CARRIED TO SUMMARY OF BILL 2				

BILL 2; SECTION NO. 6:

EXTERNAL WORKS

SECTION NO. 5 SCETERNAL WORKS ELEMENT NO. 1 FINCING ALL PROVISIONAL) FINCING CALL PROVISIONAL) FINCING CALL PROVISIONAL) FINCING Discovered pits for fencing post bases; depth not exceeding 1,500 mm deeping free from water, mud and fallen materials. CM 16 B Discovered free from water, mud and fallen materials. CM 16 C Reinforced concrete class 20/20 aggregate as described in:- end including structs straining posts every and a 30mm mortised and dats into mass concrete class 20/20 aggregate as described in:- end including structs straining posts every all height 2.400mm hight 2.100m high above the ground and 30mm mortised and dats into mass concrete class 20/20 bases (m.s.), fixed a 3.0m centeres and including structs straining posts every all height 2.400mm hight 2.100m high above the ground and 30mm mortised and dats into mass concrete class 20/20 bases (m.s.), fixed a 3.0m centeres and including structs straining posts every all height 2.400mm hight 2.100m high above the ground and 30mm mortised and dats into mass concrete class 20 bases (m.s.), fixed a 3.0m centeres and including structs straining posts every all height 2.400mm hight 2.100m high above the ground and 30mm mortised and dats into mass concrete class 20 bases (m.s.), fixed a 3.0m centeres and including structs straining posts every all height 2.400mm hight 2.100m high above the ground and stella s. Wire Products' or other etable and approved equivalent: training posts with and including all fixing labours and accessionies. NO 2.75 F Fencee	ITEM		UNIT	QTY	RATE	KSHS. CTS.
FLEMENT NO.1 FERCING ALL PROVISIONAL) Eachworks Eachworks CM Backwate pits for frencing post bases; depth not exceeding 1,500 miceeping free from water, mud and fallen materials. CM CM Disposal B Concrete Works Concrete Works CM Fencing Posts CM Into Join Disposition of a second and a 300mm mortised and cast including and supporting sides and including and supporting sides and the prevalue of the second and cast including and support bases. CM C Reinforced concrete: CM 14 In precast Concrete: NO 275 Into NOMM High cranked posts. overall height 2.400mm hight 1.10 might about to straining posts were 18.0m c/c, with and including all bours of cutting and 300mm mortised and cast including all bours of cutting and jointing, and all necessary including and sporeed equivalent: NO 275 E Ence SM 1.470 1.470 It is a Amm (S0 x S0mm) x GH High chain-link frencing, fixed to start spile through and including all fixing labours and accessories. SM 1.470 F 1.52 G x 3 No. tension wire strands pulled through and including all fixing labours a		SECTION NO. 6				
ELEMENT NO.1 ENCING ALL PROVISIONALJ Earthworks Earthworks CM Earthworks CM B Disposal CA Encode concrete class 20/20 aggregate as described in:- fercing post bases. CM CA Encing Posts In precase Concrete: CM 10 10 process CC Reinforced concrete: 11 Fencing Posts 12 100 migh above the ground and 300mm mortised and cast into migh above the ground and 300mm mortised and cast including attrust to straining posts every 18.0m c/c; with and including attrust to straining posts every 18.0m c/c; with and including attrust to straining posts every 18.0m c/c; with and including attrust to straining posts were y 18.0m c/c; with and including attrust to straining posts were y 18.0m c/c; with and including attrust to straining posts were y 18.0m c/c; with and including attrust to straining posts were y 18.0m c/c; with and including attrust to straining posts were y 18.0m c/c; with and including attrust to straining posts were shared police (m.s). NO 2.75 F 12.5 G x 3 No. tension wire strands pulled through and including steel hook stirrups fixed to timber poles (m.s). LM 2.100 F 12.5 G x 3 No. tension wire strands pulled through and including steel hook stirrups fixed to timber poles (m.s). LM 2.100		EXTERNAL WORKS				
FENCING (ALL PROVISIONAL) Earthworks						
(ALL PROVISIONAL) Earthworks Excavations Excavations A Excavate pits for fencing post bases; depth not exceeding 1,500 mm deep including maintaining and supporting sides and keeping free from water, mud and fallen materials. CM 16 Disposal C.M 16 B Load and cart away surplus excavated materials and dispose where directed. CM 16 Concrete Works CM 16 E Reinforced concrete class 20/20 aggregate as described in:: CM 14 E In precast concreter. CM 14 D 100 × 100mm High cranked posts, overall height 2.400mm high; 2.100m high above the ground and 300mm mortised and cast into mass concrete class 20 bases (m.s.): fixed at 3.0m centres and including stuts to straining posts event 31.0m c/c, with and including stuts to straining posts event 31.0m c/c, with and including all labours of cutting and jointing, and all necessary reinforcement. NO 275 F 11 G x 4mm (50 × 50mm) & 6ft High chain-link fencing, fixed to straining posts event and including all fixing labours and accessories. SM 1.470 F 12.5 G x 3 No. tension wire strands pulled through and including all fixing labours and accessories. SM 1.470 F 12.5 G x 3 No. tension wire strands pulled through and including all fixing labours for this straines fixed to timb		ELEMENT NO. 1				
A Excavations A Excavations B Excavations pois for forcing post bases; depth not exceeding 1,500 mm deep including maintaining and supporting sides and keeping free from water, mud and fallen materials. CM 16 B Disposal CM 16 Concrete Works CM 16 C Fencing Posts CM 14 Fencing Posts CM 14 D 100x 100mm High cranked posts, overall height 2,400mm high; 2,100mm High cranked post as every 180m c/c, with and including at labours of cutting and jointing, and all necessary reinforcement. No 275 F 11 G x 4mm (50 x 50mm) x 6ft High chain-link fencing, fixed to 3M SM 1,470 accessories. F 12 S G x 3 No. tension wire strands pulled through and including LM LM 2,100 F 12 S G x 3 No. tension wire strands pulled through and including LM LM 2,100 F 12 S G x		FENCING				
A Excavations Lexavate pits for fencing post bases; depth not exceeding 1,500 mm deep including maintaining and supporting sides and keeping free from water, mud and fallen materials. CM 16 B Load and cart away surplus excavated materials and dispose where directed. CM 16 C Reinforced concrete class 20/20 aggregate as described in:: CM 14 Fencing Posts CM 14 D 100x 100mm High cranked posts, overall height 2,400mm high; 2,100m high bacve the ground and 300mm mortised and cast into mass concrete class 20 bases (m.s.); fived at 3.0m centers and including struts to staining posts tevery 180m c/c; with and including all labours of cutting and jointing, and all necessary reinforcement. No 275 Fence The following in galvanised steel as "Wire Products" or other. equal and approved equivalent: SM 1,470 E 11 G x 4mm (50 x 50mm) x 6ft High chain-link fencing, fixed to straining posts with and including all fixing labours and accessories. SM 1,470 F 12.5 G x 3 No: tension wire strands pulled through and including strut to timber poles (m.s). LM 2,100		(ALL PROVISIONAL)				
A Excavate pits for fencing post bases; depth not exceeding 1,500 mm deep including maintaining and supporting sides and keeping free from water, mud and fallen materials. CM 16 B Load and cart away surplus excavated materials and dispose where directed. CM 16 C Reinforced concrete class 20/20 aggregate as described in:- Fencing Posts CM 14 D In precast concrete: 100 x 100m High cranked posts, overall height 2,400mm high; 2,100m high above the ground and 300mm motised and cast into mass concrete class 20 bases (m.s.), fixed at 3.0m centres and including structs to straining posts every 18.0m c/c with and including all labours of cutting and jointing, and all necessary reinforcement. NO 275 E The following in galvanised steel as "Wire Products" or other: equal and approved equivalent: 11 G x 4mm (50 x 50mm) x 6ft High chain-link fencing, fixed to straining posts with and including all fixing labours and accessories. SM 1.470 F 12.5 G x 3 No. tension wire strands pulled through and including steel hook stirrups fixed to timber poles (m.s). LM 2,100		<u>Earthworks</u>				
Execute pincluding maintaining and supporting sides and keeping free from water, mud and fallen materials. CM 16 B Disposal CM 16 Concrete Works CM 16 Concrete Works CM 16 C Fencing Posts CM 14 D In precast concrete: CM 14 D 100 x 100mm High crower and posts, overall height 2,400mm high, 2,100m high above the ground and 300mm mortised and cast into mass concrete class 20 bases (m.s.); fixed at 3.0m centres and including atrust to straining posts servery 18.0m c/c, with and including atrust to straining posts every 18.0m c/c, with and including all labours of cutting and jointing, and all necessary reinforcement. NO 275 E The following in galvanised steel as "Wire Products" or other. equal and approved equivalent: SM 1,470 E The following in galvanised steel as "Wire Products" or other. equal and approved equivalent: SM 1,470 F 12.5 G x 3 No. tension wire strands pulled through and including steel hook stirrups fixed to timber poles (m.s). SM 1,470 F 12.5 G x 3 No. tension wire strands pulled through and including steel hook stirrups fixed to timber poles (m.s). LM 2,100		Excavations				
B Load and cart away surplus excavated materials and dispose where directed. CM 16 Concrete Works Reinforced concrete class 20/20 aggregate as described in:-Fencing post bases. CM 14 C Fencing Posts CM 14 D 100 x100mn High cranked posts, overall height 2,400mn high; 2,100m high boxe the ground and 300mm mortised and cast into mass concrete class 20 bases (m.s.); fixed at 3.0m centres and including strus to straining posts every 18.0m c/c; with and including all labours of cutting and jointing, and all necessary reinforcement. NO 275 Encce The following in galvanised steel as "Wire Products" or other equal and approved equivalent: SM 1,470 E 11 S x 4mm (50 x 50mm) x 6ft High chain-link fencing, fixed to straining posts with and including all fixing labours and accessories. SM 1,470 F 12.5 G x 3 No. tension wire strands pulled through and including steel hook stirrups fixed to timber poles (m.s). LM 2,100	A	mm deep including maintaining and supporting sides and	СМ	16		
C Reinforced concrete class 20/20 aggregate as described in:- Fencing post bases. CM 14 D In precast concrete:: 100 x 100mm High cranked posts, overall height 2,400mm high; 2,100m high above the ground and 300mm mortised and cast into mass concrete class 20 bases (m.s.); fixed at 3.0m centres and including stutis to straining posts every 18.0m /cr, with and including stutis to straining posts every 18.0m /cr, with and including stutis to straining and jointing, and all necessary reinforcement. NO 275 E 11 G x 4mm (50 x 50mm) x 6ft High chain-link fencing, fixed to straining posts with and including all fixing labours and accessories. SM 1,470 F 12.5 G x 3 No. tension wire strands pulled through and including steel hook stirrups fixed to timber poles (m.s). LM 2,100 TOTAL TOTAL TOTAL Interval Interval		Load and cart away surplus excavated materials and dispose	СМ	16		
C Fencing post bases. CM 14 Fencing Posts In precast concrete:- 100 × 100mm High cranked posts, overall height 2,400mm high; 2,100m High cranked posts, overall height 2,400mm high; NO 275 D 2,100m high above the ground and 300mm mortised and cast into mass concrete class 20 bases (m.s.); fixed at 3.0m centres and including struts to straining posts every 18.0m c/c; with and including all labours of cutting and jointing, and all necessary reinforcement. NO 275 Fence The following in galvanised steel as "Wire Products" or other. equal and approved equivalent: NI 1,470 E The following struth and including all fixing labours and accessories. SM 1,470 F 12.5 G x 3 No. tension wire strands pulled through and including steel hook stirrups fixed to timber poles (m.s). LM 2,100 TOTAL TOTAL Implementation of the structure fixed to timber poles (m.s). Implementation of the structure fixed to timber poles (m.s).		Concrete Works				
In precast concrete:- 100 × 100mm High cranked posts, overall height 2,400mm high; 2,100m high above the ground and 300mm mortised and cast into mass concrete class 20 bases (m.s.); fixed at 3.0m centres and including struts to straining posts every 18.0m c/c; with and including all labours of cutting and jointing, and all necessary reinforcement. NO 275 Fence The following in galvanised steel as "Wire Products" or other. equal and approved equivalent: E NI G x 50mm) x 6ft High chain-link fencing, fixed to straining posts with and including all fixing labours and accessories. SM 1,470 F 12.5 G x 3 No. tension wire strands pulled through and including steel hook stirrups fixed to timber poles (m.s). LM 2,100			СМ	14		
D 100 x 100mm High cranked posts, overall height 2,400mm high; 2,100m high above the ground and 300mm mortised and cast into mass concrete class 20 bases (m.s.); fixed at 3.0m centres and including strust to straining posts every 18.0m c/c; with and including all labours of cutting and jointing, and all necessary reinforcement. NO 275 Fence The following in galvanised steel as "Wire Products" or other. equal and approved equivalent: NO SM 1,470 E 11 G x 4mm (50 x 50mm) x 6ft High chain-link fencing, fixed to straining posts with and including all fixing labours and accessories. SM 1,470 F 12.5 G x 3 No. tension wire strands pulled through and including steel hook stirrups fixed to timber poles (m.s). LM 2,100		Fencing Posts				
The following in galvanised steel as "Wire Products" or other equal and approved equivalent: I1 G x 4mm (50 x 50mm) x 6ft High chain-link fencing, fixed to straining posts with and including all fixing labours and accessories. SM 1,470 F 12.5 G x 3 No. tension wire strands pulled through and including steel hook stirrups fixed to timber poles (m.s). LM 2,100	D	100 x 100mm High cranked posts, overall height 2,400mm high; 2,100m high above the ground and 300mm mortised and cast into mass concrete class 20 bases (m.s.); fixed at 3.0m centres and including struts to straining posts every 18.0m c/c; with and including all labours of cutting and jointing, and all necessary	NO	275		
E 11 G x 4mm (50 x 50mm) x 6ft High chain-link fencing, fixed to straining posts with and including all fixing labours and accessories. SM 1,470 F 12.5 G x 3 No. tension wire strands pulled through and including steel hook stirrups fixed to timber poles (m.s). LM 2,100 TOTAL TOTAL Image: constraint of the strand straint of the straint of th		Fence				
E 11 G x 4mm (50 x 50mm) x 6ft High chain-link fencing, fixed to straining posts with and including all fixing labours and accessories. SM 1,470 F 12.5 G x 3 No. tension wire strands pulled through and including steel hook stirrups fixed to timber poles (m.s). LM 2,100 TOTAL TOTAL Image: constraint of the strand straint of the straint of th		The following in galvanised steel as "Wire Products" or other				
steel hook stirrups fixed to timber poles (m.s).	Е	equal and approved equivalent: 11 G x 4mm (50 x 50mm) x 6ft High chain-link fencing, fixed to straining posts with and including all fixing labours and	SM	1,470		
	F		LM	2,100		
I FENCING						
		FENCING				
CARRIED TO SUMMARY OF SECTION NO. 6		CARRIED TO SUMMARY OF SECTION NO. 6				

ITEM		UNIT	QTY	RATE	KSHS. CTS.
	SECTION NO. 6				
	EXTERNAL WORKS				
	ELEMENT NO. 2				
	PARKING, PAVED SIDEWALK, LOADING ZONE				
	A. Site Clearance and Top soil Stripping				
А	Clear site including removal of trees, hedges, bushes and other vegetation and other deleterious materials, grub up roots and backfilling of holes left by removal of stumps and roots in accordance with the Specifications, as shown on the drawings and as instructed by Engineer.	SM	2,800		
	<u>B. Earthworks</u>				
	No separate payments shall be made for the overhaul of the material and the cost of such haulage shall be included in the rates and or prices.				
В	Excavation in soft material to formation level n.e 1.5m deep ,transport over any distance and stockpile for re-use or spoil andcompaction of the formation level to 95% modified AASHTO and to the approval of the Engineer.	СМ	2,240		
С	Ditto item 2 in Hard material	СМ	560		
	<u>C. Natural Material for Subgrade, Sub-base and Base</u>				
D	Provide, spread, water, process and compact 300 mm improved subgrade to 100% MDD (AASHTO T99) in two layers of 150 mm thickness.	СМ	840		
E	Provide, place, water and compact Natural Gravel Material to 95% MDD (AASHTO T180) of sub base quality for base for the walkways of thickness 100mm and on the carriageway and parking to a consolidated thickness of not more than 300mm as shown in the drawings and as instructed by the Engineer	СМ	840		
F	Prepare surface provide, place, handpack (200mm in One layer)and compact quarry chips (natural blue stone) to refusal densities on the carriageway and parking as directed by the Engineer.	СМ	560		
	CARRIED TO COLLECTION				

AProvide and fix on the carriageway and parking interlocking concrete parked unishaped blocks (monolithic single layer pre-ast concrete blocks) of any specified colouryize & shape, with uniformuly graded rice and cushioning properly compacted with a mechanical compactor to required level, grade and camber as instructed by fingineer. Rate to include bedding and and that to fill the joint, sites and edge restraintsSMZ,800BProvide, lay in place and joint 600x600x500m well compactor to required level, bedding self.SM.CConstrated with a mechanical compactor to required level, restration and and that to fill the joint, sites and edge restraintsSM.CConstrated with a mechanical compactor to required level, restration and a activity of the joint, fill the material and the cost subjectifications.SM.CConstrated with a mechanical compactor for the invert of the secaration and backfilling of the cost of such haulage of unsultable encounted material or removing the escavated material or removing the escavated material or removing the escavated material to spoilCM4DSoromin dameter (b) 450mm diameterCM61DSoromin dameter (b) 450mm diameterCM1100FProvide, Lay and onith Pipes with Concrete class 15/20 to Beds, sort material and ther Dialege StructuresCM1DSoromin diameter (b) 450mm diameterCM11DSoromin diameter (b) 450mm diameterCM11DSoromin diameter (c) 450mm diameterCM1100FProvide, and place	ITEM		UNIT	QTY	RATE	KSHS. CTS.
A Provide and fix on the carriageway and parking interlocking concrete paved unishaped blocks (monolithic single layer precast concrete blocks) of any specified colour/size & shape, with approved pattern of 60 mm thick having average crushing strength of 50 N/mm2 on average thickness of 50 mm complete with uniformly graded river sand cushioning properly compacted with a mechanical compact to required level, grade and camber as instructed by Engineer. Rate to include bedding sand and that to fill the joints, ties and edge restraints SM 2.800 B Provide, lay in place and joint 600x600x50m well cured paving slave on 50mm well coured paving slave on 50mm well cured paving hacks. Evolution in the lots is as sipulated in the special Specifications. SM - C Consequent the lots of the law layer of the surface of surplus, shall be made for the haulage of surplus, shall be made for the haulage of surplus, shall be made for the haulage of surplus, shall be made strained and the cost of such haulage, shall be made for the haulage of surplus, shall be made for the haulage of surplus, shall be made strained and the cost of such haulage. Surplus and low the sape of the second of the inter of the excavation and backfilling of the excavated material or removing the excavated material compact to the inter of the excavate of the made strain the specification and as directed by the Engineer List and excavate for the specification and as formed the specifications and in conformity with the Engineer's instructions. CM 4 P Provide and place concret class 20/20. Including reinforcement and structures instructions. CM 1 E Invert Block Drains CM 1		D. Concrete Works				
Provide and its on the Cartageway and parking interlocking Provide and its on the Cartageway and parking interlocking end construction precast concrete blocks) of any specified colour/size & shape, with uniformly graded river sand cubinoning properly SM 2.800 compacted suft on the Cartageway and parking interlocking SM 2.800 grade and camber as instructed by Engineer. Rate to include bedding sand and that to fill the joints, ties and edge restraints SM - 8 Provide, lay in place and joint 600x600x50mm well cured paving slabs on 50mm vell compacted sand/quanty dust bed to footpaths/islands and around the blocks as stipulated in the special Specifications. SM - C Clear site and exavate for minor drainage structures including access Culvers in soft material and the cost of such haulage the excavated material compaction of the invert of the excavated material to spoil CM 4 D Provide, Lay and Joint Pipes with Concret class 15/20 to Beds, Surrounds and Hautches as per the specification and as directed by the Engineer LM 6 (b) 600mm diameter LM 6 . . . (c) 000mm diameter LM 6 . . . (b) 450mm diameter LM 6 (c) 000mm diameter LM 0 <td></td> <td>D. CONCIENCE WORKS</td> <td></td> <td></td> <td></td> <td></td>		D. CONCIENCE WORKS				
B Provide, lay in place and joint 600x600x50mm well cured paving slabs on 50mm well compacted sand/quary dust bed to footpaths/islands and around the blocks as stipulated in the special Specifications. SM - E Drainage works SM - No separate payment shall be made for the haulage of surplus or unsuitable excavated material and the cost of such haulage. Shall be included in the rates and/or prices CM 4 C Clear site and excavate for minor drainage structures including access Culverts in soft material to spoil CM 4 D Provide, Lay and Joint Pipes with Concrete class 15/20 to Beds, Softmed and partices as per the specification and as directed by the Engineer CM 6 (b) 900mm diameter LM 6 CM 1 Concrete class 25/20 to Headwalls. Wingwalls. Aprons. Toe Beams and other Drainage Structures CM 1 E Provide and place concrete class 20/20, including reinforcement and shuttering all in accordance with the specifications and in conformity with the Engineer's instructions. CM 1 F Provide and place tivert block drains with two course side slabs including beding and backfilling with selected material all in accordance with the specifications and in conformity with the Engineer's instructions. LM 100 F Provide and place invert block drains with two course side slabs including beding and backfilling with se	A	concrete paved unishaped blocks (monolithic single layer precast concrete blocks) of any specified colour/size & shape, with approved pattern of 60 mm thick having average crushing strength of 50 N/mm2 on average thickness of 50 mm complete with uniformly graded river sand cushioning properly compacted with a mechanical compactor to required level, grade and camber as instructed by Engineer. Rate to include	SM	2,800		
Footpaths/islands and around the blocks as stipulated in the special Specifications. SM - E. Drainage works Image: Specifications. Image: Specifications. C E. Drainage works Image: Specifications. C Clear site and excavated material and the cost of such haulage. shall be included in the rates and/or prices Clear site and excavate for minor drainage structures including access Culvers in soft material, compaction of the invert of the excavation and backfilling of the excavated material or removing the excavated material to spoil CM 4 D Provide, Lay and Joint Pipes with Concrete class 15/20 to Beds, Sororounds and Haunches as per the specification and as directed by the Engineer (b) 900mm diameter LM 6 (b) 450mm diameter LM 6 LM - E Provide and place concrete class 20/20, including reinforcement and shuttering: all in accordance with the specifications and in conformity with the Engineer's instructions. CM 1 F Provide and place invert block drains with two course side slabs including bedding and backfilling with selected material; all in accordance with the specifications and in conformity with the Engineer's instructions. LM 100 F Provide and place invert block drains with two course side slabs including bedding and backfilling with selected material; all in accordance with the specifications and in conformity with the Engineer's instructions. LM<		Provide, lay in place and joint 600x600x50mm well cured paving				
No separate payment shall be made for the haulage of surplus. or unsuitable excavated material and the cost of such haulage shall be included in the rates and/or prices Clear site and excavate for minor drainage structures including access Culvers in soft material, compaction of the invert of the excavation and backfilling of the excavated material or provide, Lay and Joint Pipes with Concrete class 15/20 to Beds, Sorrounds and Haunches as per the specification and as directed by the Engineer (a) 900mm diameter (b) 600mm diameter (b) 450mm diameter (c) 450mm diameter (b) 450mm diameter (c) 450mm diameter (c) 450mm diameter (c) 500mm diameter (c) 600mm diameter (d) 7 F Provide and place concrete class 20/20, including reinforcement and shuttering; all in accordance with the specifications and in conformity with the Engineer's instructions. IM 100 G Provide and place invert block drains with two course side		footpaths/islands and around the blocks as stipulated in the	SM	-		
cr unsuitable excavated material and the cost of such haulage shall be included in the rates and/or prices Clear site and excavate for minor drainage structures including access Culvers in soft material, compaction of the invert of the excavation and backfilling of the excavated material or removing the excavated material to spoil CM 4 D Provide, Lay and Joint Pipes with Concrete class 15/20 to Beds, Sorrounds and Haunches as per the specification and as directed by the Engineer LM 6 (b) 600mm diameter LM 6 (b) 450mm diameter LM - (b) 450mm diameter LM - (c) 450mm diameter LM - (c) 450mm diameter LM - (b) 450mm diameter LM - (c) 70mide and place concrete class 20/20, including reinforcement and shuttering; all in accordance with the specifications and in conformity with the Engineer's instructions. CM 1 F Provide and place invert block drains with two course side slabs including bedding and backfilling with selected material; all in accordance with the specifications and in conformity with the Engineer's instructions. LM 100		E. Drainage works				
Sorrounds and Haunches as per the specification and as Image: Sorrounds and Haunches as per the specification and as directed by the Engineer Image: Sorrounds and Haunches as per the specification and as Image: Sorrounds and Haunches as per the specification and as (a) 900mm diameter Image:	с	or unsuitable excavated material and the cost of such haulage shall be included in the rates and/or prices Clear site and excavate for minor drainage structures including access Culverts in soft material, compaction of the invert of the excavation and backfilling of the excavated material or	СМ	4		
(b) 600mm diameterLM-(b) 450mm diameterLM-(b) 450mm diameterLM-Concrete class 25/20 to Headwalls, Wingwalls, Aprons, Toe Beams and other Drainage Structures-EProvide and place concrete class 20/20, including reinforcement and shuttering; all in accordance with the specifications and in conformity with the Engineer's instructions.CMFInvert Block Drains Provide and place invert block drains with two course side slabs including bedding and backfilling with selected material; all in accordance with the specifications and in conformity with the Engineer's instructions.LMGShallow IBD Provide all materials lay and joint shallow IBD as directed by the Engineer to form mitre drains. Rate to include provision ofLM100	D	Sorrounds and Haunches as per the specification and as directed by the Engineer	IM	6		
Beams and other Drainage StructuresEProvide and place concrete class 20/20, including reinforcement and shuttering; all in accordance with the specifications and in conformity with the Engineer's instructions.CM1FInvert Block Drains Provide and place invert block drains with two course side slabs including bedding and backfilling with selected material; all in accordance with the specifications and in conformity with the Engineer's instructions.LM100GShallow IBD Provide all materials lay and joint shallow IBD as directed by the Engineer to form mitre drains. Rate to include provision ofLM100		(b) 600mm diameter	LM	-		
Provide and place concrete class 20/20, including reinforcement 1 and shuttering; all in accordance with the specifications and in CM 1 conformity with the Engineer's instructions. 1 F Invert Block Drains LM 100 F Provide and place invert block drains with two course side slabs including bedding and backfilling with selected material; all in accordance with the specifications and in conformity with the Engineer's instructions. LM 100 G Shallow IBD Provide all materials lay and joint shallow IBD as directed by the Engineer to form mitre drains. Rate to include provision of LM 100						
F Provide and place invert block drains with two course side slabs including bedding and backfilling with selected material; all in accordance with the specifications and in conformity with the Engineer's instructions. LM 100 G Shallow IBD Provide all materials lay and joint shallow IBD as directed by the Engineer to form mitre drains. Rate to include provision of LM 100	E	and shuttering; all in accordance with the specifications and in	СМ	1		
G Provide all materials lay and joint shallow IBD as directed by the Engineer to form mitre drains. Rate to include provision of LM 100	F	Provide and place invert block drains with two course side slabs including bedding and backfilling with selected material; all in accordance with the specifications and in conformity with the	LM	100		
Provide all materials lay and joint shallow IBD as directed by the Engineer to form mitre drains. Rate to include provision of LM 100		Shallow IBD				
	G	Engineer to form mitre drains. Rate to include provision of	LM	100		
CARRIED TO COLLECTION		CARRIED TO COLLECTION				

ITEM		UNIT	QTY	RATE	KSHS. CTS.
A	Untrapped gully pot and polyresin frames Provide all materials and construct standard untrapped gully pot in concrete class 20/20 reinforced with BRC A142 and with 350x500mm polyresin frames and covers conforming with standard specifications	NO	5		
	F. Road Furniture				
	Concrete road Kerbs				
В	Provide material, transport, handle, mix and place (a) Raised straight precast kerbs 130mmx220mm	LM	237		
	Channel blocks				
С	Provide, lay and joint 125 x 100mm channel blocks to roads, footpaths and shoulders.	LM	237		
	Quadrants				
D	Provide and lay quadrants of radius less than 1.0m	LM	60		
E	<u>PCC bollards - Provisional</u> Provide and erect PCC bollards in class 20/20 concrete of size 1.2 x 2 x 0.2mm, embeded to a depth of 0.3m at place and as directed by Engineer.	NO	8		
F	Road marking in thermoplastic paint Prepare road and parking area surface, supply approved tack coat and road thermoplastic paint, spray approved tack coat, mark out and paint as instructed by the Engineer: (a) White paint (b) Yellow paint	SM SM	25 25		
	Road signs				
G	Provide, excavate for and erect road signs, including backfill as instructed by the Engineer.	NO	2		
	CARRIED TO COLLECTION				
	COLLECTION				
	Brought forward from Bill 2/S6/2				
	Brought forward from Bill 2/S6/3				
	Brought down from above				
ļ	PARKING, PAVED SIDEWALK, LOADING ZONE				
	CARRIED TO SUMMARY OF SECTION NO. 6				

ITEM		UNIT	QTY	RATE	KSHS.	CTS.
	<u>SECTION NO. 6</u>	ıI				
	EXTERNAL WORKS					
	SECTION SUMMARY					
	ELEMENT					
1	FENCING		:			
2	PARKING, PAVED SIDEWALK, LOADING ZONE		:			
	TOTAL					
	EXTERNAL WORKS					
	CARRIED TO SUMMARY OF BILL 2					

SERVICES INSTALLATIONS

BILL 2; SECTION NO. 7:

cabling installations to be expended as directed by the Project Manager, Generally. B Plumbing & Drainage Installations B Provide a Provisional Sum of Kenya Shillings Five Hundred Thousand only (Kshs. 500,000/-) for plumbing and drainage ITEM Borehole Drilling ITEM C Provide a Provisional Sum of Kenya Shillings Four Million only (Kshs. 4,000,000/-) for borehole drilling and equipping, ITEM Including undertaking a hydror-geological survey on the ITEM Provide a Provisional Sum of Kenya Shillings Two Million only ITEM Vater Storage Tanks ITEM D Provide a Provisional Sum of Kenya Shillings Two Million only (Kshs. 2000,000/-) for high level water tank in galenaised iron, ITEM Vater Storage Tanks ITEM D Provide a Provisional Sum of Kenya Shillings Two Million only (Kshs. 2000,000/-) for high level water tank in galenaised iron, ITEM Z,000,000 Item Hundred Thousand only ((Kshs. 3,300,000/-) for erection of a 3D- ITEM High Mast Provide a Provisional Sum of Kenya Shillings Three Million Tive ITEM F Provide a Provisional Sum of Kenya Shillings One Million only ITEM Septic Tank	ITEM		UNIT	QTY	RATE	KSHS. CTS.
A Floctical Installations: A Provide a Provisional Sum of Kenya Shillings Six Hundred Thousand oniy (Kst. 600,000/-) for electrical and structured cabling installations to be expended as directed by the Project Manager; Generally. ITEM 600,00 B Provide a Provisional Sum of Kenya Shillings Five Hundred Thousand only (Kst. 500,000/-) for plumbing and dinange installation work to be expended as directed by the Project Manager; Generally. ITEM 500,00 C Provide a Provisional Sum of Kenya Shillings Four Million only (Ksths 4,000,000/-) for borehole drilling and equipping, including undertaking a hydro-geological survey on the proposed drill site and preparing a report. ITEM 4,000,00 D Provide a Provisional Sum of Kenya Shillings Two Million only (Ksths 2,000,000/-) for high level water tank in galaxiated iron, complete with Tam ingh No platform and plumbing accessories to be expended as directed by the Project Manager. ITEM 2,000,00 E Provide a Provisional Sum of Kenya Shillings Twree Million only (Ksths 2,000,000/-) for persection of a 20- metre high mast with all associated accessories to be expended as directed by the Project Manager. ITEM 3,500,00 F Provide a Provisional Sum of Kenya Shillings One Million only (Ksths 1,000,000/-) for construction of a septic tank and soak pit to be expended as directed by the Project Manager. ITEM 3,500,00 F Provide a Provisional Sum of Kenya Shillings One Million only (Ksths 1,000,000/-) for construction of a septic tank		SECTION NO. 7				
A Electrical Installations: A Provide a Provisional Sum of Kenya Shillings Six Hundred Thousand only (Ksh. 60,000/-) for electrical and structured cabling installations to be expended as directed by the Project Manager; Generally. TEM B Provide a Provisional Sum of Kenya Shillings Five Hundred Thousand only (Ksh. 50,000/-) for plumbing and dinange installation works to be expended as directed by the Project Manager; Generally. TTEM \$00,00 C Provide a Provisional Sum of Kenya Shillings Four Million only (Kshs. 4,000,000/-) for borehole drilling and equipping, including undertaking a hydro-geological survey on the proposed drill site and preparing a report. TTEM 4,000,00 D Provide a Provisional Sum of Kenya Shillings Two Million only (Kshs. 20,000,00/-) for high level water tank in galaxiased iron, complete with T6M high host platform and plumbing accessories to be expended as directed by the Project Manager. TTEM 2,000,00 E Provide a Provisional Sum of Kenya Shillings Two Million only (Kshs. 20,000,00/-) for iget Manager. TTEM 3,500,00 F Provide a Provisional Sum of Kenya Shillings Twree Million five Hundred Thousand only (Ksh. 33,0000/-) for erection of a 3D- metre high mast with all associated accessories to be expended as directed by the Project Manager. TTEM 3,500,00 F Provide a Provisional Sum of Kenya Shillings One Million only (Kshs. 1,000,000/-) for construction of a septic tank and soak pit to be expended as directed by the Project Manager. TTEM		SERVICES INSTALLATIONS				
A Provide a Provisional Sum of Kanya Shillings Six Hundred Thousand only (KSh. 600,000/=) for electrical and structured cabling installations to be expended as directed by the Project Manager; Generally. TEM 600,00 B Provide a Provisional Sum of Kenya Shillings Five Hundred Thousand only (KSh. 500,000/=) for plumbing and drainage installations works to be expended as directed by the Project Manager; Generally. TEM 500,00 C Provide a Provisional Sum of Kenya Shillings Four Million only (Ksh. 400,000/=) for boerhole drilling and equipping, including undertaking a hydro-geological survey on the proposed drill site and preparing a report. ITEM 4,000,000 D Provide a Provisional Sum of Kenya Shillings Two Million only (Ksh. 2,000,000/-) for high level water tank in galaxineid ron, complete with 16m high MS platform and plumbing accessories to be expended as directed by the Project Manager. ITEM 2,000,00 E Provide a Provisional Sum of Kenya Shillings Three Million Five Hundred Thousand only (Ksh. 3,000,00/-) for regit on of a 38- metre high mast with all ascideat accessories to be expended as directed by the Project Manager. ITEM 3,500,00 F Provide a Provisional Sum of Kenya Shillings One Million only (Ksh. 1,000,00/-) for construction of a septic tank and soak pit to be expended as directed by the Project Manager. ITEM 3,500,00 F Provide a Provisional Sum of Kenya Shillings One Million only (Ksh. 1,000,00/-) for construction of a septic tank and soak pit to be expended as directed by the Project Manager. <td></td> <td></td> <td></td> <td></td> <td></td> <td></td>						
Thousand only (Kishs: 600,000/-) for electrical and structured cabing installations to be expended as directed by the Project Marager: Generally. ITEM 600,00 B Provide a Provisional Sum of Kenya Shillings Five Hundred Thousand only (Kishs: 500,000/-) for plumbing and drainage installation works to be expended as directed by the Project Marager: Generally. ITEM 500,00 C Provide a Provisional Sum of Kenya Shillings Four Million only (Kishs: 4,000,000/-) for borehole drilling and equipping, including undertaking a hydro-geological survey on the proposed drill site and preparing a report. ITEM 4,000,00 D Provide a Provisional Sum of Kenya Shillings Two Million only (Kishs: 4,000,000/-) for high level water tank in galvanised iron, complete with 18m high MS platform and plumbing accessories to be expended as directed by the Project Manager. ITEM 2,000,00 E Provide a Provisional Sum of Kenya Shillings Two Million only (Kishs: 3,000,000/-) for resolution of a 3- metre high mast with all associated accessories to be expended as directed by the Project Manager. ITEM 3,500,00 F Provide a Provisional Sum of Kenya Shillings One Million only (Kishs: 1,000,000/-) for construction of a septic tank and soak pit to be expended as directed by the Project Manager. ITEM 3,500,00 F Provide a Provisional Sum of Kenya Shillings One Million only (Kishs: 1,000,000/-) for construction of a septic tank and soak pit to be expended as directed by the Project Manager. ITEM 1,000,00 F Provide a Provisional Sum of Kenya Shillings One Million only (Kishs: 1,000,000/-		Electrical Installations				
B Provide a Provisional Sum of Kenya Shillings Five Hundred Thousand only (Ksh. 500,000/-) for plumbing and drainage installation works to be expended as directed by the Project Manager, Generally. ITEM \$500,00 C Borehole Drilling ITEM 4,000,00 C Provide a Provisional Sum of Kenya Shillings Four Million only (Kshs. 4,000,000/-) for borehole drilling and equipping, including undertaking a hydro-geological survey on the proposed drill site and preparing a report. ITEM 4,000,00 D Provide a Provisional Sum of Kenya Shillings Two Million only (Kshs. 2,000,000/-) for high level water tank in galvanised iron, complete with 18m high MS platform and plumbing accessories to be expended as directed by the Project Manager. ITEM 2,000,00 E Provide a Provisional Sum of Kenya Shillings Three Million Five Hundred Thousand only (Kshs. 3,500,000/-) for rection of a 30- metre high mast with all associated accessories to be expended as directed by the Project Manager. ITEM 3,500,00 F Provide a Provisional Sum of Kenya Shillings One Million only (Kshs. 1,000,000/-) for construction of a septic tank and soak pit to be expended as directed by the Project Manager. ITEM 1,000,00 F Provide a Provisional Sum of Kenya Shillings One Million only (Kshs. 1,000,000/-) for construction of a septic tank and soak pit to be expended as directed by the Project Manager. ITEM 1,000,00 F Provide a Provisional Sum of Kenya Shillings One Million only (Kshs. 1,000,0	A	Thousand only (Kshs. 600,000/=) for electrical and structured cabling installations to be expended as directed by the Project	ITEM			600,000
Thousand only (Kshs. 500,000/=) for plumbing and drainage installation works to be expended as directed by the Project. ITEM \$60,00 Borehole Drilling Forvide a Provisional Sum of Kenya Shillings Four Million only (Kshs. 4,000,000/=) for borehole drilling and equipping, including undertaking a hydro-geological survey on the proposed drill site and preparing a report. ITEM 4,000,00 D Provide a Provisional Sum of Kenya Shillings Two Million only (Kshs. 2,000,000/=) for high level water tank in galvanised inon, complete with 18m high MS platform and plumbing accessories to be expended as directed by the Project Manager. ITEM 2,000,00 E Provide a Provisional Sum of Kenya Shillings Three Million Five Hundred Thousand only (Kshs. 3,000,00/=) for erection of a 30-metre high mast with all associated accessories to be expended as directed by the Project Manager. ITEM 3,500,00 F Provide a Provisional Sum of Kenya Shillings Three Million Five Hundred Thousand only (Kshs. 3,000,00/=) for erection of a 30-metre high mast with all associated accessories to be expended as directed by the Project Manager. ITEM 3,500,00 F Provide a Provisional Sum of Kenya Shillings One Million only (Kshs. 1,000,000/=) for construction of a septic tank and soak pit to be expended as directed by the Project Manager. ITEM 1,000,00 F Provide a Provisional Sum of Kenya Shillings One Million only (Kshs. 1,000,000/=) for construction of a septic tank and soak pit to be expended as directed by the Project Manager. ITEM 1,000,00		Plumbing & Drainage Installations				
C Provide a Provisional Sum of Kenya Shillings Four Million only (Kshs. 4,000,00/=) for borehole drilling and equipping, including undertaking a hydro-geological survey on the proposed drill site and preparing a report. ITEM ITEM 4,000,00 D Water Storage Tanks ITEM ITEM 2,000,00/=) Provide a Provisional Sum of Kenya Shillings Two Million only (Kshs. 2,000,00/=) for high level water tank in galvanised iron, complete with 18m high MS platform and plumbing accessories to be expended as directed by the Project Manager. ITEM 2,000,00 E Provide a Provisional Sum of Kenya Shillings Three Million Five Hundred Thousand only (Kshs. 3,500,000/=) for erection of a 30- metre high mast with all associated accessories to be expended as directed by the Project Manager. ITEM 3,500,00 F Provide a Provisional Sum of Kenya Shillings One Million only (Kshs. 1,000,000/=) for construction of a septic tank and soak pit to be expended as directed by the Project Manager. ITEM 1,000,00 F Provide a directed by the Project Manager. ITEM 1,000,00 Septic Tank F ITEM 1,000,00 F Provide as directed by the Project Manager. ITEM 1,000,00 F Septic Tank ITEM 1,000,00 F Septic Tank ITEM 1,000,00 F Septic SinstalLl	В	Thousand only (Kshs. 500,000/=) for plumbing and drainage installation works to be expended as directed by the Project	ITEM			500,000
(Kshs. 4,000,000/=) for borehole drilling and equipping, ITEM 4,000,00 including undertaking a hydro-geological survey on the proposed drill site and preparing a report. ITEM 4,000,00 D Water Storage Tanks ITEM ITEM 2,000,000/=) D Provide a Provisional Sum of Kenya Shillings Two Million only (Kshs. 2,000,000/=) for high level water tank in galvanised iron, complete with 18m high MS platform and plumbing accessories to be expended as directed by the Project Manager. ITEM 2,000,00 E Provide a Provisional Sum of Kenya Shillings Three Million Five Hundred Thousand only (Kshs. 3,500,000/=) for erection of a 30-metre high mast with all associated accessories to be expended as directed by the Project Manager. ITEM 3,500,00 F Provide a Provisional Sum of Kenya Shillings One Million only (Kshs. 1,000,000/=) for construction of a septic tank and soak pit to be expended as directed by the Project Manager. ITEM 1,000,00 F Provide a Provisional Sum of Kenya Shillings One Million only (Kshs. 1,000,000/=) for construction of a septic tank and soak pit to be expended as directed by the Project Manager. ITEM 1,000,000 F Provide a Grovisional Sum of Kenya Shillings One Million only (Kshs. 1,000,000/=) for construction of a septic tank and soak pit to be expended as directed by the Project Manager. ITEM 1,000,000 F Septic Tank ITEM ITEM <t< td=""><td></td><td>Borehole Drilling</td><td></td><td></td><td></td><td></td></t<>		Borehole Drilling				
D Provide a Provisional Sum of Kenya Shillings Two Million only (Kshs. 2,000,000/=) for high level water tank in galvanised iron, complete with 18m high MS platform and plumbing accessories to be expended as directed by the Project Manager. ITEM 2,000,00 E Provide a Provisional Sum of Kenya Shillings Three Million Five Hundred Thousand only (Kshs. 3,500,000/=) for erection of a 30- metre high mast with all associated accessories to be expended as directed by the Project Manager. ITEM 3,500,00 F Provide a Provisional Sum of Kenya Shillings One Million only (Kshs. 1,000,000/=) for construction of a septic tank and soak pit to be expended as directed by the Project Manager. ITEM 3,500,00 F Provide a Provisional Sum of Kenya Shillings One Million only (Kshs. 1,000,000/=) for construction of a septic tank and soak pit to be expended as directed by the Project Manager. ITEM 1,000,00 F Provide a Scienced by the Project Manager. ITEM 1,000,00 F Provide a Scienced by the Project Manager. ITEM 1,000,00 F Provide a Scienced by the Project Manager. ITEM 1,000,00 F Provide a Scienced by the Project Manager. ITEM 1,000,00 F Beytic Tank ITEM ITEM 1,000,00 F Provide a Scienced by the Project Manager. ITEM ITEM 1,000,00	С	(Kshs. 4,000,000/=) for borehole drilling and equipping, including undertaking a hydro-geological survey on the	ITEM			4,000,000
Provide a Provisional Sum of Kenya Shillings Two Million only (Kshs. 2,000,000/=) for high level water tank in galvanised iron, complete with 18m high MS platform and plumbing accessories to be expended as directed by the Project Manager. ITEM 2,000,00 E Provide a Provisional Sum of Kenya Shillings Three Million Five Hundred Thousand only (Kshs. 3,500,000/=) for erection of a 30- metre high mast with all associated accessories to be expended as directed by the Project Manager. ITEM 3,500,00 F Provide a Provisional Sum of Kenya Shillings One Million only (Kshs. 1,000,000/=) for construction of a septic tank and soak pit to be expended as directed by the Project Manager. ITEM 1,000,00 F Provide a Sirected by the Project Manager. ITEM 1,000,00 F Provide a Provisional Sum of Kenya Shillings One Million only (Kshs. 1,000,000/=) for construction of a septic tank and soak pit to be expended as directed by the Project Manager. ITEM 1,000,00 TOTAL SERVICES INSTALLATIONS KSHS. 11,600,00		Water Storage Tanks				
E Provide a Provisional Sum of Kenya Shillings Three Million Five Hundred Thousand only (Kshs. 3,500,000/=) for erection of a 30- metre high mast with all associated accessories to be expended as directed by the Project Manager. ITEM ITEM 3,500,00 F Provide a Provisional Sum of Kenya Shillings One Million only (Kshs. 1,000,000/=) for construction of a septic tank and soak pit to be expended as directed by the Project Manager. ITEM 1,000,00 F Provide a Provisional Sum of Kenya Shillings One Million only (Kshs. 1,000,000/=) for construction of a septic tank and soak pit to be expended as directed by the Project Manager. ITEM 1,000,00 TOTAL TOTAL KSH5. 11,600,00	D	(Kshs. 2,000,000/=) for high level water tank in galvanised iron, complete with 18m high MS platform and plumbing accessories	ITEM			2,000,000
Hundred Thousand only (Kshs. 3,500,000/=) for erection of a 30- metre high mast with all associated accessories to be expended as directed by the Project Manager. ITEM 3,500,00 F Provide a Provisional Sum of Kenya Shillings One Million only (Kshs. 1,000,000/=) for construction of a septic tank and soak pit to be expended as directed by the Project Manager. ITEM 1,000,00 TOTAL TOTAL KSHS. 11,600,00		High Mast				
F Provide a Provisional Sum of Kenya Shillings One Million only (Kshs. 1,000,000/=) for construction of a septic tank and soak pit to be expended as directed by the Project Manager. ITEM ITEM TOTAL TOTAL KSHS. 11,600,00	E	Hundred Thousand only (Kshs. 3,500,000/=) for erection of a 30- metre high mast with all associated accessories to be expended	ITEM			3,500,000
Information of Netrice of Hering of		<u>Septic Tank</u>				
SERVICES INSTALLATIONS KSHS. 11,600,00	F	(Kshs. 1,000,000/=) for construction of a septic tank and soak pit	ITEM			1,000,000
SERVICES INSTALLATIONS KSHS. 11,600,00						
SERVICES INSTALLATIONS KSHS. 11,600,00		τοται				
					КСНС	11 600 000
		CARRIED TO SUMMARY OF BILL 2				

		KSHS. CTS.
	BILL NO. 2	
	NORTH HORR ESP MARKET	
	BILL SUMMARY PAGE NO.	
1	REHABILITATION WORKS	
2		
2	ABLUTION BLOCK	
3	OFFICE BLOCK	
5		
4	WASTE COLLECTION CUBICLE	
5	EXTERNAL WORKS	
6	SERVICES INSTALLATIONS	
	NORTH HORR ESP MARKET CARRIED TO GRAND SUMMARY	

<u>BILL NO. 5:</u>

PRIME COST AND PROVISIONAL SUMS

ITEM		UNIT	QTY	RATE	AMOUNT
	BILL NO. 4				
	PRIME COST AND PROVISIONAL SUMS				
	ELEMENT NO. 1				
	PROJECT MANAGER'S PROVISIONS				
	Sums in this section shall be expended in whole or in part only upon the instruction/ direction of the Project Manager. The Contractor is advised to price for his preliminaries under the General and Particular Preliminaries bill in this tender document.				
A	<u>Project Manager's Supervision</u> Allow a Prime Cost Sum of Kenya Shillings Two Million, Five Hundred Thousand only (Kshs. 2,500,000) for supervision as follows: 3 No. Clerks of Works, 3 No. Work Inspectors, 1 No. Driver and 1 No. Surveyor for the duration of the Project.	ITEM			2,500,000.00
В	Allow a Prime Cost Sum of Kenya Shillings Two Million only (Kshs. 2,000,000) for the Employer's Head Office staff and other stakeholders supervision, travel and accommodation during the site visits, as and when it is necessary.	ITEM			2,000,000.00
с	Project Manager's Site Office, Furniture and Equipment Allow a Prime Cost Sum of Kenya Shillings Three Hundred Thousand only (Kshs. 300,000) for the Project Manager's miscellaneous account for the due performance of the Project Manager's office, to be reimbursed against receipts.	ITEM			300,000.00
D	Services for the Project Manager's Staff and Offices Allow a Prime Cost Sum of Kenya Shillings Two Hundred and Fifty Thousand only (Kshs. 250,000) for stationery, documentation and review of as-built drawings by the Project Manager.	ITEM			250,000.00
E	Allow a Prime Cost Sum of Kenya Shillings Two Hundred and Fifty Thousand only (Kshs. 250,000) for the Project Manager's site staff laptop; minimum requirements: latest Windows and Microsoft Office programmes installed, Core i7 11th Gen., 32GB RAM, 1TB SSD, with dedicated graphics card, all to the PM's approval.	ITEM			250,000.00
F	Allow a Prime Cost Sum of Kenya Shillings Two Hundred and Fifty Thousand only (Kshs. 250,000) for the Project Manager's site staff mobile phone and airtime/ data charges, all to the PM's approval.	ITEM			250,000.00
G	Allow a Prime Cost Sum of Kenya Shillings Five Hundred Thousand only (Kshs. 500,000) for material testing as directed by the Project Manager.	ITEM			500,000.00
н	Allow a Prime Cost Sum of Kenya Shillings One Hundred Thousand only (Kshs. 100,000) for HIV/AIDS awareness creation and sensitization during project implementation.	ITEM			100,000.00
J	<u>Profit and Overheads</u> Allow for Profit and overheads in relation to items A-H.	%			
	CARRIED TO COLLECTION				

ITEM		UNIT	QTY	RATE	AMOUNT
A	Services for the Project Manager's Staff and Offices [contd.] Allow a Prime Cost Sum of Kenya Shillings Three Hundred Thousand only (Kshs. 300,000) for carrying out an EIA and all other NEMA-mandated activities, including payment of NEMA licenses as instructed by the Project Manager.	ITEM			
	Project Manager's Vehicle Allow a Prime Cost Sum of Kenya Shillings Seven Million only (Kshs. 7,000,000) for the supply of 1 No. 10-seater (min.) van, engine capacity not exceeding 3000cc, with four-wheel drive capability, to be used at the discretion of the Project Manager; transfer ownership of the vehicle to the Employer after the completion of the project.	ІТЕМ			7,000,000.00
с	Profit and Overheads Allow for Profit and overheads in relation to items A-B.	%			
D	Maintain with competent drivers, provide for vehicle comprehensive insurance cover, vehicle operating and vehicle maintenance expenses, including fuelling vehicle service when such falls due for the project vehicle to be maintained for the duration of the Project, commissioning and handover upto the end of the defects liability period. Allow for 2000Km per vehicle month up to end of defects liability period.	VEHICLE MONTHS	12		
	CARRIED TO COLLECTION				
	COLLECTION				
	Brought forward from Bill 5/1				
	Brought down from above				
ļ	PRIME COST AND PROVISIONAL SUMS CARRIED TO GRAND SUMMARY				ļ

			KSHS.	CTS.
	PROPOSED CONSTRUCTION OF ESP MARKETS IN MARSA	ABIT COUNTY		
	GRAND SUMMARY	PAGE NO.		
1	GENERAL & PARTICULAR PRELIMINARIES	:		
2	NORTH HORR ESP MARKET	:		
3	BIASHARA STREET ESP MARKET	:		
4	LAISAMIS ESP MARKET	:		
		·		
F				
5	PRIME COST & PROVISIONAL SUMS	:		
		SUB-TOTAL 1		
C				
6	CONTINGENCIES	:		
7	DISCOUNT/ERROR	:		
	TOTAL CARRIED TO FORM OF TENDER	:		
	Amount in Words:			
	Tenderer's Official Stamp			
	Signed:			
	(Contractor)			
	Address:			
	Date:			
	Witness:			
	Signed:			
	Address:			
	Date:			

PART III - THE CONDITIONS OF CONTRACT AND CONTRACT

SECTION VIII - GENERAL CONDITIONS OF CONTRACT (GCC)

STATE DEPARTMENT FOR HOUSING AND URBAN DEVELOPMENT

PROPOSED DEVELOPMENT OF LAISAMIS, BIASHARA STREET AND NORTH HORR FRESH PRODUCE MARKETS (ESP)

General Conditions of Contract

1. GENERALPROVISIONS

1.1 Definitions

In this Contract, except where context otherwise requires, the following terms shall be interpreted as indicated below. Words indicating persons or parties include corporations and other legal entities, except where the context requires otherwise.

"Accepted Contract Amount" means the amount accepted in the Letter of Acceptance for the execution and completion of the Works and the remedying of any defects.

"Base Date" means a date 30 day prior to the submission of tenders.

"Bill of Quantities" means the priced and completed Bill of Quantities forming part of the tender.

"Completion Date" means the date of completion of the Works as certified by the Engineer.

"Contract Price" means the price defined in the contract and thereafter as adjusted in accordance with the provisions of the Contract.

"Contract" means the agreement entered into between the Procuring Entity and the Contractor as recorded in the Agreement Form and signed by the parties including all attachments and appendices thereto and all documents incorporated by reference therein to execute, complete, and maintain the Works.

"Contractor's Documents" means the calculations, computer programs and other software, progress reports, drawings, manuals, models and other documents of a technical nature (if any) supplied by the Contractor under the Contract.

"Contractor's Equipment" means all apparatus, machinery, vehicles and other things required for the execution and completion of the Works and the remedying of any defects. However, Contractor's Equipment excludes Temporary Works, Procuring Entity's Equipment (if any), Plant, Materials and any other things intended to form or forming part of the Permanent Works.

"Contractor's Personnel" means the Contractor's Representative and all personnel whom the Contractor utilizes on Site, who may include the staff, labor and other employees of the Contractor and of each Subcontractor; and any other personnel assisting the Contractor in the execution of the Works.

"Contractor's Representative" means the person named by the Contractor in the Contractor appointed from time to time by the Contractor who acts on behalf of the Contractor.

"Contractor" means the person(s) named as contractor in the Form of Tender accepted by the Procuring Entity.

"Cost" means expenditure reasonably incurred (or to be incurred) by the Contractor, whether on or off the Site, including overhead and similar charges, but does not include profit.

"Day" means a calendar day and "year" means 365 days.

"Dayworks" means Work inputs subject to payment on a time basis for labour and the associated materials and plant.



"Defect" means any part of the Works not completed in accordance with the Contract.

"Defects Liability Certificate" means the certificate issued by Architect upon correction of defects by the Contractor.

"Defects Liability Period" means the period named in the Special Conditions of Contract and calculated from the Completion Date, within which the contractor is liable for any defects that may develop in the handed over works.

"Defects Notification Period" means the period for notifying defects in the Works or a Section (as the case maybe) under Sub-Clause 11.1 [Completion of Outstanding Work and Remedying Defects], which extends over the days stated in the Special Conditions of Contract.

"Drawings" means the drawings of the Works, as included in the Contract, and any additional and modified drawings issued by (or on behalf of) the Procuring Entity in accordance with the Contract.

"Final Payment Certificate" means the payment certificate issued under Sub-Clause 14.13 [Issue of Final Payment Certificate].

"Final Statement" means the statement defined in Sub-Clause 14.11 [Application for Final Payment Certificate].

"Force Majeure" is defined in Clause19 [Force Majeure].

"Foreign Currency" means a currency of another country (not Kenya) in which part (or all) of the Contract Price is payable, but not the Local Currency.

"Goods" means Contractor's Equipment, Materials, Plant and Temporary Works, or any of them as appropriate.

"Interim Payment Certificate" means a payment certificate issued under Clause 14 [Contract Price and Payment], other than the Final Payment Certificate.

"Laws" means all national legislation, statutes, ordinances, and regulations and by-laws of any legally constituted public authority.

"Letter of Acceptance" means the letter of formal acceptance of a tender, signed by Procuring Entity, including any annexed memoranda comprising agreements between and signed by both Parties.

"Local Currency" means the currency of Kenya.

"Materials" means things of all kinds (other than Plant) intended to form or forming part of the Permanent Works, including the supply-only materials (if any) to be supplied by the Contractor under the Contract.

"Notice of Dissatisfaction" means the notice given by either Party to the other under Sub-Clause 20.3 indicating its dissatisfaction and intention to commence arbitration.

"Special Conditions of Contract" means the pages completed by the Procuring Entity entitled Special Conditions of Contract which constitute Part A of the Special Conditions.

"Party" means the Procuring Entity or the Contractor, as the context requires.

"Payment Certificate" means a payment certificate issued under Clause 14 [Contract Price and Payment].

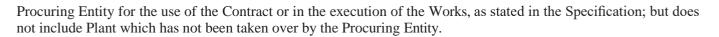
"Performance Certificate" means the certificate issued under Sub-Clause 11.9 [Performance Certificate].

"Performance Security" means the security (or securities, if any) under Sub-Clause 4.2 [Performance Security].

"Permanent Works" means the permanent works to be executed by the Contractor under the Contract.

"Plant" means the apparatus, machinery and other equipment intended to form or forming part of the Permanent Works, including vehicles purchased for the Procuring Entity and relating to the construction or operation of the Works.

"Procuring Entity's Equipment" means the apparatus, machinery and vehicles (if any) made available by the



"Procuring Entity's Personnel" means the Engineer, the Engineer, the assistants and all other staff, labor and other employees of the Architect and of the Procuring Entity; and any other personnel notified to the Contractor, by the Procuring Entity or the Engineer, as Procuring Entity's Personnel.

"Procuring Entity" means the Entity named in the Special Conditions of Contract.

"Engineer" is the person named in the Appendix to Conditions of Contract (or any other competent person appointed by the Procuring Entity and notified to the Contractor, to act in replacement of the Engineer) who is responsible for supervising the execution of the Works and administering the Contract and shall be an "Architect" or a "Quantity Surveyor" registered under the Architects and Quantity Surveyors Act Cap 525 or an "Engineer" registered under Engineers Registration Act Cap 530.

"Engineer" means the person appointed by the Procuring Entity to act as the Architect for the purposes of the Contract and named in the Special Conditions of Contract, or other person appointed from time to time by the Procuring Entity and notified to the Contractor

"Provisional Sum" means a sum (if any) which is specified in the Contract as a provisional sum, for the execution of any part of the Works or for the supply of Plant, Materials or services under Sub-Clause 13.5 [Provisional Sums].

"Retention Money" means the accumulated retention moneys which the Procuring Entity retains under Sub-Clause 14.3 [Application for Interim Payment Certificates] and pays under Sub-Clause 14.9 [Payment of Retention Money].

"Schedules" means the document(s) entitled schedules, completed by the Contractor and submitted with the Form of Tender, as included in the Contract.

"Section" means a part of the Works specified in the Special Conditions of Contract as a Section (if any)

"Site Investigation Reports" are those reports that may be included in the tendering documents which a ref actual and interpretative about the surface and sub-surface condition sat the Site.

"Site" means the places where the Permanent Works are to be executed, including storage and working areas, and to which Plant and Materials are to be delivered, and any other places as may be specified in the Contract as forming part of the Site.

"Specification" means the document entitled specification, as included in the Contract, and any additions and modifications to the specification in accordance with the Contract. Such document specifies the Works.

"Start Date" or "Commencement Date" is the latest date when the Contractor shall commence execution of the Works. It does not necessarily coincide with the Site possession date(s).

"Statement" means a statement submitted by the Contractor as part of an application, under Clause 14 [Contract Price and Payment], for a payment certificate.

"Subcontractor" means any person named in the Contract as a subcontractor, or any person appointed as a subcontractor, for a part of the Works.

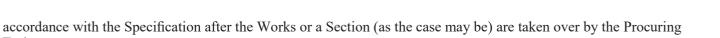
"Taking-Over Certificate" means a certificate issued under Clause 10 [Procuring Entity's Taking Over].

"Temporary Works" means all temporary works of every kind (other than Contractor's Equipment) required on Site for the execution and completion of the Permanent Works and the remedying of any defects.

"Temporary works" means works designed, constructed, installed, and removed by the Contractor which are needed for construction or installation of the Works.

"Tender" means the Form of Tender and all other documents which the Contractor submitted with the Form of Tender, as included in the Contract.

"Tests after Completion" means the tests (if any) which are specified in the Contract and which are carried out in



"Testson Completion" means the tests which are specified in the Contractor agreed by both Parties or instructed as a Variation, and which are carried out under Clause 9 [Tests on Completion] before the Works or a Section (as the case may be) are taken over by the Procuring Entity.

"Time for Completion" means the time for completing the Works or a Section (as the case may be) as stated in the Special Conditions of Contract (with any extension calculated from the Commencement Date.

"Unforeseeable" means not reasonably foreseeable by an experienced contractor by the Base Date.

"Variation" means any change to the Works, which is instructed or approved as a variation under Clause 13 [Variations and Adjustments].

"Works" means the items the Procuring Entity requires the Contractor to undertake as defined in the Appendix to Conditions of Contract. **"Works" may** also mean the Permanent Works and the Temporary Works, or either of them as appropriate.

1.2 Interpretation

Entity.

In the Contract, except where the context requires otherwise:

- a) Words indicating one gender include all genders;
- b) words indicating the singular also include the plural and words indicating the plural also include the singular;
- c) provisions including the word "agree", "agreed" or "agreement" require the agreement to be recorded in writing;
- d) "written" or "in writing" means hand-written, type-written, printed or electronically made, and resulting in a permanent record; and

The marginal words and other headings shall not be taken into consideration in the interpretation of these Conditions.

1.3 Communications

- 1.3.1 Wherever these Conditions provide for the giving or issuing of approvals, certificates, consents, determinations, notices, requests and discharges, these communications shall be:
 - a) In writing and delivered by hand (against receipt), sent by mail or courier, or transmitted using any of the agreed systems of electronic transmission as stated in the Special Conditions of Contract; and
 - b) delivered, sent or transmitted to the address for the recipient's communications as stated in the Special Conditions of Contract. However:
 - i) if the recipient gives notice of another address, communications shall thereafter be delivered accordingly; and
 - ii) if the recipient has not stated otherwise when requesting an approval or consent, it may be sent to the address from which the request was issued.
- 1.32 Approvals, certificates, consents and determinations shall not be unreasonably withheld or delayed. When a certificate is issued to a Party, the certifier shall send a copy to the other Party. When a notice is issued to a Party, by the other Party or the Engineer, a copy shall be sent to the Architect or the other Party, as the case may be.

1.4 Law and Language

- **14.1** The Contract shall be governed by the laws of **Kenya**.
- **1.4.2** The ruling language of the Contract shall be **English.**

1.5 Priority of Documents

The documents forming the Contract are to be taken as mutually explanatory of one another. For the purposes of interpretation, the priority of the documents shall be in accordance with the following sequence:

- a) The Contract Agreement,
- b) The Letter of Acceptance,
- c) The Special Conditions Part A,
- d) the Special Conditions Part B
- e) the General Conditions of Contract
- f) the Form of Tender,
- g) the Specifications and Bills of Quantities
- h) the Drawings, and
- i) the Schedules and any other documents forming part of the Contract.

If an ambiguity or discrepancy is found in the documents, the Architect shall issue any necessary clarification or instruction.

1.6 Contract Agreement

The Parties shall enter into a Contract Agreement within 14 days after the Contractor receives the Contract Agreement, unless the Special Conditions establish otherwise. The Contract Agreement shall be based upon the form annexed to the Special Conditions. The costs of stamp duties and similar charges (if any) imposed by law in connection with entry into the Contract Agreement shall be borne by the Procuring Entity.

1.7 Assignment

The Contractor shall not assign the whole or any part of the Contract or any benefit or interest in or under the Contract. However, the contractor:

- a) May as sign the whole or any part with the prior consent of the Procuring Entity, and
- b) may, as security in favor of a bank or financial institution, assign its right to moneys due, or to become due, under the Contract.

1.8 Care and Supply of Documents

- 1.8.1 The Specifications and Drawings shall be in the custody and care of the Procuring Entity. Unless otherwise stated in the Contract, two copies of the Contract and of each subsequent Drawings and Bills of Quantities shall be supplied to the Contractor, who may make or request further copies at the cost of the Contractor.
- 1.82 Each of the Contractor's Documents shall be in the custody and care of the Contractor, unless and until taken over by the Procuring Entity. Unless otherwise stated in the Contract, the Contractor shall supply to the Architect two copies of each of the Contractor's Documents.
- 1.83 The Contractor shall keep, on the Site, a copy of the Contract, publications named in the Specification, the Contractor's Documents (if any), the Drawings and Variations and other communications given under the Contract. The Procuring Entity's Personnel shall have the right of access to all these documents at all reasonable times.
- 1.8.4 If a Party becomes aware of an error or defect in a document which was prepared for use in executing the Works, the Party shall promptly give notice to the other Party of such error or defect.

1.9 Timely provision of Drawings or Instructions

- 1.9.1 The Contractor shall give notice to the Architect whenever the Works are likely to be delayed or disrupted if any necessary drawing or instruction is not issued to the Contractor within a particular time, which shall be reasonable. The notice shall include details of the necessary drawing or instruction, details of why and by when it should be issued, and the nature and amount of the delay or disruption likely to be suffered if it is late.
- 1.9.2 If the Contractor suffers delay and/or incurs Cost as a result of a failure of the Architect to issue the notified drawing or instruction within a time which is reasonable and is specified in the notice with supporting details, the Contractor shall give a further notice to the Architect and shall be entitled subject to Sub-Clause 20.1 [Contractor's Claims] to:
 - a) an extension of time for any such delay, if completion is or will be delayed, under Sub-Clause 8.4 [Extension of Time for Completion], and

- b) payment of any other associated costs accrued, which shall be included in the Contract Price.
- 193 After receiving this further notice, the Architect shall proceed in accordance with Sub-Clause 3.5 [Determinations] to agree or determine these matters.
- 19.4 However, if and to the extent that the Architect failure was caused by any error or delay by the Contractor, including an error in, or delay in the submission of, any of the Contractor's Documents, the Contractor shall not be entitled to such extension of time, or costs accrued.

1.10 Procuring Entity's Use of Contractor's Documents

- 1.10.1 As agreed between the Parties, the Contractor shall retain the copyright and other intellectual property rights in the Contractor's Documents and other design documents made by (or on behalf of) the Contractor.
- 1.102 The Contractor shall be deemed (by signing the Contract) to give to the Procuring Entity a non-terminable transferable non-exclusive royalty-free license to copy, use and communicate the Contractor's Documents, including making and using modifications of them. This license shall:
 - a) apply throughout the actual or intended working life (whichever is longer) of the relevant parts of the Works,
 - b) entitle any person in proper possession of the relevant part of the Works to copy, use and communicate the Contractor's Documents for the purposes of completing, operating, maintaining, altering, adjusting, repairing and demolishing the Works, and
 - c) in the case of Contractor's Documents which are in the form of computer programs and other software, permit their use on any computer on the Site and other places as envisaged by the Contract, including replacements of any computers supplied by the Contractor.
- 1.10.3 The Contractor's Documents and other design documents made by (or on behalf of) the Contractor shall not, without the Contractor's consent, be used, copied or communicated to a third party by (or on behalf of) the Procuring Entity for purposes other than those permitted under Sub-Clause 1.10.2.

1.11 Contractor's Use of Procuring Entity's Documents

As agreed between the Parties, the Procuring Entity shall retain the copyright and other intellectual property rights in the Specification, the Drawings and other documents made by (or on behalf of) the Procuring Entity. The Contractor may, at his cost, copy, use, and obtain communication of these documents for the purposes of the Contract. They shall not, without the Procuring Entity's consent, be copied, used or communicated to a third party by the Contractor, except as necessary for the purposes of the Contract.

1.12 Confidential Details

- 1.12.1 The Contractor's and the Procuring Entity's Personnel shall ensure confidentiality at all times. The confidentiality shall survive termination or completion of the contract. They shall disclose all such confidential and other information as may be reasonably required in order to verify compliance with the Contract and allow its proper implementation.
- 1.122 The Contractor's and the Procuring Entity's Personnel shall also treat the details of the Contract as private and confidential, except to the extent necessary to carry out their respective obligations under the Contract or to comply with applicable Laws. Each of them shall not publish or disclose any particulars of the Works prepared by the other Party without the previous agreement of the other Party. However, the Contractor shall be permitted to disclose any publicly available information, or information otherwise required to establish his qualifications to compete for other projects.

1.13 Compliance with Laws

The Contractor shall, in performing the Contract, comply with applicable Laws. Unless otherwise stated in the Special Conditions of Contract:

a) The Procuring Entity shall have obtained (or shall obtain) the planning, zoning, building permitor similar permission for the Permanent Works, and any other permissions described in the Specifications as having been (or to be) obtained by the Procuring Entity; and the Procuring Entity shall indemnify and hold the Contractor harmless against and from the consequences of any failure to do so; and

b) the Contractor shall give all notices, pay all taxes, duties and fees, and obtain all permits, licenses and approvals, as required by the Laws in relation to the execution and completion of the Works and the remedying of any defects; and the Contractor shall indemnify and hold the Procuring Entity harmless against and from the consequences of any failure to do so, unless the Contractor is impeded to accomplish these actions and shows evidence of its diligence.

1.14 Joint and Several Liability

If the Contractor constitutes (under applicable Laws) a joint venture, consortium or other unincorporated grouping of two or more persons:

- a) These persons shall be deemed to be jointly and severally liable to the Procuring Entity for the performance of the Contract;
- b) these persons shall notify the Procuring Entity of their leader who shall have authority to bind the Contractor and each of these persons; and
- c) the Contractor shall not alter its composition or legal status without the prior consent of the Procuring Entity.

1.15 Inspections and Audit by the Procuring Entity

Pursuant to paragraph 2.2(e). of Appendix B to the General Conditions, the Contractor shall permit and shall cause its subcontractors and sub-consultants to permit, the Public Procurement Regulatory Authority, Procuring Entity and/or persons appointed or designated by the Government of Kenya to inspect the Site and/or the accounts and records relating to the procurement process, selection and/or contract execution, and to have such accounts and records audited by auditors appointed by the Procuring Entity if requested by the Procuring Entity. The Contractor's and its Subcontractors' and sub-consultants' attention is drawn to Sub-Clause 15.6 (Fraud and Corruption) which provides, inter alia, that acts intended to materially impede the exercise of the Procuring Entity's inspection and audit rights constitute a prohibited practice subject to contract termination (as well as to a determination of in eligibility pursuant to the Procuring Entity's prevailing sanctions procedures).

2 THE PROCURING ENTITY

2.1 Right of Access to the Site

- 21.1 The Procuring Entity shall give the Contractor right of access to, and possession of, all parts of the Site within the time (or times) stated in the **Special Conditions of Contract.** The right and possession may not be exclusive to the Contractor. If, under the Contract, the Procuring Entity is required to give (to the Contractor) possession of any foundation, structure, plant or means of access, the Procuring Entity shall do so in the time and manner stated in the Specification. However, the Procuring Entity may withhold any such right or possession until the Performance Security has been received.
- 2.1.2 If no such time is stated in the Special Conditions of Contract, the Procuring Entity shall give the Contractor right of access to, and possession of, the Site within such times as required to enable the Contractor to proceed without disruption in accordance with the programme submitted under Sub-Clause 8.3 [Programme].
- 2.1.3 If the Contractor suffers delay and/or incurs Cost as a result of a failure by the Procuring Entity to give any such right or possession within such time, the Contractor shall give notice to the Architect and shall be entitled subject to Sub-Clause 20.1 [Contractor's Claims] to:
 - a) an extension of time for any such delay, if completion is or will be delayed, under Sub-Clause 8.4 [Extension of Time for Completion], and
 - b) payment of any such Cost-plus profit, which shall be included in the Contract Price.
- 2.1.4 After receiving this notice, the Architect shall proceed in accordance with Sub-Clause 3.5 [Determinations] to agree or determine these matters.
- 215 However, if and to the extent that the Procuring Entity's failure was caused by any error or delay by the Contractor, including an error in, or delay in the submission of, any of the Contractor's Documents, the Contractor shall not be entitled to such extension of time, Cost or profit.

22 Permits, Licenses or Approvals

- 2.2.1 The Procuring Entity shall provide, at the request of the Contractor, such reasonable assistance as to allow the Contractor to obtain properly:
 - a) Copies of the Laws of Kenya which are relevant to the Contract but are not readily available, and
 - b) any permits, licenses or approvals required by the Laws of Kenya:
 - i) which the Contractor is required to obtain under Sub-Clause 1.13 [Compliance with Laws],
 - ii) for the delivery of Goods, including clearance through customs, and
 - iii) for the export of Contractor's Equipment when it is removed from the Site.

23 Procuring Entity's Personnel

The Procuring Entity shall be responsible for ensuring that the Procuring Entity's Personnel and the Procuring Entity's other contractor son the Site:

- a) co-operate with the Contractor's efforts under Sub-Clause 4.6 [Co-operation], and
- b) take actions similar to those which the Contractor is required to take under sub-paragraphs (a), (b) and (c) of Sub-Clause 4.8 [Safety Procedures] and under Sub-Clause 4.18 [Protection of the Environment].

24 Procuring Entity's Financial Arrangements

The Procuring Entity shall make and maintain all necessary financial arrangements which will enable the Procuring Entity to pay the Contract Price punctually (as estimated at that time) in accordance with Clause14 [Contract Price and Payment].

3 THE ENGINEER

3.1 Architect Duties and Authority

- **31.1** The Procuring Entity shall appoint the Architect who shall carry out the duties as signed to him in the Contract. The Architect staff shall include suitably qualified Assistants and other professionals who are competent to carry out these duties. The Architect Name and Address shall be provided in the **Special Conditions of Contract.**
- 3.1.2 The Architect shall have no authority to amend the Contract.
- 3.1.3 The Architect May exercise the authority attributable to the Architect as specified in or necessarily to be implied from the Contract. If the Architect is required to obtain the approval of the Procuring Entity before exercising a specified authority, the requirements shall be as stated in the Special Conditions of Contract. The Procuring Entity shall promptly inform the Contractor of any change to the authority attributed to the Engineer.
- 3.1.4 However, whenever the Architect exercises a specified authority for which the Procuring Entity's approval is required, then (for the purposes of the Contract) the contractor shall require the Architect to provide evidence of such approval before complying with the instruction.
- 3.15 Except as otherwise stated in these Conditions:
 - a) Whenever carrying out duties or exercising authority, specified in or implied by the Contract, the Architect shall be deemed to act for the Procuring Entity;
 - b) the Architect has no authority to relieve either Party of any duties, obligations or responsibilities under the Contract;
 - c) any approval, check, certificate, consent, examination, inspection, instruction, notice, proposal, request, test, or similar act by the Architect (including absence of disapproval) shall not relieve the Contractor from any responsibility he has under the Contract, including responsibility for errors, omissions, discrepancies and non-compliances; and
 - d) any act by the Architect in response to a Contractor's request shall be notified in writing to the Contractor within 14 days of receipt.

3.1.6 The following provisions shall apply:

The Architect shall obtain the specific approval of the Procuring Entity before taking action under thefollowing Sub-Clauses of these Conditions:

- a) Sub-Clause 4.12: agreeing or determining an extension of time and/or additional cost.
- b) Sub-Clause 13.1: instructing a Variation, except;
 - i) In an emergency situation as determined by the Engineer, or

ii) If such a Variation would increase the Accepted Contract Amount by less than the percentage specified in the **Special Conditions of Contract.**

- c) Sub-Clause 13.3: Approving a proposal for Variation submitted by the Contractor in accordance with Sub Clause 13.1 or 13.2.
- d) Sub-Clause13.4: Specifying the amount payable in each of the applicable three currencies.
- 3.1.7 Notwithstanding the obligation, as set out above, to obtain approval, if, in the opinion of the Engineer, an emergency occurs affecting the safety of life or of the Works or of adjoining property, he may, without relieving the Contractor of any of his duties and responsibility under the Contract, instruct the Contractor to execute all such work or to do all such things as may, in the opinion of the Engineer, be necessary to abate or reduce the risk. The Contractor shall forth with comply, despite the absence of approval of the Procuring Entity, with any such instruction of the Engineer. The Architect shall determine an addition to the Contract Price, in respect of such instruction, in accordance with Clause 13 and shall notify the Contractor accordingly, with a copy to the Procuring Entity.

32 Delegation by the Engineer

- 32.1 The Architect may from time to time assign duties and delegate authority to assistants and may also revoke such assignment or delegation. These assistants may include a resident Engineer, and/or independent inspectors appointed to inspect and/ or test items of Plant and/or Materials. The assignment, delegation or revocation shall be in writing and shall not take effect until copies have been received by both Parties. However, unless otherwise agreed by both Parties, the Architect shall not delegate the authority to determine any matter in accordance with Sub-Clause 3.5 [Determinations].
- 322 Each assistant, to whom duties have been assigned or authority has been delegated, shall only be authorized to issue instructions to the Contractor to the extent defined by the delegation. Any approval, check, certificate, consent, examination, inspection, instruction, notice, proposal, request, test, or similar act by an assistant, in accordance with the delegation, shall have the same effect as though the act had been an act of the Engineer. However:
 - a) Any failure to disapprove any work, Plant or Materials shall not constitute approval, and shall therefore not prejudice the right of the Architect to reject the work, Plant or Materials;
 - b) If the Contractor questions any determination or instruction of an assistant, the Contractor may refer the matter to the Engineer, who shall promptly confirm, reverse or vary the determination or instruction.

33 Instructions of the Engineer

- 33.1 The Architect may issue to the Contractor (at any time) instructions and additional or modified Drawings which may be necessary for the execution of the Works and the remedying of any defects, all in accordance with the Contract. The Contractor shall only take instructions from the Engineer, or from an assistant to whom the appropriate authority has been delegated under Clause 3.2.1.
- 332 The Contractor shall comply with the instructions given by the Architect or delegated assistant, on any matter related to the Contract. Whenever practicable, their instructions shall be given in writing. If the Architect or a delegated assistant:
 - a) Gives an oral instruction,
 - b) receives a written confirmation of the instruction, from (or on behalf of) the Contractor, within two working days after giving the instruction, and

c) does not reply by issuing a written rejection and/or instruction within two working days after receiving the confirmation,

Then the confirmation shall constitute the written instruction of the Architect or delegated assistant (as the case may be).

34 Replacement of the Engineer

If the Procuring Entity intends to replace the Engineer, the Procuring Entity shall, in not less than 21 days before the intended date of replacement, give notice to the Contractor of the name, address and relevant experience of the intended person to replace the Engineer.

35 Determinations

- 35.1 Whenever these Conditions provide that the Architect shall proceed in accordance with this Sub-Clause3.5 to agree or determine any matter, the Architect shall consult with each Party in an endeavor to reach agreement. If agreement is not achieved, the Architect shall make a fair determination in accordance with the Contract, taking due regard of all relevant circumstances.
- 3.5.1 The Architect shall give notice to both Parties of each agree mentor determination, with supporting particulars, within 30 days from the receipt of the corresponding claim or request except when otherwise specified. Each Party shall give effect to each agreement or determination unless and until revised under Clause 20 [Claims, Disputes and Arbitration].

4 THE CONTRACTOR

4.1 Contractor's General Obligations

- 4.1.1 The Contractor shall design (to the extent specified in the Contract), execute and complete the Works in accordance with the Contract and with the Architect instructions, ands hall remedy any defects in the Works.
- 4.1.2 The Contractor shall provide the Plant and Contractor's Documents specified in the Contract, and all Contractor's Personnel, Goods, consumables and other things and services, whether of a temporary or permanent nature, required in and for this design, execution, completion and remedying of defects.
- 4.1.3 All equipment, material, and services to be incorporated in or required for the Works shall have their origin in any eligible source country.
- 4.14 The Contractor shall be responsible for the adequacy, stability and safety of all Site operations and of all methods of construction. Except to the extent specified in the Contract, the Contractor (i) shall be responsible for all Contractor's Documents, Temporary Works, and such design of each item of Plant and Materials as is required for the item to be in accordance with the Contract, and (ii) shall not otherwise be responsible for the design or specification of the Permanent Works.
- 4.15 The Contractor shall, whenever required by the Engineer, submit details of the arrangements and methods which the Contractor proposes to adopt for the execution of the Works. No significant alteration to these arrangements and methods shall be made without this having previously been notified to the Engineer.
- 4.1.6 If the Contract specifies that the Contractor shall design any part of the Permanent Works, then unless otherwise stated in the Special Conditions:
 - a) The Contractor shall submit to the Architect the Contractor's Documents for this part in accordance with the procedures specified in the Contract;
 - b) these Contractor's Documents shall be in accordance with the Specification and Drawings, shall be written in the language for communications defined in Sub-Clause 1.4 [Law and Language], and shall include additional information required by the Architect to add to the Drawings for co-ordination of each Party's designs;
 - c) the Contractor shall be responsible for this part and it shall, when the Works are completed, befit for such purposes for which the part is intended as are specified in the Contract; and
 - d) prior to the commencement of the Tests on Completion, the Contractor shall submit to the Architect the "as-built" documents and, if applicable, operation and maintenance manuals in accordance with the Specification and in sufficient detail for the Procuring Entity to operate, maintain, dismantle, reassemble, adjust and repair this part of the Works. Such part shall not be considered to be completed for the purposes of taking-over under Sub-Clause 10.1 [Taking Over of the Works and Sections] until these documents and manuals have been submitted to the Engineer.

4.2 Performance Security

- 42.1 The Contractor shall obtain (at his cost) a Performance Security for proper performance, in the amount stated in the **Special Conditions of Contract** and denominated in the currency (ies) of the Contract or in a freely convertible currency acceptable to the Procuring Entity. If an amount is not stated in the Special Conditions of Contract, this Sub-Clause shall not apply.
- 4.22 The Contractor shall deliver the Performance Security to the Procuring Entity within 30 days after receiving the Notification of Award and shall send a copy to the Engineer. The Performance Security shall be issued by a reputable bank selected by the Contractor and shall be in the form annexed to the Special Conditions, as stipulated by the Procuring Entity in the Special Conditions of Contract, or in another form approved by the Procuring Entity.
- 4.23 The Contractor shall ensure that the Performance Security is valid and enforceable until the Contractor has executed and completed the Works and remedied any defects. If the terms of the Performance Security specify its expiry date, and the Contractor has not become entitled to receive the Performance Certificate by the date 30 days prior to the expiry date, the Contractor shall extend the validity of the Performance Security until the Works have been completed and any defects have been remedied.
- 424 The Procuring Entity shall not make a claim under the Performance Security, except for amounts to which the Procuring Entity is entitled under the Contract.
- 425 The Procuring Entity shall indemnify and hold the Contractor harmless against and from all damages, losses and expenses (including legal fees and expenses) resulting from a claim under the Performance Security to the extent to which the Procuring Entity was not entitled to make the claim.
- 4.26 The Procuring Entity shall return the Performance Security to the Contractor within 14 days after receiving a copy of the Taking-Over Certificate.
- 4.27 Without limitation to the provisions of the rest of this Sub-Clause, whenever the Architect determines an addition or a reduction to the Contract Price as a result of a change in cost and/ or legislation, or as a result of a Variation, amounting to more than 25 percent of the portion of the Contract Price payable in a specific currency, the Contractor shall at the Architect request promptly increase, or may decrease, as the case may be, the value of the Performance Security in that currency by an equal percentage.

43 Contractor's Representative

- **43.1** The Contractor shall appoint the Contractor's Representative and shall give him all authority necessary to act on the Contractor's behalf under the Contract. The Contractor's Representative's Name and Address shall be provided in the **Special Conditions of Contract.**
- 4.32 Unless the Contractor's Representative **is named in the Contract**, the Contractor shall, prior to the Commencement Date, submit to the Architect for consent the name and particulars of the person the Contractor proposes to appoint as Contractor's Representative. If consent is withheld or subsequently revoked in terms of Sub-Clause 6.9 [Contractor's Personnel], or if the appointed person fails to act as Contractor's Representative, the Contractor shall similarly submit the name and particulars of another suitable person for such appointment.
- 4.3.3 The Contractor shall not, without the prior consent of the Engineer, revoke the appointment of the Contractor's Representative or appoint a replacement.
- 43.4 The whole time of the Contractor's Representative shall be given to directing the Contractor's performance of the Contract. If the Contractor's Representative is to be temporarily absent from the Site during the execution of the Works, a suitable replacement person shall be appointed, subject to the Architect prior consent, and the Architect shall be notified accordingly.
- 4.35 The Contractor's Representative shall, on behalf of the Contractor, receive instructions under Sub-Clause 3.3 [Instructions of the Engineer].
- 43.6 The Contractor's Representative may delegate any powers, functions and authority to any competent person, and may at any time revoke the delegation. Any delegation or revocation shall not take effect until the Architect has received prior notice signed by the Contractor's Representative, naming the person and specifying the powers, functions and authority being delegated or revoked.
- 43.7 The Contractor's Representative shall be fluent in the language for communications defined in Sub-Clause1.4

[Law and Language]. If the Contractor's Representative's delegates are not fluent in the said language, the Contractor shall make competent interpreters available during all working hours in a number deemed sufficient by the Engineer.

44 Sub-contractors

- 4.4.1 The Contractor shall not subcontract the whole of the Works. The contractor may however subcontract the works as provided in Clause 34.2.
- 4.4.2 The Contractor shall be responsible for the acts or defaults of any Subcontractor, his agents or employees, as if they were the acts or defaults of the Contractor. Unless otherwise stated in the Special Conditions:
 - a) The Contractor shall not be required to obtain consent to suppliers solely of Materials, or to a subcontract for which the Subcontractor is named in the Contract;
 - b) The prior consent of the Procuring Entity shall be obtained to other proposed Subcontractors;
 - c) the Contractor shall give the Procuring Entity not less than 14 days' notice of the intended date of the commencement of each Subcontractor's work, and of the commencement of such work on the Site; and
 - d) each subcontract shall include provisions which would entitle the Procuring Entity to require the subcontract to be assigned to the Procuring Entity under Sub-Clause 4.5 [Assignment of Benefit of Subcontract] (if or when applicable) or in the event of termination under Sub-Clause 15.2 [Termination by Procuring Entity].
- 4.4.3 The Contractor shall ensure that the requirements imposed on the Contractor by Sub-Clause 1.12 [Confidential Details] apply equally to each Subcontractor.
- 4.4.4 Where practicable, the Contractor shall give fair and reasonable opportunity for contractors from Kenya to be appointed as Subcontractors.

45 Assignment of Benefit of Subcontract

If a Subcontractor's obligations extend beyond the expiry date of the relevant Defects Notification Period and the Engineer, prior to this date, instructs the Contractor to assign the benefit of such obligations to the Procuring Entity, then the Contractor shall do so. Unless otherwise stated in the assignment, the Contractor shall have no liability to the Procuring Entity for the work carried out by the Subcontractor after the assignment takes effect.

4.6 Co-operation

- 4.6.1 The Contractor shall, as specified in the Contract or as instructed by the Engineer, allow appropriate opportunities for carrying out work to:
 - a) The Procuring Entity's Personnel,
 - b) Any other contractors employed by the Procuring Entity, and
 - c) The personnel of any legally constituted public authorities, who may be employed in the execution on or near the Site of any work not included in the Contract.
- 4.62 Any such instruction shall constitute a Variation if and to the extent that it causes the Contractor to suffer delays and/or to incur Unforeseeable Cost. Services for these personnel and other contractors may include the use of Contractor's Equipment, Temporary Works or access arrangements which are the responsibility of the Contractor.
- 4.63 If, under the Contract, the Procuring Entity is required to give to the Contractor possession of any foundation, structure, plant or means of access in accordance with Contractor's Documents, the Contractor shall submit such documents to the Architect in the time and manner stated in the Specification.

4.7 Setting Out of the Works

- 4.7.1 The Contractor shall set out the Works in relation to original points, lines and levels of reference specified in the Contractor notified by the Engineer. The Contractor shall be responsible for the correct positioning of all parts of the Works, and shall rectify any error in the positions, levels, dimensions or alignment of the Works.
- 4.7.2 The Procuring Entity shall be responsible for any errors in these specified or notified items of reference, but the Contractor shall use reasonable efforts to verify their accuracy before they are used.

- 4.73 If the Contractor suffers delay and/or incurs Cost from executing work which was necessitated by an errorin these items of reference, and an experienced contractor could not reasonably have discovered such error and avoided this delay and/ or Cost, the Contractor shall give notice to the Architect and shall be entitled subject to Sub-Clause 20.1 [Contractor's Claims] to:
 - a) an extension of time for any such delay, if completion is or will be delayed, under Sub-Clause 8.4 [Extension of Time for Completion], and
 - b) payment of any such costs accrued, which shall be included in the Contract Price.
- 4.7.4 After receiving this notice, the Architect shall proceed in accordance with Sub-Clause 3.5 [Determinations] to agree or determine (i) whether and (if so) to what extent the error could not reasonably have been discovered, and (ii) the matters described in sub-paragraphs (a) and (b) above related to this.

4.8 Safety Procedures

The Contractor shall:

- a) Comply with all applicable safety regulations,
- b) Take care for the safety of all persons entitled to be on the Site,
- c) Use reasonable efforts to keep the Site and Works clear of unnecessary obstruction so as to avoid danger to these persons,
- d) provide fencing, lighting, guarding and watching of the Works until completion and taking over under Clause 10 [Procuring Entity's Taking Over], and
- e) provide any Temporary Works (including roadways, footways, guards and fences) which may be necessary, because of the execution of the Works, for the use and protection of the public and of owners and occupiers of adjacent land.

49 Quality Assurance

- 49.1 The Contractor shall institute a quality assurance system to demonstrate compliance with the requirements of the Contract. The system shall be in accordance with the details stated in the Contract. The Architect shall be entitled to audit any aspect of the system.
- 492 Details of all procedures and compliance documents shall be submitted to the Architect for information before each design and execution stage is commenced. When any document of a technical nature is issued to the Engineer, evidence of the prior approval by the Contractor itself shall be apparent on the document itself.

Compliance with the quality assurance system shall not relieve the Contractor of any of his duties, obligations or responsibilities under the Contract.

4.10 Site Data

- 4.10.1 The Procuring Entity shall have made available to the Contractor for his information, prior to the Base Date, all relevant data in the Procuring Entity's possession on sub-surface and hydrological conditions at the Site, including environmental aspects. The Procuring Entity shall similarly make available to the Contractor all such data which come into the Procuring Entity's possession after the Base Date. The Contractor shall be responsible for interpreting all such data.
- 4.10.2 To the extent which was practicable (taking account of cost and time), the Contractor shall be deemed to have obtained all necessary information as to risks, contingencies and other circumstances which may influence or affect the Tender or Works. To the same extent, the Contractor shall be deemed to have inspected and examined the Site, its surroundings, the above data and other available information, and to have been satisfied before submitting the Tender as to all relevant matters, including (without limitation):
 - a) The form and nature of the Site, including sub-surface conditions,
 - b) the hydrological and climatic conditions,
 - c) the extent and nature of the work and Goods necessary for the execution and completion of the Works and the remedying of any defects,
 - d) the Laws, procedures and labour practices of Kenya, and
 - e) the Contractor's requirements for access, accommodation, facilities, personnel, power, transport, water and other services.

4.11 Sufficiency of the Accepted Contract Amount

- 4.11.1 The Contractor shall be deemed to:
 - a) Have satisfied itself as to the correctness and sufficiency of the Accepted Contract Amount, and
 - b) have based the Accepted Contract Amount on the data, interpretations, necessary information, inspections, examinations and satisfaction as to all relevant matters referred to in Sub-Clause 4.10 [Site Data].
- 4.11.2 Unless otherwise stated in the Contract, the Accepted Contract Amount covers all the Contractor's obligations under the Contract (including those under Provisional Sums, if any) and all things necessary for the proper execution and completion of the Works and the remedying of any defects.

4.12 Unforeseeable Physical Conditions

- 4.12.1 In this Sub-Clause, "physical conditions" means natural physical conditions and man-made and other physical obstructions and pollutants, which the Contractor encounters at the Site when executing the Works, including sub-surface and hydrological conditions but excluding climatic conditions.
- 4.12.2 If the Contractor encounters adverse physical conditions which he considers to have been Unforeseeable, the Contractor shall give notice to the Architect as soon as practicable.
- 4.12.3 This notice shall describe the physical conditions, so that they can be inspected by the Architect and shall set out the reasons why the Contractor considers them to be Unforeseeable. The Contractor shall continue executing the Works, using such proper and reasonable measures as are appropriate for the physical conditions, and shall comply with any instructions which the Architect may give. If an instruction constitutes a Variation, Clause 13 [Variations and Adjustments] shall apply.
- 4.12.4 If and to the extent that the Contractor encounters physical conditions which are Unforeseeable, gives such a notice, and suffers delay and/or incurs Cost due to these conditions, the Contractor shall be entitled subject to notice under Sub-Clause 20.1 [Contractor's Claims] to:
 - a) an extension of time for any such delay, if completion is or will be delayed, under Sub-Clause 8.4 [Extension of Time for Completion], and
 - b) payment of any such Cost, which shall be included in the Contract Price.
- 4.125 Upon receiving such notice and inspecting and/or investigating these physical conditions, the Architect shall proceed in accordance with Sub-Clause 3.5 [Determinations] to agree or determine (i) whether and (if so) to what extent these physical conditions were Unforeseeable, and (ii) the matters described in sub-paragraphs (a) and (b) above related to this extent.
- 4.12.6 However, before additional Cost is finally agreed or determined under sub-paragraph (ii), the Architect may also review whether other physical conditions in similar parts of the Works (if any) were more favorable than could reasonably have been foreseen when the Contractor submitted the Tender. If and to the extent that these more favorable conditions were encountered, the Architect may proceed in accordance with Sub-Clause 3.5 [Determinations] to agree or determine the reductions in Cost which were due to these conditions, which may be included (as deductions) in the Contract Price and Payment Certificates. However, the net effect of all adjustments under sub-paragraph (b) and all these reductions, for all the physical conditions encountered in similar parts of the Works, shall not result in a net reduction in the Contract Price.
- 4.12.7 The Architect shall take account of any evidence of the physical conditions foreseen by the Contractor when submitting the Tender, which shall be made available by the Contractor, but shall not be bound by the Contractor's interpretation of any such evidence.

4.13 Rights of Way and Facilities

Unless otherwise specified in the Contract the Procuring Entity shall provide effective access to and possession of the Site including special and/or temporary rights-of-way which are necessary for the Works. The Contractor shall obtain, at his risk and cost, any additional rights of way or facilities out side the Site

which he may require for the purposes of the Works.

4.14 Avoidance of Interference

- 4.14.1 The Contractor shall not interfere unnecessarily or improperly with:
 - a) The convenience of the public, or
 - b) The access to and use and occupation of all roads and foot paths, irrespective of whether they are public or in the possession of the Procuring Entity or of others.
- 4.14.2 The Contractor shall indemnify and hold the Procuring Entity harmless against and from all damages, losses and expenses (including legal fees and expenses) resulting from any such unnecessary or improper interference.

4.15 Access Route

- 4.15.1 The Contractor shall be deemed to have been satisfied as to the suitability and availability of access routes to the Site at Base Date. The Contractor shall use reasonable efforts to prevent any road or bridge from being damaged by the Contractor's traffic or by the Contractor's Personnel. These efforts shall include the proper use of appropriate vehicles and routes.
- 4.15.2 Except as otherwise stated in these Conditions:
 - a) The Contractor shall (as between the Parties) be responsible for any maintenance which may be required for his use of access routes;
 - b) the Contractor shall provide all necessary signs or directions along access routes, and shall obtain any permission which may be required from the relevant authorities for his use of routes, signs and directions;
 - c) the Procuring Entity shall not be responsible for any claims which may arise from the use or otherwise of any access route;
 - d) the Procuring Entity does not guarantee the suitability or availability of particular access routes; and
 - e) Costs due to non-suitability or non-availability, for the use required by the Contractor, of access routes shall be borne by the Contractor.

4.16 Transport of Goods

Unless otherwise stated in the Special Conditions:

- a) the Contractor shall give the Architect not less than 21 days' notice of the date on which any Plant or a major item of other Goods will be delivered to the Site;
- b) the Contractor shall be responsible for packing, loading, transporting, receiving, unloading, storing and protecting all Goods and other things required for the Works; and
- c) the Contractor shall indemnify and hold the Procuring Entity harmless against and from all damages, losses and expenses (including legal fees and expenses) resulting from the transport of Goods and shall negotiate and pay all claims arising from their transport.

4.17 Contractor's Equipment

The Contractor shall be responsible for all Contractor's Equipment. When brought on to the Site, Contractor's Equipment shall be deemed to be exclusively intended for the execution of the Works. The Contractor shall not remove from the Site any major items of Contractor's Equipment without the consent of the Engineer. However, consent shall not be required for vehicles transporting Goods or Contractor's Personnel off Site.

4.18 Protection of the Environment

- 4.18.1 The contractor shall comply with the applicable environmental laws, regulations and policies.
- 4.18.2 The Contractor shall take all reasonable steps to protect the environment (both on and off the Site) and to limit damage and nuisance to people and property resulting from pollution, noise and other results of his operations.
- 4.18.3 The Contractors hall ensure that emissions, surfaced is charges and effluent from the Contractor's activities shall not exceed the values stated in the Specification or prescribed by applicable Laws.



4.19 Electricity, Water and Gas

- 4.19.1 The Contractor shall, except as stated below, be responsible for the provision of all power, water and other services he may require for his construction activities and to the extent defined in the Specifications, for the tests.
- 4.192 The Contractor shall be entitled to use for the purposes of the Works such supplies of electricity, water, gas and other services as may be available on the Site and of which details and prices are given in the Specifications. The Contractor shall, at his risk and cost, provide any apparatus necessary for his use of these services and for measuring the quantities consumed.
- 4.19.3 The quantities consumed and the amounts due (at these prices) for such services shall be agreed or determined by the Architect in accordance with Sub-Clause 2.5 [Procuring Entity's Claims] and Sub-Clause 3.5 [Determinations]. The Contractor shall pay these amounts to the Procuring Entity.

4.20 Procuring Entity's Equipment and Free-Issue Materials

- 4.20.1 The Procuring Entity shall make the Procuring Entity's Equipment (if any) available for the use of the Contractor in the execution of the Works in accordance with the details, arrangements and prices stated in the Specification. Unless otherwise stated in the Specification:
 - a) The Procuring Entity shall be responsible for the Procuring Entity's Equipment, except that
 - b) the Contractor shall be responsible for each item of Procuring Entity's Equipment whilst any of the Contractor's Personnel is operating it, driving it, directing it or in possession or control of it.
- 420.1 The appropriate quantities and the amounts due (at such stated prices) for the use of Procuring Entity's Equipment shall be agreed or determined by the Architect in accordance with Sub-Clause 2.5 [Procuring Entity's Claims] and Sub-Clause3.5 [Determinations]. The Contractor shall pay these amounts to the Procuring Entity.
- 4202 The Procuring Entity shall supply, free of charge, the "free-issue materials" (if any) in accordance with the details stated in the Specification. The Procuring Entity shall, at his risk and cost, provide these materials at the time and place specified in the Contract. The Contractor shall then visually inspect them and shall promptly give notice to the Architect of any shortage, defect or default in these materials. Unless otherwise agreed by both Parties, the Procuring Entity shall immediately rectify the notified shortage, defector default.
- 420.3 After this visual inspection, the free-issue materials shall come under the care, custody and control of the Contractor. The Contractor's obligations of inspection, care, custody and control shall not relieve the Procuring Entity of liability for any shortage, defect or default not apparent from a visual inspection.

4.21 Progress Reports

- 421.1 Unless otherwise stated in the Special Conditions, monthly progress reports shall be prepared by the Contractor and submitted to the Architect in six copies. The first report shall cover the period up to the end of the first calendar month following the Commencement Date. Reports shall be submitted monthly thereafter, each within 7 days after the last day of the period to which it relates.
- 4.21.2 Reporting shall continue until the Contractor has completed all work which is known to be outstanding at the completion date stated in the Taking-Over Certificate for the Works. Each report shall include:
 - a) charts and detailed descriptions of progress, including each stage of design (if any), Contractor's Documents, procurement, manufacture, delivery to Site, construction, erection and testing; and including these stages for work by each nominated Subcontractor (as defined in Clause 5 [Nominated Subcontractors]),
 - b) photographs showing the status of manufacture and of progress on the Site;
 - c) for the manufacture of each main item of Plant and Materials, the name of the manufacturer, manufacture location, percentage progress, and the actual or expected dates of:
 - i) commencement of manufacture,
 - ii) Contractor's inspections,
 - iii) tests, and

iv) shipment and arrival at the Site;

- d) the details described in Sub-Clause 6.10 [Records of Contractor's Personnel and Equipment];
- e) copies of quality assurance documents, test results and certificates of Materials;
- f) list of notices given under Sub-Clause 2.5 [Procuring Entity's Claims] and notices given under Sub-Clause 20.1 [Contractor's Claims];
- g) safety statistics, including details of any hazardous incidents and activities relating to environmental aspects and public relations; and
- h) comparison so factual and planned progress, with details of any events or circumstances which may jeopardize the completion in accordance with the Contract, and the measures being (or to be) adopted to overcome delays.

4.22 Security of the Site

Unless otherwise stated in the Special Conditions:

- a) The Contractor shall be responsible for keeping unauthorized persons off the Site, and
- b) authorized persons shall be limited to the Contractor's Personnel and the Procuring Entity's Personnel; and to any other personnel notified to the Contractor, by the Procuring Entity or the Engineer, as authorized personnel of the Procuring Entity's other contractors on the Site.

4.23 Contractor's Operations on Site

- 423.1 The Contractor shall confine his operations to the Site, and to any additional areas which may be obtained by the Contractor and agreed by the Architect as additional working areas. The Contractor shall take all necessary precautions to keep Contractor's Equipment and Contractor's Personnel within the Site and these additional areas, and to keep them off adjacent land.
- 4232 During the execution of the Works, the Contractor shall keep the Site free from all unnecessary obstruction and shall store or dispose of any Contractor's Equipment or surplus materials. The Contractor shall clear away and remove from the Site any wreckage, rubbish and Temporary Works which are no longer required.
- 4233 Upon the issue of a Taking-Over Certificate, the Contractor shall clear away and remove, from that part of the Site and Works to which the Taking-Over Certificate refers, all Contractor's Equipment, surplus material, wreckage, rubbish and Temporary Works. The Contractor shall leave that part of the Site and the Works in a clean and safe condition. However, the Contractor may retain on Site, during the Defects Notification Period, such Goods as are required for the Contractor to fulfil obligations under the Contract.

4.24 Fossils

- 424.1 All fossils, coins, articles of value or antiquity, and structures and other remains or items of geological or archaeological interest found on the Site shall be placed under the care and authority of the Procuring Entity. The Contractor shall take reasonable precautions to prevent Contractor's Personnel or other persons from removing or damaging any of these findings.
- 424.2 The Contractor shall, upon discovery of any such finding, promptly give notice to the Engineer, who shall issue instructions for dealing with it. If the Contractor suffers delay and/or incurs Cost from complying with the instructions, the Contractor shall give a further notice to the Architect and shall be entitled subject to Sub-Clause 20.1 [Contractor's Claims] to:
 - a) an extension of time for any such delay, if completion is or will be delayed, under Sub-Clause 8.4 [Extension of Time for Completion], and
 - b) payment of any such Cost, which shall be included in the Contract Price.
 After receiving this further notice, the Architect shall proceed in accordance with Sub-Clause 3.5
 [Determinations] to agree or determine these matters.

5. NOMINATED SUBCONTRACTORS

5.1 Definition of "nominated Subcontractor"

- In this Contract, "nominated Subcontractor" means a Subcontractor:
- a) Who is nominated by the Procuring Entity, or
- b) Contractor has nominated as a Subcontractor subject to Sub-Clause 5.2 [Objection to Notification].

52 Objection to Nomination

The Contractor shall not be under any obligation to employ a nominated Subcontractor against whom the Contractor raises reasonable objection by notice to the Procuring Entity as soon as practicable, with supporting particulars. An objection shall be deemed reasonable if it arises from (among other things) any of the following matters, unless the Procuring Entity agrees in writing to indemnify the Contractor against and from the consequences of the matter:

- a) there are reasons to believe that the Subcontractor does not have sufficient competence, resources or financial strength;
- b) the nominated Subcontractor does not accept to indemnify the Contractor against and from any negligence or misuse of Goods by the nominated Subcontractor, his agents and employees; or
- c) the nominated Subcontractor does not accept to enter into a subcontract which specifies that, for the subcontracted work (including design, if any), the nominated Subcontractor shall:
 - i) undertake to the Contractor such obligations and liabilities as will enable the Contractor to discharge his obligations and liabilities under the Contract;
 - ii) indemnify the Contractor against and from all obligations and liabilities arising under or in connection with the Contract and from the consequences of any failure by the Subcontractor to perform these obligations or to fulfil these liabilities, and
 - iii) be paid only if and when the Contractor has received from the Procuring Entity payments for sums due under the Subcontract referred to under Sub-Clause 5.3 [Payment to nominated Subcontractors].

53 Payments to nominated Subcontractors

The Contractor shall pay to the nominated Subcontractor the amounts shown on the nominated Subcontractor's invoices approved by the Contractor which the Architect certifies to be due in accordance with the subcontract. These amounts plus other charges shall be included in the Contract Price in accordance with sub-paragraph (b) of Sub-Clause 13.5 [Provisional Sums], except as stated in Sub-Clause 5.4 [Evidence of Payments].

5.4 Evidence of Payments

- 54.1 Before issuing a Payment Certificate which includes an amount payable to a nominated Subcontractor, the Architect may request the Contractor to supply reasonable evidence that the nominated Subcontractor has received all amounts due in accordance with previous Payment Certificates, less applicable deductions for retention or otherwise. Unless the Contractor:
 - (a) Submits this reasonable evidence to the Engineer, or
 - (b) i) Satisfies the Architect in writing that the Contractor is reasonably entitled to withhold or refuse to pay these amounts, and
 - ii) Submits to the Architect reasonable evidence that the nominated Subcontractor has been notified of the Contractor's entitlement, then the Procuring Entity may (at his sole discretion) pay, direct to the nominated Subcontractor, part or all of such amounts previously certified (less applicable deductions) as are due to the nominated Subcontractor and for which the Contractor has failed to submit the evidence described in sub-paragraphs (a) or (b) above. The Contractor shall then repay, to the Procuring Entity, the amount which the nominated Subcontractor was directly paid by the Procuring Entity.

6 STAFF AND LABOR

6.1 Engagement of Staff and Labor

Except as otherwise stated in the Specification, the Contractor shall make arrangements for the engagement of all staff and labor, local or otherwise, and for their payment, feeding, transport, and, when appropriate, housing. The Contractor is encouraged, to the extent practicable and reasonable, to employ staff and labor with appropriate qualifications and experience from sources within Kenya.

62 Rates of Wages and Conditions of Labor

62.1 The Contractor shall pay rates of wages, and observe conditions of labor, which are not lower than those established for the trade or industry where the work is carried out. If no established rates or conditions are applicable, the Contractor shall pay rates of wages and observe conditions which are not lower than the general level of wages and conditions observed locally by Procuring Entity's whose trade or industry is similar

to that of the Contractor.

622 The Contractor shall inform the Contractor's Personnel about their liability to pay personal income taxes in Kenya in respect of such of their salaries, wages, allowances and any benefits as are subject to tax under the Laws of Kenya for the time being in force, and the Contractor shall perform such duties in regard to such deductions there of as may be imposed on him by such Laws.

6.3 Persons in the Service of Procuring Entity

The Contractor shall not recruit, or attempt to recruit, staff and labour from amongst the Procuring Entity's Personnel.

64 Lab or Laws

The Contractor shall comply with all the relevant labour Laws applicable to the Contractor's Personnel, including Laws relating to their employment, employment of children, health, safety, welfare, immigration and emigration, and shall allow them all their legal rights. The Contractor shall require his employees to obey all applicable Laws, including those concerning safety at work.

65 Working Hours

No work shall be carried out on the Site on locally recognized days of rest, or outside the normal working hours stated in the **Special Conditions of Contract**, unless:

- a) Otherwise stated in the Contract,
- b) The Architect gives consent, or
- c) The work is unavoidable, or necessary for the protection of life or property or for the safety of the Works, in which case the Contractor shall immediately advise the Engineer, provided that work done outside the normal working hours shall be considered and paid for as overtime.

6.6 Facilities for Staff and Labor

Except as otherwise stated in the Specification, the Contractor shall provide and maintain all necessary accommodation and welfare facilities on site for the Contractor's Personnel. The Contractor shall also provide facilities for the Procuring Entity's Personnel as stated in the Specifications. The Contractor shall not permit any of the Contractor's Personnel to maintain any temporary or permanent living quarters within the structures forming part of the Permanent Works.

6.7 Health and Safety

- 67.1 The Contractor shall at all times take all reasonable precautions to maintain the health and safety of the Contractor's Personnel. In collaboration with local health authorities, the Contractor shall ensure that medical staff, first aid facilities, sick bay and ambulance service are available at all times at the Site and at any accommodation for Contractor's and Procuring Entity's Personnel, and that suitable arrangements are made for all necessary welfare and hygiene requirements and for the prevention of epidemics.
- 6.7.2 The Contractor shall appoint an accident prevention officer at the Site, responsible for maintaining safety and protection against accidents. This person shall be qualified for this responsibility and shall have the authority to issue instructions and take protective measures to prevent accidents. Throughout the execution of the Works, the Contractor shall provide whatever is required by this person to exercise this responsibility and authority.
- 6.7.3 The Contractor shall send, to the Engineer, details of any accident as soon as practicable after its occurrence. The Contractor shall maintain records and make reports concerning health, safety and welfare of persons, and damage to property, as the Architect may reasonably require.
- 6.7.4 The Contractor shall conduct an awareness programme on HIV and other sexually transmitted diseases via an approved service provider and shall undertake such other measures taken to reduce the risk of the transfer of these diseases between and among the Contractor's Personnel and the local community, to promote early diagnosis and to assist affected individuals.

68 Contractor's Superintendence

68.1 Throughout the execution of the Works, and as long thereafter as is necessary to fulfil the Contractor's obligations, the Contractor shall provide all necessary superintendence to plan, arrange, direct, manage, inspect and test the work.

6.8.2 Superintendence shall be given by a sufficient number of persons having adequate knowledge of the language for communications (defined in Sub-Clause 1.4 [Law and Language]) and of the operations to be carried out (including the methods and techniques required, the hazards likely to be encountered and methods of preventing accidents), for the satisfactory and safe execution of the Works.

69 Contractor's Personnel

- 69.1 The Contractor's Personnel shall be appropriately qualified, skilled and experienced in their respective trades or occupations. The Contractors Key personnel shall be named in the Special Conditions of Contract. The Architect may require the Contractor to remove (or cause to be removed) any person employed on the Site or Works, including the Contractor's Representative if applicable, who:
 - a) Persists in any misconduct or lack of care,
 - b) Carries out duties in competently or negligently,
 - c) fails to conform with any provisions of the Contract,
 - d) persists in any conduct which is prejudicial to safety, health, or the protection of the environment, or
 - e) based on reasonable evidence, is determined to have engaged in Fraud and Corruption during the execution of the Works.
- 692 If appropriate, the Contractor shall then appoint (or cause to be appointed) a suitable replacement person.

6.10 Records of Contractor's Personnel and Equipment

The Contractor shall submit, to the Engineer, details showing the number of each class of Contractor's Personnel and of each type of Contractor's Equipment on the Site. Details shall be submitted each calendar month, in a form approved by the Engineer, until the Contractor has completed all work which is known to be outstanding at the completion date stated in the Taking-Over Certificate for the Works.

6.11 Disorderly Conduct

The Contractor shall at all times take all reasonable precautions to prevent any unlawful, riotous or disorderly conduct by or amongst the Contractor's Personnel, and to preserve peace and protection of persons and property on and near the Site.

6.12 Foreign Personnel

- 6.12.1 The Contractor shall not employ foreign personnel unless the contractor demonstrates that there are no Kenyans with the required skills.
- 6.122 The Contractor shall be responsible for the return of any foreign personnel to the place where they were recruited or to their domicile. In the event of the death in Kenya of any of these personnel or members of their families, the Contractor shall similarly be responsible for making the appropriate arrangements for their return or burial.

6.13 Supply of Water

The Contractor shall, having regard to local conditions, provide on the Site an adequate supply of drinking and other water for the use of the Contractor's Personnel.

6.14 Measures against Insect and Pest Nuisance

The Contractor shall at all times take the necessary precautions to protect the Contractor's Personnel employed on the Site from insect and pest nuisance, and to reduce the danger to their health. The Contractor shall comply with all the regulations of the local health authorities, including use of appropriate insecticide.

6.15 Alcoholic Liquor or Drugs

The Contractor shall not, otherwise than in accordance with the Laws of Kenya, onsite, import, sell, give, barter or otherwise dispose of any alcoholic liquor or drugs, or permit or allow importation, sale, gift, barter or disposal thereof by Contractor's Personnel.

6.16 Prohibition of Forced or Compulsory Labour

The Contractor shall not employ forced labor, which consists of any work or service, not voluntarily performed, that is exacted from an individual under threat of force or penalty, and includes any kind of

involuntary or compulsory labor, such as indentured labor, bonded labor or similar labor-contracting arrangements.

6.17 Prohibition of Harmful Child Labor

The Contractor shall not employ children in a manner that is economically exploitative, or is likely to be hazardous, or to interfere with, the child's education, or to be harmful to the child's health or physical, mental, spiritual, moral, or social development. Where the relevant labour laws of Kenya have provisions for employment of minors, the Contractor shall follow those laws applicable to the Contractor. Children below the age of 18 years shall not be employed in dangerous work.

6.18 Employment Records of Workers

The Contractor shall keep complete and accurate records of the employment of labour at the Site. The records shall include the names, ages, genders, hours worked and wages paid to all workers. These records shall be summarized on a monthly basis and submitted to the Engineer. These records shall be included in the details to be submitted by the Contractor under Sub-Clause 6.10 [Records of Contractor's Personnel and Equipment].

6.19 Workers' Organizations

The Contractor shall comply with the relevant labor laws that recognize workers' rights to form and to join workers' organizations of their choosing without interference.

620 Non-Discrimination and Equal Opportunity

The Contractor shall base the labour employment on the principle of equal opportunity and fair treatment and shall not discriminate with respect to aspects of the employment relationship, including recruitment and hiring, compensation (including wages and benefits), working conditions and terms of employment, access to training, promotion, termination of employ mentor retirement, and discipline.

7. PLANT, MATERIALS AND WORKMANSHIP

7.1 Manner of Execution

The Contractor shall carry out the manufacture/assemble of plant, the production and manufacture of Materials, and all other execution of the Works:

- a) In the manner (if any) specified in the Contract,
- b) in a proper workman like and careful manner, in accordance with recognized good practice, and
- c) with properly equipped facilities and non-hazardous Materials, except as otherwise specified in the Contract.

7.2 Samples

The Contractor shall submit the following samples of Materials, and relevant information, to the Architect for consent prior to using the Material sin or for the Works:

- a) manufacturer's standard samples of Materials and samples specified in the Contract, all at the Contractor's cost, and
- b) additional samples instructed by the Architect as a Variation.

Each sample shall be labeled as to origin and intended use in the Works.

7.3 Inspection

- 73.1 The Procuring Entity's Personnel shall at all reasonable times:
 - a) Have full access to all parts of the Site and to all places from which natural Materials are being obtained, and
 - b) during production, manufacture and construction (at the Site and elsewhere), be entitled to examine, inspect, measure and test the materials and workmanship, and to check the progress of manufacture of Plant and production and manufacture of Materials.
- 732 The Contractor shall give the Procuring Entity's Personnel full opportunity to carry out these activities,

including providing access, facilities, permissions and safety equipment. No such activity shall relieve the Contractor from any obligation or responsibility.

733 The Contractor shall give notice to the Architect whenever any work is ready and before it is covered up, put out of sight, or packaged for storage or transport. The Architect shall then either carry out the examination, inspection, measurement or testing without unreasonable delay, or promptly give notice to the Contractor that the Architect does not require to do so. If the Contractor fails to give the notice, he shall, if and when required by the Engineer, uncover the work and there after reinstate and make good, all at the Contractor's cost.

7.4 Testing

- 7.4.1 This Sub-Clause shall apply to all tests specified in the Contract.
- 7.4.2 Except as otherwise specified in the Contract, the Contractor shall provide all apparatus, assistance, documents and other information, electricity, equipment, fuel, consumables, instruments, labor, materials, and suitably qualified and experienced staff, as are necessary to carry out the specified tests efficiently. The Contractor shall agree, with the Engineer, the time and place for the specified testing of any Plant, Materials and other parts of the Works.
- 7.4.3 The Architect may, under Clause 13 [Variations and Adjustments], vary the location or details of specified tests, or instruct the Contractor to carry out additional tests. If these varied or additional tests show that the tested Plant, Materials or workmanship is not in accordance with the Contract, the cost of carrying out this Variation shall be borne by the Contractor, notwithstanding other provisions of the Contract.
- 74.4 The Architect shall give the Contractor not less than 24 hours' notice of the Architect intention to attend the tests. If the Architect does not attend at the time and place agreed, the Contractor may proceed with the tests, unless otherwise instructed by the Engineer, and the tests shall then be deemed to have been made in the Architect presence.
- 7.4.5 If the Contractor suffers delay and/ or incurs Cost from complying with these instructions or as a result of a delay for which the Procuring Entity is responsible, the Contractor shall give notice to the Architect and shall be entitled subject to Sub-Clause 20.1 [Contractor's Claims] to:
 - a) an extension of time for any such delay, if completion is or will be delayed, under Sub-Clause 8.4 [Extension of Time for Completion], and
 - b) payment of any such Cost-plus profit, which shall be included in the Contract Price.
- 7.4.6 After receiving this notice, the Architect shall proceed in accordance with Sub-Clause 3.5 [Determinations] to agree or determine these matters.
- 7.4.7 The Contractor shall promptly forward to the Architect duly certified reports of the tests. When the specified tests have been passed, the Architect shall endorse the Contractor's test certificate, or issue a certificate to him, to that effect. If the Architect has not attended the tests, he shall be deemed to have accepted the readings as accurate.

75 Rejection

- 75.1 If, as a result of an examination, inspection, measurement or testing, any Plant, Materials or workmanship is found to be defective or otherwise not in accordance with the Contract, the Architect may reject the Plant, Materials or workmanship by giving notice to the Contractor, with reasons. The Contractor shall then promptly make good the defect and ensure that the rejected item complies with the Contract.
- 752 If the Architect requires this Plant, Materials or workmanship to be retested, the tests shall be repeated under the same terms and conditions. If the rejection and retesting cause the Procuring Entity to incur additional costs, the Contractor shall subject to Sub-Clause 2.5 [Procuring Entity's Claims] pay these costs to the Procuring Entity.

7.6 Remedial Work

- 7.6.1 Notwithstanding any previous test or certification, the Architect may instruct the Contractor to:
 - a) Remove from the Site and replace any Plant or Materials which is not in accordance with the Contract,
 - b) remove and re-execute any other work which is not in accordance with the Contract, and
 - c) execute any work which is urgently required for the safety of the Works, whether because of an accident, unforeseen able event or otherwise.

- 7.62 The Contractor shall comply with the instruction within a reasonable time, which shall be the time (if any) specified in the instruction, or immediately if urgency is specified under sub-paragraph (c).
- 7.63 If the Contractor fails to comply with the instruction, the Procuring Entity shall be entitled to employ and pay other persons to carry out the work. Except to the extent that the Contractor would have been entitled to payment for the work, the Contractor shall subject to Sub-Clause 2.5 [Procuring Entity's Claims] pay to the Procuring Entity all costs arising from this failure.
- 7.64 If the contractor repeatedly delivers defective work, the Procuring Entity may consider termination in accordance with Clause 15.

7.7 Ownership of Plant and Materials

Except as otherwise provided in the Contract, each item of Plant and Materials shall become the property of the Procuring Entity at whichever is the earlier of the following times, free from liens and other encumbrances:

- a) When it is incorporated in the Works;
- b) when the Contractor is paid the corresponding value of the Plant and Materials under Sub-Clause 8.10 [Payment for Plant and Materials in Event of Suspension].

7.8 Royalties

Unless otherwise stated in the Specification, the Contractor shall pay all royalties, rents and other payments for:

- a) Natural materials obtained from outside the Site, and
- b) The disposal of material from demolitions and excavations and of other surplus material (whether natural or man-made), except to the extent that disposal are as within the Site are specified in the Contract.

8 COMMENCEMENT, DELAYS AND SUSPENSION

81 Commencement of Works

- 8.1.1 Except as otherwise specified in the Special Conditions of Contract, the Commencement Date shall be the date at which the following precedent condition shave all been fulfilled and the Architect notification recording the agreement of both Parties on such fulfilment and instructing to commence the Work is received by the Contractor:
 - a) Signature of the Contract Agreement by both Parties, and if required, approval of the Contract by relevant authorities of Kenya;
 - b) except if otherwise specified in the Special Conditions of Contract, effective access to and possession of the Site given to the Contractor together with such permission(s) under (a) of Sub-Clause 1.13 [Compliance with Laws] as required for the commencement of the Works.
 - c) Receipt by the Contractor of the Advance Payment under Sub-Clause 14.2 [Advance Payment] provided that the corresponding bank guarantee has been delivered by the Contractor.
- 8.1.2 If the said Architect instruction is not received by the Contractor within 180 days from his receipt of the Letter of Acceptance, the Contractor shall be entitled to terminate the Contract under Sub-Clause1 6.2 [Termination by Contractor].
- 8.1.3 The Contractor shall commence the execution of the Works as soon as is reasonably practicable after the Commencement Date and shall then proceed with the Works with due expedition and without delay.

82 Time for Completion

The Contractor shall complete the whole of the Works, and each Section (if any), within the Time for Completion for the Works or Section (as the case may be), including:

- a) Achieving the passing of the Tests on Completion, and
- b) completing all work which is stated in the Contract as being required for the Works or Section to be considered to be completed for the purposes of taking-over under Sub-Clause 10.1 [Taking Over of the Works and Sections].

83 Programme

8.3.1 The Contractor shall submit a detailed time programme to the Architect within 1 4 days after receiving the

notice under Sub-Clause 8.1 [Commencement of Works]. The Contractor shall also submit a revised programme whenever the previous programme is inconsistent with actual progress or with the Contractor's obligations. Each programme shall include:

- a) The order in which the Contractor intends to carry out the Works, including the anticipated timing of each stage of design (if any), Contractor's Documents, procurement, manufacture of Plant, delivery to Site, construction, erection and testing,
- b) each of these stages for work by each nominated Subcontractor (as defined in Clause 5 [Nominated Subcontractors]),
- c) the sequence and timing of inspections and tests specified in the Contract, and
- d) a supporting report which includes:
 - i) a general description of the methods which the Contractor intends to adopt, and of the major stages, in the execution of the Works, and
 - ii) details showing the Contractor's reasonable estimate of the number of each class of Contractor's Personnel and of each type of Contractor's Equipment, required on the Site for each major stage.
- 8.3.2 Unless the Engineer, within 14 days after receiving a programme, gives notice to the Contractor stating the extent to which it does not comply with the Contract, the Contractor shall proceed in accordance with the programme, subject to his other obligations under the Contract. The Procuring Entity's Personnel shall be entitled to rely upon the programme when planning their activities.
- 8.3.3 The Contractor shall promptly give notice to the Architect of specific probable future events or circumstances which may adversely affect the work, increase the Contract Price or delay the execution of the Works.
- 834 If, at any time, the Architect gives notice to the Contractor that a programme fails (to the extent stated) to comply with the Contractor to be consistent with actual progress and the Contractor's stated intentions, the Contractor shall submit a revised programme to the Architect in accordance with this Sub-Clause.

8.4 Extension of Time for Completion

- 84.1 The Contractor shall be entitled subject to Sub-Clause 20.1 [Contractor's Claims] to an extension of the Time for Completion if and to the extent that completion for the purposes of Sub-Clause 10.1 [Taking Over of the Works and Sections] is or will be delayed by any of the following causes:
 - a) a Variation (unless an adjustment to the Time for Completion has been agreed under Sub-Clause 13.3 [Variation Procedure]) or other substantial change in the quantity of an item of work included in the Contract,
 - b) a cause of delay giving an entitlement to extension of time under a Sub-Clause of these Conditions,
 - c) exceptionally adverse climatic conditions,
 - d) Unforeseeable shortages in the availability of personnel or Goods caused by epidemic or governmental actions, or
 - e) any delay, impediment or prevention caused by or attributable to the Procuring Entity, the Procuring Entity's Personnel, or the Procuring Entity's other contractors.
- 842 If the Contractor considers itself to be entitled to an extension of the Time for Completion, the Contractor shall give notice to the Architect in accordance with Sub-Clause 20.1 [Contractor's Claims]. When determining each extension of time under Sub-Clause 20.1, the Architect shall review previous determinations and may increase, but shall not decrease, the total extension of time.

8.5 Delays Caused by Authorities

If the following conditions apply, namely:

- a) The Contractor has diligently followed the procedures laid down by the relevant legally constituted public authorities in Kenya,
- b) These authorities delay or disrupt the Contractor's work, and
- c) the delay or disruption was Unforeseeable, then this delay or disruption will be considered as a cause of delay under sub-paragraph (b) of Sub-Clause 8.4 [Extension of Time for Completion].

8.6 Rate of Progress

8.6.1 If, at anytime:

- a) Actual progress is too slow to complete within the Time for Completion, and/or
- b) Progress has fallen (or will fall) behind the current programme under Sub-Clause 8.3 [Programme], other than as a result of a cause listed in Sub-Clause 8.4 [Extension of Time for Completion], then the Architect may instruct the Contractor to submit, under Sub-Clause 8.3 [Programme], a revised programme and supporting report describing the revised methods which the Contractor proposes to adopt in order to expedite progress and complete within the Time for Completion.
- 862 Unless the Architect notifies otherwise, the Contractor shall adopt these revised methods, which may require increases in the working hours and/or in the numbers of Contractor's Personnel and/or Goods, at the risk and cost of the Contractor. If these revised methods cause the Procuring Entity to incur additional costs, the Contractor shall subject to notice under Sub-Clause 2.5 [Procuring Entity's Claims] pay these costs to the Procuring Entity, in addition to delay damages (if any) under Sub-Clause 8.7 below.
- 863 Additional costs of revised methods including acceleration measures, instructed by the Architect to reduce delays resulting from causes listed under Sub-Clause 8.4 [Extension of Time for Completion] shall be paid by the Procuring Entity, without generating, however, any other additional payment benefit to the Contractor.

8.7 Delay Damages

- 87.1 If the Contractor fails to comply with Sub-Clause 8.2 [Time for Completion], the Contractor shall subject to notice under Sub-Clause 2.5 [Procuring Entity's Claims] pay delay damages to the Procuring Entity for this default. These delay damages shall be the sum stated in the **Special Conditions of Contract**, which shall be paid for everyday which shall elapse between the relevant Time for Completion and the date stated in the taking-Over Certificate. However, the total amount due under this Sub-Clause shall not exceed the maximum amount of delay damages (if any) stated in the Special Conditions of Contract.
- 872 These delay damages shall be the only damages due from the Contractor for such default, other than in the event of termination under Sub-Clause 15.2 [Termination by Procuring Entity] prior to completion of the Works. These damages shall not relieve the Contractor from his obligation to complete the Works, or from any other duties, obligations or responsibilities which he may have under the Contract.

8.8 Suspension of Work

- 881 The Architect may at any time instruct the Contractor to suspend progress of part or all of the Works. During such suspension, the Contractor shall protect, store and secure such part or the Works against any deterioration, loss or damage.
- 882 The Architect may also notify the cause for the suspension. If and to the extent that the cause is notified and is the responsibility of the Contractor, the following Sub-Clauses 8.9, 8.10 and 8.11 shall not apply.

8.9 Consequences of Suspension

- 89.1 If the Contractor suffers delay and/or incurs Cost from complying with the Architect instructions under Sub-Clause 8.8 [Suspension of Work] and/or from resuming the work, the Contractor shall give notice to the Architect and shall be entitled subject to Sub-Clause 20.1 [Contractor's Claims] to:
 - a) an extension of time for any such delay, if completion is or will be delayed, under Sub-Clause 8.4 [Extension of Time for Completion], and
 - b) Payment of any such Cost, which shall be included in the Contract Price.
- 892 After receiving this notice, the Architect shall proceed in accordance with Sub-Clause3.5 [Determinations] to agree or determine these matters.
- 893 The Contractor shall not be entitled to an extension of time for, or to payment of the Cost incurred in, making good the consequences of the Contractor's faulty design, workmanship or materials, or of the Contractor's failure to protect, store or secure in accordance with Sub-Clause 8.8 [Suspension of Work].

8.10 Payment for Plant and Materials in Event of Suspension

The Contractor shall be entitled to payment of the value (as at the date of suspension) of Plant and/ or



Materials which have not been delivered to Site, if:

- a) The work on Plant or delivery of Plant and/ or Materials has been suspended for more than 30 days, and
- b) the Contractor has marked the Plant and/or Materials as the Procuring Entity's property in accordance with the Architect instructions.

8.11 Prolonged Suspension

If the suspension under Sub-Clause 8.8 [Suspension of Work] has continued for more than 84 days, the Contractor may request the Architect permission to proceed. If the Architect does not give permission within 30 days after being requested to do so, the Contractor may, by giving notice to the Engineer, treat the suspension as an omission under Clause 13 [Variations and Adjustments] of the affected part of the Works. If the suspension affects the whole of the Works, the Contractor may give notice of termination under Sub-Clause 16.2 [Termination by Contractor].

8.12 Resumption of Work

After the permission or instruction to proceed is given, the Contractor and the Architect shall jointly examine the Works and the Plant and Materials affected by the suspension. The Contractor shall make good any deterioration or defect in or loss of the Works or Plant or Materials, which has occurred during the suspension after receiving from the Architect an instruction to this effect under Clause 13 [Variations and Adjustments].

9. TESTS ON COMPLETION

9.1 Contractor's Obligations

- 9.1.1 The Contractor shall carry out the Tests on Completion in accordance with this Clause and Sub-Clause 7.4 [Testing], after providing the documents in accordance with sub-paragraph (d) of Sub-Clause 4.1 [Contractor's General Obligations].
- 9.1.2 The Contractor shall give to the Architect not less than 21 days' notice of the date after which the Contractor will be ready to carry out each of the Tests on Completion. Unless otherwise agreed, Tests on Completion shall be carried out within 14 days after this date, on such day or days as the Architect shall instruct.
- 9.1.3 In considering the results of the Tests on Completion, the Architect shall make allowances for the effect of any use of the Works by the Procuring Entity on the performance or other characteristics of the Works. As soon as the Works, or a Section, have passed any Tests on Completion, the Contractor shall submit a certified report of the results of these Tests to the Engineer.

9.2 Delayed Tests

- 92.1 If the Tests on Completion are being unduly delayed by the Procuring Entity, Sub-Clause 7.4 [Testing] (fifth paragraph) and/ or Sub-Clause 10.3 [Interference with Tests on Completion] shall be applicable.
- 9.22 If the Tests on Completion are being unduly delayed by the Contractor, the Architect may by notice require the Contractor to carry out the Tests within 21 days after receiving the notice. The Contractor shall carry out the Tests on such day or days within that period as the Contractor may fix and of which he shall give notice to the Engineer.
- 923 If the Contractor fails to carry out the Tests on Completion within the period of 21 days, the Procuring Entity's Personnel may proceed with the Test sat the risk and cost of the Contractor. The Tests on Completion shall then be deemed to have been carried out in the presence of the Contractor and the results of the Tests shall be accepted as accurate.

93 Retesting of related works

If the Works, or a Section, fail to pass the Tests on Completion, Sub-Clause 7.5 [Rejection] shall apply, and the Architect or the Contractor may require the failed Tests, and Tests on Completion on any related work, to be repeated under the same terms and conditions.

94 Failure to Pass Tests on Completion

9.4.1 If the Works, or a Section, fail to pass the Tests on Completion repeated under Sub-Clause 9.3 [Retesting], the Architect shall be entitled to:

- a) Order further repetition of Tests on Completion under Sub-Clause 9.3; or
- b) if the failure deprives the Procuring Entity of substantially the whole benefit of the Works or Section, reject the Works or Section (as the case may be), in which event the Procuring Entity shall have the same remedies as are provided in sub-paragraph (c) of Sub-Clause1 1.4 [Failure to Remedy Defects].

10. PROCURING ENTITY'S TAKING OVER

10.1 Taking Over of the Works and Sections

- 10.1.1 Except as stated in Sub-Clause 9.4 [Failure to Pass Tests on Completion], the Works shall be taken over by the Procuring Entity when (i) the Works have been completed in accordance with the Contract, including the matters described in Sub-Clause 8.2 [Time for Completion] and except as allowed in sub-paragraph (a) below, and (ii) a Taking-Over Certificate for the Works has been issued, or is deemed to have been issued in accordance with this Sub-Clause.
- 10.12 The Contractor may apply by notice to the Architect for a Taking-Over Certificate not earlier than 14 days before the Works will, in the Contractor's opinion, be complete and ready for taking over. If the Works are divided into Sections, the Contract or may similarly apply for a Taking-Over Certificate for each Section.
- 10.13 The Architect shall, within 30 days after receiving the Contractor's application:
 - a) Issue the Taking-Over Certificate to the Contract or, stating the date on which the Works or Section were completed in accordance with the Contract, except for any minor outstanding work and defects which will not substantially affect the use of the Works or Section for their intended purpose (either until or whilst this work is completed and these defects are remedied); or
 - b) reject the application, giving reasons and specifying the work required to be done by the Contractor to enable the Taking-Over Certificate to be issued. The Contractor shall then complete this work before issuing a further notice under this Sub-Clause.
- 10.14 If the Architect fails either to issue the Taking-Over Certificate or to reject the Contractor's application within the period of 30 days, and if the Works or Section (as the case may be) are substantially in accordance with the Contract, the Taking-Over Certificate shall be deemed to have been issued on the last day of that period.

10.2 Taking Over of Parts of the Works

- 102.1 The Architect may, at the sole discretion of the Procuring Entity, issue a Taking-Over Certificate for any part of the Permanent Works.
- 1022 The Procuring Entity shall not use any part of the Works (other than as a temporary measure which is either specified in the Contract or agreed by both Parties) unless and until the Architect has issued a Taking-Over Certificate for this part. However, if the Procuring Entity does use any part of the Works before the Taking-Over Certificate is issued:
 - a) The part which is used shall be deemed to have been taken over as from the date on which it is used,
 - b) the Contractor shall cease to be liable for the care of such part as from this date, when responsibility shall pass to the Procuring Entity, and
 - c) if requested by the Contractor, the Architect shall issue a Taking-Over Certificate for this part.
- 1023 After the Architect has issued a Taking-Over Certificate for a part of the Works, the Contractor shall be given the earliest opportunity to take such steps as may be necessary to carry out any outstanding Tests on Completion. The Contractor shall carry out these Tests on Completion as soon as practicable before the expiry date of the relevant Defects Notification Period.
- 1024 If the Contractor incurs Cost as a result of the Procuring Entity taking over and/or using a part of the Works, other than such use as is specified in the Contractor agreed by the Contractor, the Contractor shall (i) give notice to the Architect and (ii) be entitled subject to Sub-Clause 20.1 [Contractor's Claims] to payment of any such accrued costs, which shall be included in the Contract Price. After receiving this notice, the Architect shall proceed in accordance with Sub-Clause 3.5 [Determinations] to agree or determine this accrued cost.
- 1025 If a Taking-Over Certificate has been issued for a part of the Works (other than a Section), the delay damages thereafter for completion of the remainder of the Works shall be reduced. Similarly, the delay damages for the remainder of the Section (if any) in which this part is included shall also be reduced. For any period of delay after the date stated in this Taking-Over Certificate, the proportional reduction in these delay damages shall be calculated as the proportion which the value of the part so certified bears to the value of the Works or Section (as the case may be) as a whole. The Architect shall proceed in accordance with Sub-Clause 3.5 [Determinations] to agree or determine these proportions. The provisions of this paragraph shall only apply

to the daily rate of delay damages under Sub-Clause 8.7 [Delay Damages] and shall not affect the maximum amount of these damages.

10.3 Interference with Tests on Completion

- 103.1 If the Contractor is prevented, for more than 14 days, from carrying out the Tests on Completion by a cause for which the Procuring Entity is responsible, the Procuring Entity shall be deemed to have taken over the Works or Section (as the case may be) on the date when the Tests on Completion would otherwise have been completed.
- 1032 The Architect shall then issue a Taking-Over Certificate accordingly, and the Contractor shall carry out the Tests on Completion as soon as practicable, before the expiry date of the Defects Notification Period. The Architect shall require the Tests on Completion to be carried out by giving 14 days' notice and in accordance with the relevant provisions of the Contract.
- 1033 If the Contractor suffers delay and/or incurs Cost as a result of this delay in carrying out the Tests on Completion, the Contractor shall give notice to the Architect and shall be entitled subject to Sub-Clause 20.1 [Contractor's Claims] to:
 - a) an extension of time for any such delay, if completion is or will be delayed, under Sub-Clause 8.4 [Extension of Time for Completion], and
 - b) payment of any such accrued costs, which shall be included in the Contract Price.
- 1034 After receiving this notice, the Architect shall proceed in accordance with Sub-Clause 3.5 [Determinations] to agree or determine these matters.

10.4 Surfaces Requiring Reinstatement

Except as otherwise stated in a Taking-Over Certificate, a certificate for a Section or part of the Works shall not be deemed to certify completion of any ground or other surfaces requiring reinstatement.

11. DEFECTS LIABILITY

11.1 Completion of Outstanding Work and Remedying Defects

- 11.1.1 In order that the Works and Contractor's Documents, and each Section, shall be in the condition required by the Contract (fair wear and tear excepted) by the expiry date of the relevant Defects Notification Period or as soon as practicable thereafter, the Contractor shall:
 - a) complete any work which is outstanding on the date stated in a Taking-Over Certificate, within such reasonable time as is instructed by the Engineer, and
 - b) execute all work required to remedy defects or damage, as may be notified by (or on behalf of) the Procuring Entity on or before the expiry date of the Defects Notification Period for the Works or Section (as the case may be).
- 11.12 If a defect appears or damage occurs, the Contractor shall be notified accordingly by the Engineer.

112 Cost of Remedying Defects

- 112.1 All work referred to in sub-paragraph (b) of Sub-Clause 11.1 [Completion of Outstanding Work and Remedying Defects] shall be executed at the risk and cost of the Contractor, if and to the extent that the work is attributable to:
 - a) Any design for which the Contractor is responsible,
 - b) Plant, Materials or workmanship not being in accordance with the Contract, or
 - c) Failure by the Contractor to comply with any other obligation.
- 11.22 If and to the extent that such work is attributable to any other cause, the Contractor shall be notified promptly by (or on behalf of) the Procuring Entity, and Sub-Clause 13.3 [Variation Procedure] shall apply.

11.3 Extension of Defects Notification Period

113.1 The Procuring Entity shall be entitled subject to Sub-Clause 2.5 [Procuring Entity's Claims] to an extension of the Defects Notification Period for the Works or a Section if and to the extent that the Works, Section or a major item of Plant (as the case may be, and after taking over) cannot be used for the purposes for which they

are intended by reason of a defect or by reason of damage attributable to the Contractor. However, a Defects Notification Period shall not be extended by more than two years.

11.32 If delivery and/ or erection of Plant and/ or Materials was suspended under Sub-Clause 8.8 [Suspension of Work] or Sub-Clause 16.1 [Contractor's Entitlement to Suspend Work], the Contractor's obligations under this Clause shall not apply to any defects or damage occurring more than two years after the Defects Notification Period for the Plant and/ or Materials would otherwise have expired.

11*A* Failure to Remedy Defects

- 114.1 If the Contractor fails to remedy any defect or damage within a reasonable time, a date may be fixed by the Engineer, on or by which the defect or damage is to be remedied. The Contractor shall be given reasonable notice of this date.
- 11.42 If the Contractor fails to remedy the defect or damage by this notified date and this remedial work was to be executed at the cost of the Contractor under Sub-Clause 11.2[Cost of Remedying Defects], the Procuring Entity may (at his option):
 - (a) Carry out the work itself or by others, in a reasonable manner and at the Contractor's cost, but the Contractor shall have no responsibility for this work; and the Contractor shall subject to Sub-Clause 2.5 [Procuring Entity's Claims] pay to the Procuring Entity the costs reasonably incurred by the Procuring Entity in remedying the defect or damage;
 - (b) Require the Architect to agree or determine a reasonable reduction in the Contract Price in accordance with Sub-Clause 3.5 [Determinations]; or
 - (c) if the defect or damage deprives the Procuring Entity of substantially the whole benefit of the Works or any major part of the Works, terminate the Contract as a whole, or in respect of such major part which cannot be put to the intended use. Without prejudice to any other rights, under the Contractor otherwise, the Procuring Entity shall then be entitled to recover all sums paid for the Works or for such part (as the case may be), plus financing costs and the cost of dismantling the same, clearing the Site and returning Plant and Materials to the Contractor.

115 Removal of Defective Work

If the defector damage cannot be remedied expeditiously on the Site and the Procuring Entity gives consent, the Contractor may remove from the Site for the purposes of repair such items of Plant as are defective or damaged. This consent may require the Contractor to increase the amount of the Performance Security by the full replacement cost of these items, or to provide other appropriate security.

11.6 Further Tests

- 11.6.1 If the work of remedying of any defector damage may affect the performance of the Works, the Architect may require the repetition of any of the tests described in the Contract. The requirement shall be made by notice within 14 days after the defect or damage is remedied.
- 11.62 These tests shall be carried out in accordance with the terms applicable to the previous tests, except that they shall be carried out at the risk and cost of the Party liable, under Sub-Clause 11.2 [Cost of Remedying Defects], for the cost of the remedial work.

11.7 Right of Access

Until the Completion Certificate has been issued, the Contractor shall have such right of access to the Works as is reasonably required in order to comply with this Clause, except as may be inconsistent with the Procuring Entity's reasonable security restrictions.

118 Contractor to Search

The Contractor shall, if required by the Engineer, search for the cause of any defect on parts of the works that have already accepted, under the direction of the Engineer. Unless the defect is to be remedied at the cost of the Contractor under Sub-Clause 11.2 [Cost of Remedying Defects], the Cost of the search plus profit shall be agreed or determined by the Architect in accordance with Sub-Clause 3.5 [Determinations] and shall be included in the Contract Price.

119 Completion Certificate

119.1 Performance of the Contractor's obligations shall not be considered to have been completed until the Architect has issued the Completion Certificate to the Contractor, stating the date on which the Contractor completed

his obligations under the Contract.

- 11.92 The Architect shall issue the Completion Certificate within 30days after the latest of the expiry dates of the Defects Liability Period, or as soon thereafter as the Contractor has supplied all the Contractor's Documents and completed and tested all the Works, including remedying any defects. A copy of the Completion Certificate shall be issued to the Procuring Entity.
- 1193 Only the Completion Certificate shall be deemed to constitute acceptance of the Works.

11.10 Unfulfilled Obligations

After the Completion Certificate has been issued, each Party shall remain liable for the fulfilment of any obligation which remains unperformed at that time. For the purposes of determining the nature and extent of unperformed obligations, the Contract shall be deemed to remain in force.

11.11 Clearance of Site

- 11.11.1 Upon receiving the Completion Certificate, the Contractor shall remove any remaining Contractor's Equipment, surplus material, wreckage, rubbish and Temporary Works from the Site.
- 11.112 If all these items have not been removed within 30 days after receipt by the Contractor of the Completion Certificate, the Procuring Entity may sell or otherwise dispose of any remaining items. The Procuring Entity shall be entitled to be paid the costs incurred in connection with, or attributable to, such sale or disposal and restoring the Site.
- 11.113 Any balance of the moneys from the sale shall be paid to the Contractor. If these moneys are less than the Procuring Entity's costs, the Contractor shall pay the outstanding balance to the Procuring Entity.

12. MEASUREMENT AN DEVALUATION

12.1 Works to be Measured

- 12.1.1 The Works shall be measured, and valued for payment, in accordance with this Clause. The Contractor shall show in each application under Sub-Clauses 14.3 [Application for Interim Payment Certificates], 14.10 [Statement on Completion] and 14.11 [Application for Final Payment Certificate] the quantities and other particulars detailing the amounts which he considers to be entitled under the Contract.
- 12.12 Whenever the Architect requires any part of the Works to be measured, reasonable notice shall be given to the Contractor's Representative, who shall:
 - a) promptly either attend or send another qualified representative to assist the Architect in making the measurement, and
 - b) supply any particulars requested by the Engineer.
- 12.13 If the Contractor fails to attend or send a representative, the measurement made by the Architect shall be accepted as accurate.
- 12.1.4 Except as otherwise stated in the Contract, wherever any Permanent Works are to be measured from records, these shall be prepared by the Engineer. The Contractor shall, as and when requested, attend to examine and agree the records with the Engineer, and shall sign the same when agreed. If the Contractor does not attend, the records shall be accepted as accurate.
- 12.15 If the Contractor examines and disagrees the records, and/ or does not sign them as agreed, then the Contractor shall give notice to the Architect of the respects in which the records are asserted to be inaccurate. After receiving this notice, the Architect shall review the records and either confirm or vary them and certify the payment of the undisputed part. If the Contractor does not so give notice to the Architect within 14 days after being requested to examine the records, they shall be accepted as accurate.

12.2 Method of Measurement

Except as otherwise stated in the Contract:

- a) Measurement shall be made of the net actual quantity of each item of the Permanent Works, and
- b) the method of measurement shall be in accordance with the Bill of Quantities or other applicable Schedules.

123 Evaluation

- 123.1 Except as otherwise stated in the Contract, the Architect shall proceed in accordance with Sub-Clause 3.5 [Determinations] to agree or determine the value of work done by evaluating each item of work, applying the measurement agreed or determined in accordance with the above Sub-Clauses 12.1 and 12.2 and the appropriate rate or price for the item.
- 1232 For each item of work, the appropriate rate or price for the item shall be the rate or price specified for such item in the Contractor, if there is no such item, specified for similar work.
- 1233 Any item of work included in the Bill of Quantities for which no rate or price was specified shall be considered as included in other rates and prices in the Bill of Quantities and will not be paid for separately.
- 1234 However, for a new item of work, a new rate or price shall be appropriate for such item of work if:
 - a) The work is instructed under Clause13 [Variations and Adjustments],
 - b) no rate or price is specified in the Contract for this item, and
 - c) no specified rate or price is appropriate because the item of work is not of similar character, or is not executed under similar conditions, as any item in the Contract.
- 1235 Each new rate or price shall be derived from any relevant rates or prices in the Contract. If no rates or prices are relevant for the new item of work, it shall be derived from the reasonable Cost of executing such work, prevailing market rates, together with profit, taking account of any other relevant matters.
- 123.6 Until such time as an appropriate rate or price is agreed or determined, the Architect shall determine a provisional rate or price for the purposes of Interim Payment Certificates as soon as the concerned work commences.
- 123.7 Where the contract price is different from the corrected tender price, in order to ensure the contractor is not paid less or more relative to the contract price (*which would be the tender price*), payment valuation certificates and variation orders on omissions and additions valued based on rates in the Bill of Quantities or schedule of rates in the Tender, will be adjusted by a <u>plus or minus</u> percentage. The percentage already worked out during tender evaluation is worked out as follows: (*corrected tender price– tender price)/ tender price X 100*.

124 Omissions

Whenever the omission of any work forms part (or all) of a Variation, the value of which has not been agreed, if:

- a) The Contractor will incur (or has incurred) cost which, if the work had not been omitted, would have been deemed to be covered by a sum forming part of the Accepted Contract Amount;
- b) The omission of the work will result (or has resulted) in this sum not forming part of the Contract Price; and
- c) this cost is not deemed to be included in the evaluation of any substituted work; then the Contractor shall give notice to the Architect accordingly, with supporting particulars. Upon receiving this notice, the Architect shall proceed in accordance with Sub-Clause 3.5 [Determinations] to agree or determine this cost, which shall be included in the Contract Price.

13. VARIATIONS AND ADJUSTMENTS

13.1 Right to Vary

- 13.1.1 Variations may be initiated by the Architect at any time prior to issuing the Taking-Over Certificate for the Works, either by an instruction or by a request for the Contractor to submit a proposal. No Variation instructed by the Architect under this Clause shall in any way vitiate or in validate the Contract.
- 13.12 The Contractor shall execute and be bound by each Variation, unless the Contractor promptly gives notice to the Architect stating (with supporting particulars) that (i) the Contractor cannot readily obtain the Goods required for the Variation, or (ii) such Variation triggers a substantial change in the sequence or progress of the Works. Upon receiving this notice, the Architect shall cancel, confirm or vary the instruction.

13.1.3 Each Variation may include:

- a) changes to the quantities of any item of work included in the Contract (however, such changes do not necessarily constitute a Variation),
- b) changes to the quality and other characteristics of any item of work,
- c) changes to the levels, positions and/ or dimensions of any part of the Works,



- d) omission of any work unless it is to be carried out by others,
- e) any additional work, Plant, Materials or services necessary for the Permanent Works, including any associated Tests on Completion, boreholes and other testing and exploratory work, or
- f) changes to the sequence or timing of the execution of the Works.
- 13.14 The Contractor shall not make any alteration and/or modification of the Permanent Works, unless and until the Architect instructs after obtaining approval of the Procuring Entity.

132. Variation Order Procedure

- 1321 Prior to any Variation Order under Sub-Clause 13.1.4 the Architect shall notify the Contractor of the nature and form of such variation. As soon as possible after having received such notice, the Contractor shall submit to the Engineer:
 - a) A description of work, if any, to be performed and a programme for its execution, and
 - b) the Contractor's proposals for any necessary modifications to the Programme according to Sub-Clause 8.3 or to any of the Contractor's obligations under the Contract, and
 - c) the Contractor's proposals for adjustment to the Contract Price.

Following the receipt of the Contractor's submission the Architect shall, after due consultation with the Employer and the Contractor, decide as soon as possible whether or not the variation shall be carried out. If the Architect decides that the variation shall be carried out, he shall issue a Variation Order clearly identified as such in accordance with the Contractor's submission or as modified by agreement.

If the Architect and the Contractor are unable to agree the adjustment of the Contract Price, the provisions of Sub-Clause 13.2.2 shall apply.

1322 Disagreement on Adjustment of the Contract Price

If the Contractor and the Architecture unable to agree on the adjustment of the Contract Price, the adjustment shall be determined in accordance with the rates specified in the Bills of Quantities or Schedule of Daywork Prices. If the rates contained in the Bills of Quantities or Dayworks Prices are not directly applicable to the specific work in question, suitable rates shall be established by the Architect reflecting the level of pricing in the Dayworks Prices. Where rates are not contained in the said Prices, the amount shall be such as is in all the circumstances reasonable, reflecting a market price. Due account shall be taken of any over-or underrecovery of overheads by the Contractor in consequence of the variation. The Contractor shall also be entitled to be paid:

- a) The cost of any partial execution of the Works rendered useless by any such variation,
- b) The cost of making necessary alterations to Plant already manufactured or in the course of manufacture or of any work done that has to be altered in consequence of such a variation,
- c) any additional costs incurred by the Contractor by the disruption of the progress of the Works as detailed in the Programme, and
- d) the net effect of the Contractor's finance costs, including interest, caused by the variation.

The Architect shall on this basis determine the rates or prices to enable on-account payment to be included in certificates of payment.

1323 Contractor to Proceed

On receipt of a Variation Order, the Contractor shall forth with proceed to carry out the variation and be bound to these Conditions in so doing as if such variation was stated in the Contract. The work shall not be delayed pending the granting of an extension of the Time for Completion or an adjustment to the Contract Price under Sub-Clause31.3.

133 Value Engineering

13.3.1 The Contractor may, at any time, submit to the Architect written proposal which (in the Contractor's opinion) will, if adopted, (i) accelerate completion, (ii) reduce the cost to the Procuring Entity of executing, maintaining or operating the Works, (iii) improve the efficiency or value to the Procuring Entity of the completed Works, or

(iv) otherwise be of benefit to the Procuring Entity.

13.3.2 The proposal shall be prepared at the cost of the Contractor and shall include the items listed in Sub-Clause 13.3 [Variation Procedure].

- 132.3 If a proposal, which is approved by the Engineer, includes a change in the design of part of the Permanent Works, then unless otherwise agreed by both Parties:
 - a) The Contractor shall design this part,
 - b) sub-paragraphs (a) to (d) of Sub-Clause 4.1 [Contractor's General Obligations] shall apply, and
 - c) if this change results in a reduction in the contract value of this part, the Architect shall proceed in accordance with Sub-Clause 3.5 [Determinations] to agree or determine a fee, which shall be included in the Contract Price. This fee shall behalf (50%) of the difference between the following amounts:
 - such reduction in contract value, resulting from the change, excluding adjustments under Sub-Clause 13.8 [Adjustments for Changes in Legislation] and Sub-Clause 13.8 [Adjustments for Changes in Cost], and
 - ii) the reduction (if any) in the value to the Procuring Entity of the varied works, taking account of any improvement in quality, anticipated life or operational efficiencies.
- 13.3.4 However, if the amount established in item 13.2.3 (c) (i) is less than amount established in item 13.2.3 (c (ii), there shall not be a fee. However, if the if the amount established in item 13.2.3 (c) (i) is more than amount established in item 13.2.3 (c (ii), it shall result in a price variation to the Procuring Entity.

134 Variation Procedure for Value Engineering proposal

- 134.1 If the Architect requests a proposal, prior to instructing a Variation, the Contractor shall respond in writing as soon as practicable, either by giving reasons why he cannot comply (if this is the case) or by submitting:
 - a) A description of the proposed work to be performed and a programme for its execution,
 - b) the Contractor's proposal for any necessary modifications to the programme according to Sub-Clause 8.3 [Programme] and to the Time for Completion, and
 - c) the Contractor's proposal for evaluation of the Variation.
- 1342 The Architect shall, as soon as practicable after receiving such proposal (under Sub-Clause 13.2 [Value Project Engineering] or otherwise), respond with approval, disapproval or comments. The Contractor shall not delay any work whilst awaiting a response.
- 1343 Each instruction to execute a Variation, with any requirements for the recording of Costs, shall be issued by the Architect to the Contractor, who shall acknowledge receipt.
- 1344 Each Variation shall be evaluated in accordance with Clause 12 [Measurement and Evaluation], unless the Architect instructs or approves otherwise in accordance with this Clause.

135 Payment in Applicable Currencies

If the Contract provides for payment of the Contract Price in more than one currency, then whenever an adjustment is agreed, approved or determined as stated above, the amount payable in each of the applicable currencies shall be specified. For this purpose, reference shall be made to the actual or expected currency proportions of the Cost of the varied work, and to the proportions of various currencies specified for payment of the Contract Price.

136 Provisional Sums

- 13.6.1 Each Provisional Sum shall only be used, in whole or in part, in accordance with the Architect instructions, and the Contract Price shall be adjusted accordingly. The total sum paid to the Contractor shall include only such amounts, for the work, supplies or services to which the Provisional Sum relates, as the Architect shall have instructed. For each Provisional Sum, the Architect May instruct:
 - a) Work to be executed (including Plant, Materials or services to be supplied) by the Contractor and valued under Sub-Clause 13.3 [Variation Procedure]; and/or
 - b) Plant, Materials or services to be purchased by the Contractor, from a nominated Subcontractor (as defined in Clause 5 [Nominated Subcontractors]) or otherwise; and for which there shall be included in the Contract Price:
 - i) The actual amounts paid (or due to be paid) by the Contractor, and
 - ii) a sum for overhead charges and profit, calculated as a percentage of these actual amounts by applying the relevant percentage rate (if any) stated in the appropriate Schedule. If there is no such rate, the percentage rate stated in **the Special Conditions of Contract** shall be applied.
- 13.62 The Contractor shall, when required by the Engineer, produce quotations, invoices, vouchers and accounts or receipts in substantiation.

13.7 Dayworks

- 13.7.1 For work of a minor or incidental nature, the Architect may instruct that a Variation shall be executed on a daywork basis. The work shall then be valued in accordance with the Daywork Schedule included in the Contract, and the following procedure shall apply. If a Daywork Schedule is not included in the Contract, this Sub-Clause shall not apply.
- 13.72 Before ordering Goods for the work, the Contractor shall submit quotations to the Engineer. When applying for payment, the Contractor shall submit invoices, vouchers and accounts or receipts for any Goods.
- 13.73 Except for any items for which the Daywork Schedule specifies that payment is not due, the Contractor shall deliver each day to the Architect accurate statements induplicate which shall include the following details of the resources used in executing the previous day's work:
 - a) The names, occupations and time of Contractor's Personnel,
 - b) the identification, type and time of Contractor's Equipment and Temporary Works, and
 - c) the quantities and types of Plant and Materials used.
- 13.7.4 One copy of each statement will, if correct, or when agreed, be signed by the Architect and returned to the Contractor. The Contractor shall then submit priced statements of these resources to the Engineer, prior to their inclusion in the next Statement under Sub-Clause 14.3 [Application for Interim Payment Certificates].

138 Adjustments for Changes in Legislation

- 138.1 The Contract Price shall be adjusted to take account of any increase or decrease in Cost resulting from a change in the Laws of Kenya (including the introduction of new Laws and the repeal or modification of existing Laws) or in the judicial or official governmental interpretation of such Laws, made after the Base Date, which affect the Contractor in the performance of obligations under the Contract.
- 13.82 If the Contractor suffers (or will suffer) delay and/or incurs (or will incur) additional Cost as a result of these changes in the Laws or in such interpretations, made after the Base Date, the Contractor shall give notice to the Architect and shall be entitled subject to Sub-Clause 20.1 [Contractor's Claims] to:
 - a) an extension of time for any such delay, if completion is or will be delayed, under Sub-Clause 8.4 [Extension of Time for Completion], and
 - b) payment of any such Cost, which shall be included in the Contract Price.
- 1383 After receiving this notice, the Architect shall proceed in accordance with Sub-Clause 3.5 [Determinations] to agree or determine these matters.
- 13.84 Notwithstanding the foregoing, the Contractor shall not be entitled to an extension of time if the relevant delay has already been taken into account in the determination of a previous extension of time and such Cost shall not be separately paid if the same shall already have been taken into account in the indexing of any inputs to the table of adjustment data in accordance with the provisions of Sub-Clause 13.8 [Adjustments for Changes in Cost].

139 Adjustments for Changes in Cost

- 139.1 In this Sub-Clause, "table of adjustment data" means the completed table of adjustment data for local and foreign currencies included in the Schedules. If there is no such table of adjustment data, this Sub-Clause shall not apply.
- 1392 If this Sub-Clause applies, the amounts payable to the Contractor shall be adjusted for rises or falls in the cost of labor, Goods and other inputs to the Works, by the addition or deduction of the amounts determined by the formulae prescribed in this Sub-Clause. To the extent that full compensation for any rise or fall in Costs is not covered by the provisions of this or other Clauses, the Accepted Contract Amount shall be deemed to have included amounts to cover the contingency of other rises and falls in costs.
- 13.9.3 The adjustment to be applied to the amount otherwise payable to the Contractor, as valued in accordance with the appropriate Schedule and certified in Payment Certificates, shall be determined from formulae for each of the currencies in which the Contract Price is payable. No adjustment is to be applied to work valued on the basis of Cost or current prices. The formulae shall be of the following general type:

Price Adjustment Formula

Prices shall be adjusted for fluctuations in the cost of inputs only if **provided for in the SCC.** If so provided, the amounts certified in each payment certificate, before deducting for Advance Payment, shall be adjusted by applying the respective price adjustment factor to the payment amounts due in each currency. A separate formula of the type specified below applies:

$\mathbf{P} = \mathbf{A} + \mathbf{B} \mathbf{Im}/\mathbf{Io}$

where:

- **P** is the adjustment factor for the portion of the Contract Price payable.
- A and **B** are coefficients **specified in the SCC**, representing then on adjustable and adjustable portions, respectively, of the Contract Price payable and
- **I m** is the index prevailing at the end of the month being invoiced and **Io**c is the index prevailing 30 days before Bid opening for inputs payable.
- **NOTE:** The sum of the two coefficients A and B should be 1 (one) in the formula for each currency. Normally, both coefficients shall be the same in the formulae for all currencies, since coefficient A, for the non-adjustable portion of the payments, is a very approximate figure (usually 0.15) to take account of fixed cost elements or other nonadjustable components. The sum of the adjustments for each currency are added to the Contract Price.
- 139.4 The cost indices or reference prices stated in the table of adjustment data shall be used. If their source is in doubt, it shall be determined by the Engineer. Forth is purpose, reference shall be made to the values of the indices at stated dates (quoted in the fourth and fifth columns respectively of the table) for the purposes of clarification of the source; although these dates (and thus these values) may not correspond to the base cost indices.
- 1395 In cases where the "currency of index" is not the relevant currency of payment, each index shall be converted into the relevant currency of payment at the selling rate, established by the Central Bank of Kenya, of this relevant currency on the above date for which the index is required to be applicable.
- 139.6 Until such time as each current cost index is available, the Architect shall determine a provisional index for the issue of Interim Payment Certificates. When a current cost index is available, the adjustment shall be recalculated accordingly.
- 139.7 If the Contractor fails to complete the Works within the Time for Completion, adjustment of prices there after shall be made using either (i) each index or price applicable on the date 49 days prior to the expiry of the Time for Completion of the Works, or (ii) the current index or price, whichever is more favorable to the Procuring Entity.
- 1398 The weightings (coefficients) for each of the factors of cost stated in the table(s) of adjustment data shall only be adjusted if they have been rendered unreasonable, unbalanced or in applicable, as a result of Variations.

14. CONTRACT PRICE AND PAYMENT

14.1 The Contract Price

- 14.1.1 Unless otherwise stated in the Special Conditions:
 - a) The value of the payment certificate shall be agreed or determined under Sub-Clause 12.3 [Evaluation] and be subject to adjustments in accordance with the Contract;
 - b) the Contractor shall pay all taxes, duties and fees required to be paid by him under the Contract, and the Contract Price shall not be adjusted for any of these costs except as stated in Sub-Clause 13.7 [Adjustments for Changes in Legislation];
 - c) any quantities which may be set out in the Bill of Quantities or other Schedule are estimated quantities and are not to be taken as the actual and correct quantities:



- i) of the Works which the Contractor is required to execute, or
- ii) for the purposes of Clause12 [Measurement and Evaluation]; and
- d) the Contractor shall submit to the Engineer, within 30 days after the Commencement Date, a proposed breakdown of each lump sum price in the Schedules. The Architect may take account of the break down when preparing Payment Certificates but shall not be bound by it.
- 14.12 Notwithstanding the provisions of subparagraph (b), Contractor's Equipment, including essential spare parts there for, imported by the Contractor for the sole purpose of executing the Contract shall not be exempt from the payment of import duties and taxes upon importation.

14.2 Advance Payment

- **1421** The Procuring Entity shall make an advance payment, as an interest-free loan for mobilization and cashflow support, when the Contractor submits a guarantee in accordance with this Clause. The total advance payment, the number and timing of instalments (if more than one), and the applicable currencies and proportions, shall be as stated in the **Special Conditions of Contract**.
- 14.22 Unless and until the Procuring Entity receives this guarantee, or if the total advance payment is not stated in the Special Conditions of Contract, this Sub-Clause shall not apply.
- 1423 The Architect shall deliver to the Procuring Entity and to the Contractor an Interim Payment Certificate for the advance payment or its first instalment after receiving a Statement (under Sub-Clause 14.3 [Application for Interim Payment Certificates]) and after the Procuring Entity receives (i) the Performance Security in accordance with Sub-Clause 4.2 [Performance Security] and (ii) a guarantee in amounts and currencies equal to the advance payment. This guarantee shall be issued by a reputable bank or financial institutions elected by the Contractor and shall be in the form annexed to the Special Conditions or in another form approved by the Procuring Entity.
- 1424 The Contractor shall ensure that the guarantee is valid and enforceable until the advance payment has been repaid, but its amount shall be progressively reduced by the amount repaid by the Contractor as indicated in the Payment Certificates. If the terms of the guarantee specify its expiry date, and the advance payment has not been repaid by the date 30 days prior to the expiry date, the Contractor shall extend the validity of the guarantee until the advance payment has been repaid.
- 14.25 Unless stated otherwise in **the Special Conditions of Contract**, the advance payment shall be repaid through percentage deductions from the interim payments determined by the Architect in accordance with Sub-Clause 14.6 [Issue of Interim Payment Certificates], as follows:
 - a) Deductions shall commence in the next interim Payment Certificate following that in which the total of all certified interim payments (excluding the advance payment and deductions and repayments of retention) exceeds 30 percent (30%) of the Accepted Contract Amount less Provisional Sums; and
 - b) deductions shall be made at the amortization rate stated in the Special Conditions of Contract of the amount of each Interim Payment Certificate (excluding the advance payment and deductions for its repayments as well as deductions for retention money) in the currencies and proportions of the advance payment until such time as the advance payment has been repaid; provided that the advance payment shall be completely repaid prior to the time when 90 percent (90%) of the Accepted Contract Amount less Provisional Sums has been certified for payment.
- 1426 If the advance payment has not been repaid prior to the issue of the Taking-Over Certificate for the Works or prior to termination under Clause 15 [Termination by Procuring Entity], Clause 16 [Suspension and Termination by Contractor] or Clause 19 [Force Majeure] (as the case may be), the whole of the balance then outstanding shall immediately become due and in case of termination under Clause 15 [Termination by Procuring Entity], except for Sub-Clause 14.2.7 [Procuring Entity's Entitlement to Termination for Convenience], payable by the Contractor to the Procuring Entity.

143 Application for Interim Payment Certificates

143.1 The Contractor shall submit a Statement (in number of copies indicated in the **Special Conditions of Contract**) to the Architect after the end of each month, in a form approved by the Engineer, showing in detail

the amounts to which the Contractor considers itself to be entitled, together with supporting documents which shall include the report on the progress during this month in accordance with Sub-Clause4.21 [Progress Reports].

- 1432 The Statement shall include the following items, as applicable, which shall be expressed in the various currencies in which the Contract Price is payable, in the sequence listed:
 - a) the estimated contract value of the Works executed and the Contractor's Documents produced up to the end of the month (including Variations but excluding items described in sub-paragraphs (b) to (g) below);
 - b) any amounts to be added and deducted for changes in legislation and changes in cost, in accordance with Sub-Clause 13.7 [Adjustments for Changes in Legislation] and Sub-Clause 13.8 [Adjustments for Changes in Cost];
 - c) any amount to be deducted for retention, calculated by applying the percentage of retention stated in **the Special Conditions of Contract** to the total of the above amounts, until the amount so retained by the Procuring Entity reaches the limit of Retention Money (if any) stated **in the Special Conditions of Contract**;
 - d) any amounts to be added for the advance payment and (if more than one instalment) and to be deducted for its repayments in accordance with Sub-Clause 14.2 [Advance Payment];
 - e) any amounts to be added and deducted for Plant and Materials in accordance with Sub-Clause 14.5 [Plant and Materials intended for the Works];
 - f) any other additions or deductions which may have become due under the Contractor otherwise, including those under Clause 20 [Claims, Disputes and Arbitration]; and
 - g) the deduction of amounts certified in all previous Payment Certificates.

14.4 Schedule of Payments

- 144.1 If the Contract includes a schedule of payments specifying the instalments in which the Contract Price will be paid, then unless otherwise stated in this schedule:
 - a) The instalments quoted in this schedule of payments shall be the estimated contract values for the purposes of sub-paragraph (a) of Sub-Clause 14.3 [Application for Interim Payment Certificates];
 - b) Sub-Clause 14.5 [Plant and Materials intended for the Works] shall not apply; and
 - c) If these instalments are not defined by reference to the actual progress achieved in executing the Works, and if actual progress is found to be less or more than that on which this schedule of payments was based, then the Architect may proceed in accordance with Sub-Clause 3.5 [Determinations] to agree or determine revised instalments, which shall take account of the extent to which progress is less or more than that on which the instalments were previously based.
- 14.42 If the Contract does not include a schedule of payments, the Contractor shall submit non-binding estimates of the payments which he expects to become due during each quarterly period. The first estimate shall be submitted within 42 days after the Commencement Date. Revised estimates shall be submitted at quarterly intervals, until the Taking-Over Certificate has been issued for the Works.

14.5 Plant and Materials intended for the Works

- 145.1 If this Sub-Clause applies, Interim Payment Certificates shall include, under sub-paragraph (e) of Sub-Clause 14.3, (i) an amount for Plant and Materials which have been sent to the Site for incorporation in the Permanent Works, and (ii) a reduction when the contract value of such Plant and Materials is included as part of the Permanent Works under sub-paragraph (a) of Sub-Clause 14.3 [Application for Interim Payment Certificates].
- 1452 If the lists referred to in sub-paragraphs (b)(i) or (c)(i) below are not included in the Schedules, this Sub-Clause shall not apply.
- 1453 The Architect shall determine and certify each addition if the following conditions are satisfied:
 - a) The Contractor has:
 - i) kept satisfactory records (including the orders, receipts, Costs and use of Plant and Materials) which are available for inspection, and
 - (ii) submitted statement of the Cost of acquiring and delivering the Plant and Materials to the Site, supported by satisfactory evidence;

and either:



- b) the relevant Plant and Materials:
 - i) are those listed in the Schedules for payment when shipped,
 - ii) have been shipped to Kenya, enroute to the Site, in accordance with the Contract; and
 - iii) are described in a clean shipped bill of lading or other evidence of shipment, which has been submitted to the Architect together with evidence of payment of freight and insurance, any other documents reasonably required, and a bank guarantee in a form and issued by an entity approved by the Procuring Entity in amounts and currencies equal to the amount due under this Sub-Clause: this guarantee may be in a similar form to the form referred to in Sub-Clause14.2 [Advance Payment] and shall be valid until the Plant and Materials are properly stored on Site and protected against loss, damage or deterioration; or
- c) the relevant Plant and Materials:
 - i) are those listed in the Schedules for payment when delivered to the Site, and
 - ii) have been delivered to and are properly stored on the Site, are protected against loss, damage or deterioration and appear to be in accordance with the Contract.
- 1454 The additional amount to be certified shall be the equivalent of eighty percent (80%) of the Architect determination of the cost of the Plant and Materials (including delivery to Site), taking account of the documents mentioned in this Sub-Clause and of the contract value of the Plant and Materials.
- 1455 The currencies for this additional amount shall be the same as those in which payment will become due when the contract value is included under sub-paragraph (a) of Sub-Clause 14.3 [Application for Interim Payment Certificates]. At that time, the Payment Certificate shall include the applicable reduction which shall be equivalent to, and in the same currencies and proportions as, this additional amount for the relevant Plant and Materials.

14.6 Issue of Interim Payment Certificates

- 14.6.1 No amount will be certified or paid until the Procuring Entity has received and approved the Performance Security. Thereafter, the Architect shall, within 30 days after receiving a Statement and supporting documents, deliver to the Procuring Entity and to the Contractor an Interim Payment Certificate which shall state the amount which the Architect fairly determines to be due, with all supporting particulars for any reduction or withholding made by the Architect on the Statement if any.
- 14.62 However, prior to issuing the Taking-Over Certificate for the Works, the Architect shall not be bound to issue an Interim Payment Certificate in an amount which would (after retention and other deductions) be less than the minimum amount of Interim Payment Certificates (if any) stated **in the Special Conditions of Contract**. In this event, the Architect shall give notice to the Contractor accordingly.
- 14.63 An Interim Payment Certificate shall not be withheld for any other reason, although:
 - a) if anything supplied or work done by the Contractor is not in accordance with the Contract, the cost of rectification or replacement may be withheld until rectification or replacement has been completed; and/or
 - b) if the Contractor was or is failing to perform any work or obligation in accordance with the Contract, and had been so notified by the Engineer, the value of this work or obligation may be withheld until the work or obligation has been performed.
- 4.6.4 The Architect may in any Payment Certificate make any correction or modification that should properly be made to any previous Payment Certificate. A Payment Certificate shall not be deemed to indicate the Architect acceptance, approval, consent or satisfaction.

14.7 Payment

- 14.7.1 The Procuring Entity shall pay to the Contractor:
 - a) The advance payment shall be paid within 60 days after signing of the contract by both parties or within 60 days after receiving the documents in accordance with Sub-Clause 4.2 [Performance Security] and Sub-Clause 14.2 [Advance Payment], whichever is later;
 - b) The amount certified in each Interim Payment Certificate within 60 days after the Architect Issues Interim Payment Certificate; and
 - c) the amount certified in the Final Payment Certificate within 60 days after the Procuring Entity Issues Interim Payment Certificate; or after determination of any disputed amount shown in the Final Statement

in accordance with Sub-Clause 16.2 [Termination by Contractor].

14.7.2 Payment of the amount due in each currency shall be made into the bank account, nominated by the Contractor, in the payment country (forth is currency) specified in the Contract.

14.8 Delayed Payment

- 14.8.1 If the Contractor does not receive payment in accordance with Sub-Clause 14.7 [Payment], the Contractor shall be entitled to receive financing charges (simple interest) monthly on the amount unpaid during the period of delay. This period shall be deemed to commence on the date for payment specified in Sub-Clause 14.7 [Payment], irrespective (in the case of its sub-paragraph (b) of the date on which any Interim Payment Certificate is issued.
- 14.82 These financing charges shall be calculated at the annual rate of three percentage points above the mean rate of the Central Bank in Kenya of the currency of payment, or if not available, the inter-bank offered rate, and shall be paid in such currency.
- 14.83 The Contractor shall be entitled to this payment without formal notice and certification, and without prejudice to any other right or remedy.

14.9 Payment of Retention Money

- 14.9.1 When the Taking-Over Certificate has been issued for the Works, the first half of the Retention Money shall be certified by the Architect for payment to the Contractor. If a Taking-Over Certificate is issued for a Section or part of the Works, a proportion of the Retention Money shall be certified and paid. This proportion shall behalf (50%) of the proportion calculated by dividing the estimated contract value of the Section or part, by the estimated final Contract Price.
- 14.9.2 Promptly after the latest of the expiry dates of the Defects Liability Periods, the outstanding balance of the Retention Money shall be certified by the Architect for payment to the Contractor. If a Taking-Over Certificate was issued for a Section, a proportion of the second half of the Retention Money shall be certified and paid promptly after the expiry date of the Defects Notification Period for the Section. This proportion shall behalf (50%) of the proportion calculated by dividing the estimated contract value of the Section by the estimated final Contract Price.
- 14.9.3 However, if any work remains to be executed under Clause 11 [Defects Liability], the Architects hall be entitled to withhold certification of the estimated cost of this work until it has been executed.
- 14.9.4 When calculating these proportions, no account shall be taken of any adjustments under Sub-Clause 13.7 [Adjustments for Changes in Legislation] and Sub-Clause13.8 [Adjustments for Changes in Cost].
- 14.9.5 Unless otherwise stated in the Special Conditions, when the Taking-Over Certificate has been issued for the Works and the first half of the Retention Money has been certified for payment by the Engineer, the Contractor shall be entitled to substitute a Retention Money Security guarantee, in the form annexed to the Special Conditions or in another form approved by the Procuring Entity and issued by a reputable bank or financial institution selected by the Contractor, for the second half of the Retention Money.
- 14.9.6 The Procuring Entity shall return the Retention Money Security guarantee to the Contractor within 14 days after receiving a copy of the Completion Certificate.

14.10 Statement at Completion

- 14.10.1 Within 84 days after receiving the Taking-Over Certificate for the Works, the Contractor shall submit to the Architect three copies of a Statement at completion with supporting documents, in accordance with Sub-Clause 14.3 [Application for Interim Payment Certificates], showing:
 - a) the value of all work done in accordance with the Contract up to the date stated in the Taking-Over Certificate for the Works,
 - b) any further sums which the Contractor considers to be due, and
 - c) an estimate of any other amounts which the Contractor considers will become due to him under the Contract. Estimated amounts shall be shown separately in this Statement at completion.



14.10.2 The Architect shall then certify in accordance with Sub-Clause 14.6 [Issue of Interim Payment Certificates].

14.11 Application for Final Payment Certificate

- 14.11.1 Within 60 days after receiving the Completion Certificate, the Contractor shall submit, to the Engineer, six copies of a draft final statement with supporting documents showing in detail in a form approved by the Engineer:
 - a) The value of all work done in accordance with the Contract, and
 - b) Any further sums which the Contractor considers to be due to him under the Contractor otherwise.
- 14.11.2 If the Architect disagrees with or cannot verify any part of the draft final statement, the Contractor shall submit such further information as the Architect may reasonably require within 30 days from receipt of said draft and shall make such changes in the draft as may be agreed between them. The Contractor shall then prepare and submit to the Architect the final statement as agreed. This agreed statement is referred to in these Conditions as the "Final Statement".
- 14.11.3 However, if, following discussions between the Architect and the Contractor and any changes to the draft final statement which are agreed, it becomes evident that a dispute exists, the Architect shall deliver to the Procuring Entity (with a copy to the Contractor) an Interim Payment Certificate for the agreed parts of the draft final statement. Thereafter, if the dispute is finally resolved under Sub-Clause 20.4 [Obtaining Dispute Board's Decision] or Sub-Clause 20.5 [Amicable Settlement], the Contractor shall then prepare and submit to the Procuring Entity (with a copy to the Engineer) a Final Statement.

14.12 Discharge

When submitting the Final Statement, the Contractor shall submit a discharge which confirms that the total of the Final Statement represents full and final settlement of all moneys due to the Contractor under or in connection with the Contract. This discharge may state that it becomes effective when the Contractor has received the Performance Security and the outstanding balance of this total, in which event the discharge shall be effective on such date.

14.13 Issue of Final Payment Certificate

- 14.13.1 Within 30days after receiving the Final Statement and discharge in accordance with Sub-Clause 14.11 [Application for Final Payment Certificate] and Sub-Clause 14.12 [Discharge], the Architect shall deliver, to the Procuring Entity and to the Contractor, the Final Payment Certificate which shall state:
 - a) The amount which he fairly determines is finally due, and
 - b) After giving credit to the Procuring Entity for all amounts previously paid by the Procuring Entity and for all sums to which the Procuring Entity is entitled, the balance (if any) due from the Procuring Entity to the Contractor or from the Contractor to the Procuring Entity, as the case may be.
- 14.13.2 If the Contractor has not applied for a Final Payment Certificate in accordance with Sub-Clause 14.11 [Application for Final Payment Certificate] and Sub-Clause 14.12 [Discharge], the Architect shall request the Contractor to do so. If the Contractor fails to submit an application within a period of 30 days, the Architect shall issue the Final Payment Certificate for such amount as he fairly determines to be due.

14.14 Cessation of Procuring Entity's Liability

- 14.14.1 The Procuring Entity shall not be liable to the Contractor for any matter or thing under or in connection with the Contract or execution of the Works, except to the extent that the Contractor shall have included an amount expressly for it:
 - a) in the Final Statement and also,
 - b) (except for matters or things arising after the issue of the Taking-Over Certificate for the Works) in the Statement at completion described in Sub-Clause 14.10 [Statement at Completion].
- 14.14.2 However, this Sub-Clause shall not limit the Procuring Entity's liability under his indemnification obligations, or the Procuring Entity's liability in any case of fraud, deliberate default or reckless misconduct by the Procuring Entity.

The Contract Price shall be paid in the currency or currencies named in the Schedule of Payment Currencies. If more than one currency is so named, payments shall be made as follows:

- a) If the Accepted Contract Amount was expressed in Local Currency only:
 - i) the proportions or amounts of the Local and Foreign Currencies, and the fixed rates of exchange to be used for calculating the payments, shall be as stated in the Schedule of Payment Currencies, except as otherwise agreed by both Parties;
 - ii) payments and deductions under Sub-Clause 13.5 [Provisional Sums] and Sub-Clause 13.7 [Adjustments for Changes in Legislation] shall be made in the applicable currencies and proportions; and
 - iii) other payments and deductions under sub-paragraphs (a) to (d) of Sub-Clause 14.3 [Application for Interim Payment Certificates] shall be made in the currencies and proportions specified in sub-paragraph (a) (i) above;
- b) payment of the damages specified in the Special Conditions of Contract, shall be made in the currencies and proportions specified in the Schedule of Payment Currencies;
- c) other payments to the Procuring Entity by the Contractor shall be made in the currency in which the sum was expended by the Procuring Entity, or in such currency as may be agreed by both Parties;
- d) if any amount payable by the Contractor to the Procuring Entity in a particular currency exceeds the sum payable by the Procuring Entity to the Contractor in that currency, the Procuring Entity may recover the balance of this amount from the sums otherwise payable to the Contractor in other currencies; and
- e) if no rates of exchange are stated in the Schedule of Payment Currencies, they shall be those prevailing on the Base Date and determined by the Central Bank of Kenya.

15. TERMINATION BY PROCURING ENTITY

15.1 Notice to correct any defects or failures

If the Contractor fails to carry out any obligation under the Contract, the Architect may by notice require the Contractor to make good the failure and to remedy it within 30 days.

15.2 Termination by Procuring Entity

- 152.1 The Procuring Entity shall be entitled to terminate the Contract if the Contractor breaches the contract based on following circumstances which shall include but not limited to:
 - a) fails to comply with Sub-Clause 4.2 [Performance Security] or with a notice under Sub-Clause 15.1 [Notice to Correct],
 - b) abandons the Works or otherwise plainly demonstrates the intention not to continue performance of his obligations under the Contract,
 - c) without reasonable excuse fails:
 - i) to proceed with the Works in accordance with Clause 8 [Commencement, Delays and Suspension], or
 - ii) to comply with a notice issued under Sub-Clause 7.5 [Rejection] or Sub-Clause 7.6 [Remedial Work], within 30 days after receiving it,
 - d) subcontracts the major part or whole of the Works or assigns the Contract without the consent of the Procuring Entity,
 - e) becomes bankrupt or insolvent, goes into liquidation, has a receiving or administration order made against him, compounds with his creditors, or carries on business under a receiver, trustee or manager for the benefit of his creditors, or if any act is done or event occurs which (under applicable Laws) has a similar effect to any of these acts or events, or
 - f) gives or offers to give (directly or indirectly) to any person any bribe, gift, gratuity, commission or other thing of value, as an induce mentor reward:
 - i) for doing or for bearing to do any action in relation to the Contract, or
 - ii) for showing or for bearing to show favor or disfavor to any person in relation to the Contract, or
 - iii) if any of the Contractor's Personnel, agents or Subcontractors gives or offers to give (directly or indirectly) to any person any such induce mentor reward as is described in this sub-paragraph (f). However, lawful inducements and rewards to Contractor's Personnel shall not entitle termination, or
 - g) If the contract or repeatedly fails to remedy delivers defective work,

- h) based on reasonable evidence, has engaged in Fraud and Corruption as defined in paragraph 2.2 of the Appendix B to these General Conditions, in competing for or in executing the Contract.
- 1522 In any of these events or circumstances, the Procuring Entity may, upon giving 14 days' notice to the Contractor, terminate the Contract and expel the Contractor from the Site. However, in the case of sub-paragraph (e) or (f) or (g) or (h), the Procuring Entity may by notice terminate the Contract immediately.
- 1523 The Procuring Entity's election to terminate the Contract shall not prejudice any other rights of the Procuring Entity, under the Contractor otherwise.
- 1524 The Contractor shall then leave the Site and deliver any required Goods, all Contractor's Documents, and other design documents made by or for him, to the Engineer. However, the Contractor shall use his best efforts to comply immediately with any reasonable instructions included in the notice (i) for the assignment of any subcontract, and (ii) for the protection of life or property or for the safety of the Works.
- 1525 After termination, the Procuring Entity may complete the Works and/ or arrange for any other entities to do so. The Procuring Entity and these entities may then use any Goods, Contractor's Documents and other design documents made by or on behalf of the Contractor.
- 1526 The Procuring Entity shall then give notice that the Contractor's Equipment and Temporary Works will be released to the Contractor at or near the Site. The Contractor shall promptly arrange their removal, at the risk and cost of the Contractor. However, if by this time the Contractor has failed to make a payment due to the Procuring Entity, these items may be sold by the Procuring Entity in order to recover this payment. Any balance of the proceeds shall then be paid to the Contractor.

153 Valuation at Date of Termination

As soon as practicable after a notice of termination under Sub-Clause 15.2 [Termination by Procuring Entity] has taken effect, the Architect shall proceed in accordance with Sub-Clause 3.5 [Determinations] to agree or determine the value of the Works, Goods and Contractor's Documents, and any other sums due to the Contractor for work executed in accordance with the Contract.

154 Payment after Termination

After a notice of termination under Sub-Clause 15.2 [Termination by Procuring Entity] has taken effect, the Procuring Entity may:

- a) Proceed in accordance with Sub-Clause 2.5 [Procuring Entity's Claims],
- b) withhold further payments to the Contractor until the costs of execution, completion and remedying of any defects, damages for delay in completion (if any), and all other costs incurred by the Procuring Entity, have been established, and/ or
- c) recover from the Contractor any losses and damages incurred by the Procuring Entity and any extra costs of completing the Works, after allowing for any sum due to the Contractor under Sub-Clause 15.3 [Valuation at Date of Termination]. After recovering any such losses, damages and extra costs, the Procuring Entity shall pay any balance to the Contractor.

155 Procuring Entity's Entitlement to Termination for Convenience

The Procuring Entity shall be entitled to terminate the Contract, at any time at the Procuring Entity's convenience, by giving notice of such termination to the Contractor. The termination shall take effect 30 days after the later of the dates on which the Contractor receives this notice or the Procuring Entity returns the Performance Security. The Procuring Entity shall not terminate the Contract under this Sub-Clause in order to execute the Works itself or to arrange for the Works to be executed by another contractor or to avoid a termination of the Contract by the Contractor under Clause 16.2 [Termination by Contractor]. After this termination, the Contractor shall proceed in accordance with Sub-Clause 16.3 [Cessation of Work and Removal of Contractor's Equipment] and shall be paid in accordance with Sub-Clause 16.4 [Payment on Termination].

15.6 Fraud and Corruption

The Contractor shall ensure compliance with the Kenya Government's Anti-Corruption Laws and its prevailing sanctions.

15.7 Corrupt gifts and payments of commission

- 15.7.1 The Contractor shall not;
 - a) Offer or give or agree to give to any person in the service of the Procuring Entity any gift or consideration of any kind as an inducement or reward for doing or for bearing to door for having done or for borne to do any act in relation to the obtaining or execution of this or any other Contract for the Procuring Entity or for showing or for bearing to show favor or disfavor to any person in relation to this or any other contract for the Procuring Entity.
 - b) Enter into this or any other contract with the Procuring Entity in connection with which commission has been paid or agreed to be paid by him or on his behalf or to his knowledge, unless before the Contract is made particulars of any such commission and of the terms and conditions of any agreement for the payment there of have been disclosed in writing to the Procuring Entity.
- 15.72 Any breach of this Condition by the Contractor or by anyone employed by him or acting on his behalf (whether with or without the knowledge of the Contractor) shall be an offence under the provisions of the Public Procurement and Asset Disposal Act (2015) and the Anti-Corruption and Economic Crimes Act (2003) of the Laws of Kenya.

16 SUSPENSION AND TERMINATION BY CONTRACTOR

16.1 Contractor's Entitlement to Suspend Work

- 16.1.1 If the Architect fails to certify in accordance with Sub-Clause 14.6 [Issue of Interim Payment Certificates] or Sub-Clause 14.7 [Payment], or not receiving instructions that would enable the contractor to proceed with the works in accordance with the program, the Contractor may, after giving not less than 30 days' notice to the Procuring Entity, suspend work (or reduce the rate of work) unless and until the Contractor has received the Payment Certificate, reasonable evidence or payment, as the case may be and as described in the notice.
- 16.12 The Contractor's action shall not prejudice his entitlements to financing charges under Sub-Clause 14.8 [Delayed Payment] and to termination under Sub-Clause 16.2 [Termination by Contractor].
- 16.1.3 If the Contractor subsequently receives such Payment Certificate, evidence or payment (as described in the relevant Sub-Clause and in the above notice) before giving a notice of termination, the Contractor shall resume normal working as soon as is reasonably practicable.
- 16.14 If the Contractor suffers delay and/or incurs Cost as a result of suspending work (or reducing the rate of work) in accordance with this Sub-Clause, the Contractor shall give notice to the Architect and shall be entitled subject to Sub-Clause 20.1 [Contractor's Claims] to:
 - a) an extension of time for any such delay, if completion is or will be delayed, under Sub-Clause 8.4 [Extension of Time for Completion], and
 - b) payment of any such Cost-plus profit, which shall be included in the Contract Price.
- **162** After receiving this notice, the Architect shall proceed in accordance with Sub-Clause 3.5 [Determinations] to agree or determine these matters.

163 Termination by Contractor

- 163.1 The Contractor shall be entitled to terminate the Contract if:
 - a) the Architect fails, within 60 days after receiving a Statement and supporting documents, to issue the relevant Payment Certificate,
 - b) the Contractor does not receive the amount due under an Interim Payment Certificate within 90 days after the expiry of the time stated in Sub-Clause1 4.7 [Payment] within which payment is to be made (except for deductions in accordance with Sub-Clause 2.5 [Procuring Entity's Claims]),
 - c) the Procuring Entity substantially fails to perform his obligations under the Contract in such manner as to materially and adversely affect the economic balance of the Contract and/or the ability of the Contractor to perform the Contract,
 - d) a prolonged suspension affects the whole of the Works as described in Sub-Clause 8.11 [Prolonged Suspension], or
 - e) the Procuring Entity becomes bankrupt or insolvent, goes into liquidation, has a receiving or administration order made against him, compounds with his creditors, or carries on business under a receiver, trustee or manager for the benefit of his creditors, or if any act is done or event occurs which (under applicable Laws) has a similar effect to any of these acts or events.

- f) the Contractor does not receive the Architect instruction recording the agreement of both Parties on the fulfilment of the conditions for the Commencement of Works under Sub-Clause 8.1 [Commencement of Works].
- 1632 In any of these events or circumstances, the Contractor may, upon giving 14 days' notice to the Procuring Entity, terminate the Contract. However, in the case of sub-paragraph (f) or (g), the Contractor may by notice terminate the Contract immediately.
- 1633 The Contractor's election to terminate the Contract shall not prejudice any other rights of the Contractor, under the Contractor otherwise.

164 Cessation of Work and Removal of Contractor's Equipment

After a notice of termination under Sub-Clause 15.5 [Procuring Entity's Entitlement to Termination for Convenience], Sub-Clause 16.2 [Termination by Contractor] or Sub-Clause 19.6 [Optional Termination, Payment and Release] has taken effect, the Contractor shall promptly:

- a) cease all further work, except for such work as may have been instructed by the Architect for the protection of life or property or for the safety of the Works,
- b) hand over Contractor's Documents, Plant, Materials and other work, for which the Contractor has received payment, and
- c) remove all other Goods from the Site, except as necessary for safety, and leave the Site.

165 Payment on Termination

After a notice of termination under Sub-Clause 16.2 [Termination by Contractor] has taken effect, the Procuring Entity shall promptly:

- a) Return the Performance Security to the Contractor,
- b) pay the Contractor in accordance with Sub-Clause 19.6 [Optional Termination, Payment and Release], and
- c) pay to the Contractor the amount of any loss or damage sustained by the Contractor as a result of this termination.

17. RISK AND RESPONSIBILITY

17.1 Indemnities

- 17.1.1 The Contractor shall indemnify and hold harmless the Procuring Entity, the Procuring Entity's Personnel, and their respective agents, against and from all claims, damages, losses and expenses (including legal fees and expenses) in respect of:
 - a) Bodily injury, sickness, disease or death, of any person what so ever arising out of or in the course of or by reason of the Contractor's design (if any), the execution and completion of the Works and the remedying of any defects, unless attributable to any negligence, willful actor breach of the Contract by the Procuring Entity, the Procuring Entity's Personnel, or any of their respective agents, and
 - b) damage to or loss of any property, real or personal (other than the Works), to the extent that such damage or loss arises out of or in the course of or by reason of the Contractor's design (if any), the execution and completion of the Works and the remedying of any defects, unless and to the extent that any such damage or loss is attributable to any negligence, willful act or breach of the Contract by the Procuring Entity, the Procuring Entity's Personnel, their respective agents, or anyone directly or indirectly employed by any of them.
- 17.12 The Procuring Entity shall indemnify and hold harmless the Contractor, the Contractor's Personnel, and their respective agents, against and from all claims, damages, losses and expenses (including legal fees and expenses) in respect of (1) bodily injury, sickness, disease or death, which is attributable to any negligence, willful act or breach of the Contract by the Procuring Entity, the Procuring Entity's Personnel, or any of their respective agents, and (2) the matters for which liability may be excluded from insurance cover, as described in sub-paragraphs (d)(i), (ii) and (iii) of Sub-Clause 18.3 [Insurance Against Injury to Persons and Damage to Property], unless and to the extent that any such damage or loss is attributable to any negligence, willful actor breach of the Contract by the contractor, the contractor's Personnel, their respective agents, or anyone directly or indirectly employed by any of them.

172 Contractor's Care of the Works

172.1 The Contractor shall take full responsibility for the care of the Works and Goods from the Commencement

Date until the Taking-Over Certificate is issued (or is deemed to be issued under Sub-Clause 10.1 [Taking Over of the Works and Sections]) for the Works, when responsibility for the care of the Works shall pass to the Procuring Entity. If a Taking-Over Certificate is issued (or is so deemed to be issued) for any Section or part of the Works, responsibility for the care of the Section or part shall then pass to the Procuring Entity.

- 1722 After responsibility has accordingly passed to the Procuring Entity, the Contractor shall take responsibility for the care of any work which is outstanding on the date stated in a Taking-Over Certificate, until this outstanding work has been completed.
- 1723 If any loss or damage happens to the Works, Goods or Contractor's Documents during the period when the Contractor is responsible for their care, from any cause not listed in Sub-Clause 17.3 [Procuring Entity's Risks], the Contractor shall rectify the loss or damage at the Contractor's risk and cost, so that the Works, Goods and Contractor's Documents conform with the Contract.
- 1724 The Contractor shall be liable for any loss or damage caused by any actions performed by the Contractor after a Taking-Over Certificate has been issued. The Contractor shall also be liable for any loss or damage which occurs after a Taking-Over Certificate has been issued and which arose from a previous event for which the Contractor was liable.

173 Procuring Entity's Risks

The risks referred to in Sub-Clause 17.4 [Consequences of Procuring Entity's Risks] below, in so far as they directly affect the execution of the Works in Kenya, are:

- a) War hostilities (whether war be declared or not),
- b) rebellion, riot, commotion or disorder, terrorism, sabotage by persons other than the Contractor's Personnel,
- c) explosive materials, ionizing gradation or contamination by radio-activity, except as may be attributable to the Contractor's use of such explosives, radiation or radio-activity,
- d) pressure waves caused by aircraft or other aerial devices traveling at sonic or supersonic speeds,
- e) use or occupation by the Procuring Entity of any part of the Permanent Works, except as may be specified in the Contract,
- f) design of any part of the Works by the Procuring Entity's Personnel or by others for whom the Procuring Entity is responsible, and
- g) any operation of the forces of nature which is Unforeseeable or against which an experienced contractor could not reasonably have been expected to have taken adequate preventive precautions.

17.4 Consequences of Procuring Entity's Risks

- 174.1 If and to the extent that any of the risks listed in Sub-Clause 17.3 above results in loss or damage to the Works, Goods or Contractor's Documents, the Contractor shall promptly give notice to the Architect and shall rectify this loss or damage to the extent required by the Engineer.
- 17.42 If the Contractor suffers delay and/ or incurs Cost from rectifying this loss or damage, the Contractor shall give a further notice to the Architect and shall be entitled subject to Sub-Clause 20.1 [Contractor's Claims] to:
- (a) An extension of time for any such delay, if completion is or will be delayed, under Sub-Clause 8.4 [Extension of Time for Completion], and
- (b) paymentofany such Cost, which shall be included in the Contract Price. In the case of sub-paragraphs (e)and (g) of Sub-Clause 17.3 [Procuring Entity's Risks], Accrued Costs shall be payable.
- 1743 After receiving this further notice, the Architect shall proceed in accordance with Sub-Clause 3.5 [Determinations] to agree or determine these matters.

17.5 Intellectual and Industrial Property Rights

- 175.1 In this Sub-Clause, "infringement" shall refer to an infringement (or alleged infringement) of any patent, registered design, copyright, trade mark, trade name, trade secret or other intellectual or industrial property right relating to the Works; and "claim" shall refer to a claim (or proceedings pursuing a claim) alleging an infringement.
- 1752 Whenever a Party does not give notice to the other Party of any claim within 30 days of receiving the claim, the first Party shall be deemed to have waived any right to indemnity under this Sub-Clause.

- 1753 The Procuring Entity shall indemnify and hold the Contractor harmless against and from any claim alleging an infringement which is or was:
 - a) An un avoidable result of the Contractor's compliance with the Contract, or
 - b) A result of any Works being used by the Procuring Entity:
 - i) for a purpose other than that indicated by, or reasonably to be inferred from, the Contract, or
 - ii) in conjunction with anything not supplied by the Contractor, unless such use was disclosed to the Contractor prior to the Base Date or is stated in the Contract.
- 1754 The Contractor shall indemnify and hold the Procuring Entity harmless again stand from any other claim which arises out of or in relation to (i) the manufacture, use, sale or import of any Goods, or (ii) any design for which the Contractor is responsible.
- 1755 If a Party is entitled to be indemnified under this Sub-Clause, the indemnifying Party may (at its cost) conduct negotiations for the settlement of the claim, and any litigation or arbitration which may arise from it. The other Party shall, at the request and cost of the indemnifying Party, assist in contesting the claim. This other Party (and its Personnel) shall not make any admission which might be prejudicial to the indemnifying Party, unless the indemnifying Party failed to take over the conduct of any negotiations, litigation or arbitration upon being requested to do so by such other Party.
- 175.6 For operation and maintenance of any plant or equipment installed, the contractor shall grant a non-exclusive and non-transferable license to the Procuring Entity under the patent, utility models ,or other intellectual rights owned by the contractor or a third party from whom the contract or has received the rights to grant sub-licenses and shall also grant to the Procuring Entity a non-exclusive and non-transferable rights (without the rights to sub-license) to use the know-how and other technical information disclosed to the contract or under the contract. Nothing contained here-in shall be construed as transferring ownership of any patent, utility model, trademark, design, copy right, know-how or other intellectual rights from the contractor or any other third party to the Procuring Entity.

17.6 Limitation of Liability

- 17.6.1 Neither Party shall be liable to the other Party for loss of use of any Works, loss of profit, loss of any contractor for any in director consequential loss or damage which may be suffered by the other Party in connection with the Contract, other than as specifically provided in Sub-Clause 8.7 [Delay Damages]; Sub-Clause 11.2 [Cost of Remedying Defects]; Sub-Clause 15.4 [Payment after Termination]; Sub-Clause 16.4 [Payment on Termination]; Sub-Clause 17.1 [Indemnities]; Sub-Clause 17.4(b) [Consequences of Procuring Entity's Risks] and Sub-Clause 17.5 [Intellectual and Industrial Property Rights].
- 17.62 The total liability of the Contractor to the Procuring Entity, under or in connection with the Contract other than under Sub-Clause 4.19 [Electricity, Water and Gas], Sub-Clause 4.20 [Procuring Entity's Equipment and Free- Issue Materials], Sub-Clause 17.1 [Indemnities] and Sub-Clause 17.5 [Intellectual and Industrial Property Rights], shall not exceed the sum resulting from the application of a multiplier (less or greater than one) to the Accepted Contract Amount, as stated in **the Special Conditions of Contract**, or (if such multiplier or other sum is not so stated) the Accepted Contract Amount.
- 17.63 This Sub-Clause shall not limit liability in any case of fraud, deliberate default or reckless misconduct by the defaulting Party.

17.7 Use of Procuring Entity's Accommodation/Facilities

- 17.7.1 The Contractor shall take full responsibility for the care of the Procuring Entity provided accommodation and facilities, if any, as detailed in the Specification, from the respective dates of hand-over to the Contractor until cessation of occupation (where hand-over or cessation of occupation may take place after the date stated in the Taking-Over Certificate for the Works).
- 17.72 If any loss or damage happens to any of the above items while the Contractor is responsible for their care arising from any cause whatsoever other than those for which the Procuring Entity is liable, the Contractor shall, at his own cost, rectify the loss or damage to the satisfaction of the Engineer.

18. INSURANCE

18.1 General Requirements for Insurances

18.1.1 In this Clause, "insuring Party" means, for each type of insurance, the Party responsible for effecting and maintaining the insurance specified in the relevant Sub-Clause.

- 18.12 Wherever the Contractor is the insuring Party, each insurance shall be effected with insurers and in terms approved by the Procuring Entity. These terms shall be consistent with any terms agreed by both Parties before the date of the Letter of Acceptance. This agreement of terms shall take precedence over the provisions of this Clause.
- 18.1.3 Wherever the Procuring Entity is the insuring Party, each insurance shall be effected with insurers and in terms acceptable to the Contractor. These terms shall be consistent with any terms agreed by both Parties before the date of the Letter of Acceptance. This agreement of terms shall take precedence over the provisions of this Clause.
- 18.14 If a policy is required to indemnify joint insured, the cover shall apply separately to each insured as though a separate policy had been issued for each of the joint insured. If a policy indemnifies additional joint insured, namely in addition to the insured specified in this Clause, (i) the Contractor shall act under the policy on behalf of these additional joint insured except that the Procuring Entity shall act for Procuring Entity's Personnel, (ii) additional joint insured shall not be entitled to receive payments directly from the insurer or to have any other direct dealings with the insurer, and (iii) the insuring Party shall require all additional joint insured to comply with the conditions stipulated in the policy.
- 18.15 Each policy insuring against loss or damage shall provide for payments to be made in the currencies required to rectify the loss or damage. Payments received from insurers shall be used for the rectification of the loss or damage.
- 18.1.6 The relevant insuring Party shall, within the respective periods stated in **the Special Conditions of Contract** (calculated from the Commencement Date), submit to the other Party:
 - a) Evidence that the insurances described in this Clause have been affected, and
 - b) copies of the policies for the insurances described in Sub-Clause 18.2 [Insurance for Works and Contractor's Equipment] and Sub-Clause 18.3 [Insurance against Injury to Persons and Damage to Property].
- 18.1.7 When each premium is paid, the insuring Party shall submit evidence of payment to the other Party. Whenever evidence or policies are submitted, the insuring Party shall also give notice to the Engineer.
- 18.1.8 Each Party shall comply with the conditions stipulated in each of the insurance policies. The insuring Party shall keep the insurers informed of any relevant changes to the execution of the Works and ensure that insurance is maintained in accordance with this Clause.
- 18.19 Neither Party shall make any material alteration to the terms of any insurance without the prior approval of the other Party. If an insurer makes (or at tempts to make) any alteration, the Party first notified by the insurer shall promptly give notice to the other Party.
- 18.1.10 If the insuring Party fails to effect and keep in force any of the insurances it is required to effect and maintain under the Contractor fails to provide satisfactory evidence and copies of policies in accordance with this Sub- Clause, the other Party may (at its option and without prejudice to any other right or remedy) effect insurance for the relevant coverage and pay the premiums due. The insuring Party shall pay the amount of these premiums to the other Party, and the Contract Price shall be adjusted accordingly.
- 18.1.11 Nothing in this Clause limits the obligations, liabilities or responsibilities of the Contractor or the Procuring Entity, under the other terms of the Contractor otherwise. Any amounts not insured or not recovered from the insurers shall be borne by the Contractor and/or the Procuring Entity.
- 18.1.12 Procuring Entity in accordance with these obligations, liabilities or responsibilities. However, if the insuring Party fails to effect and keep in force an insurance which is available and which it is required to effect and maintain under the Contract, and the other Party neither approves the omission nor effects insurance for the coverage relevant to this default, any moneys which should have been recoverable under this insurance shall be paid by the insuring Party.
- 18.1.13 Payments by one Party to the other Party shall be subject to Sub-Clause 2.5 [Procuring Entity's Claims] or Sub-Clause 20.1 [Contractor's Claims], as applicable.
- 18.1.14 The Contractor shall be entitled to place all insurance relating to the Contract (including, but not limited to the insurance referred to Clause 18) with insurers from any eligible source country.

182 Insurance for Works and Contractor's Equipment

- 182.1 The insuring Party shall insure the Works, Plant, Material sand Contractor's Documents for not less than the full reinstatement cost including the costs of demolition, removal of debris and professional fees and profit. This insurance shall be effective from the date by which the evidence is to be submitted under sub-paragraph (a) of Sub-Clause 18.1 [General Requirements for Insurances], until the date of issue of the Taking-Over Certificate for the Works.
- 1822 The insuring Party shall maintain this insurance to provide cover until the date of issue of the Performance Certificate, for loss or damage for which the Contractor is liable arising from a cause occurring prior to the issue of the Taking-Over Certificate, and for loss or damage caused by the Contractor in the course of any other operations (including those under Clause 11 [Defects Liability]).
- 1823 The insuring Party shall insure the Contractor's Equipment for not less than the full replacement value, including delivery to Site. For each item of Contractor's Equipment, the insurance shall be effective while it is being transported to the Site and until it is no longer required as Contractor's Equipment.
- 1824 Unless otherwise stated in the Special Conditions, insurances under this Sub-Clause:
 - a) Shall be effected and maintained by the Contractor as insuring Party,
 - b) shall be in the joint names of the Parties, who shall be jointly entitled to receive payments from the insurers, payments being held or allocated to the Party actually bearing the costs of rectifying the loss or damage,
 - c) shall cover all loss and damage from any cause not listed in Sub-Clause 17.3 [Procuring Entity's Risks],
 - d) shall also cover, to the extent specifically required in the tendering documents of the Contract, loss or damage to a part of the Works which is attributable to the use or occupation by the Procuring Entity of another part of the Works, and loss or damage from the risks listed in sub-paragraphs (c), (g) and (h)of Sub-Clause 17.3 [Procuring Entity's Risks], excluding (in each case) risks which are not insurable at commercially reasonable terms, with deductibles per occurrence of not more than the amount stated **in the Special Conditions** of Contract (if an amount is not so stated, this sub-paragraph (d) shall not apply), and
 - e) may however exclude loss of, damage to, and reinstatement of:
 - i) a part of the Works which is in a defective condition due to a defect in its design, materials or workmanship (but cover shall include any other parts which are lost or damaged as a direct result of this defective condition and not as described in sub-paragraph (ii) below),
 - ii) apart of the Works which is lost or damaged in order to reinstate any other part of the Works if this other part is in a defective condition due to a defect in its design, materials or workmanship,
 - iii) apart of the Works which has been taken over by the Procuring Entity, except to the extent that the Contractor is liable for the loss or damage, and
 - iv) Goods while they are not in Kenya, subject to Sub-Clause 14.5 [Plant and Materials intended for the Works].
- 1825 If, more than one year after the Base Date, the cover described in sub-paragraph (d) above ceases to be available at commercially reasonable terms, the Contractor shall (as insuring Party) give notice to the Procuring Entity, with supporting particulars. The Procuring Entity shall then (i) be entitled subject to Sub-Clause 2.5 [Procuring Entity's Claims] to payment of an amount equivalent to such commercially reasonable terms as the Contractor should have expected to have paid for such cover, and (ii) be deemed, unless he obtains the cover at commercially reasonable terms, to have approved the omission under Sub-Clause 18.1 [General Requirements for Insurances].

183 Insurance against Injury to Persons and Damage to Property

- 183.1 The insuring Party shall insure against each Party's liability for any loss, damage, death or bodily injury which may occur to any physical property (except things insured under Sub-Clause 18.2 [Insurance for Works and Contractor's Equipment]) or to any person (except persons insured under Sub-Clause 18.4 [Insurance for Contractor's Personnel]), which may arise out of the Contractor's performance of the Contract and occurring before the issue of the Performance Certificate.
- 1832 This insurance shall be for a limit per occurrence of not less than the amount stated in **the Special Conditions of Contract**, with no limit on the number of occurrences. If an amount is not stated in the **Special Conditions of Contract**, this Sub-Clause shall not apply.
- 1833 Unless otherwise stated in the Special Conditions, the insurances specified in this Sub-Clause:a) Shall be effected and maintained by the Contractor as insuring Party,

- b) shall be in the joint names of the Parties,
- c) shall be extended to cover liability for all loss and damage to the Procuring Entity's property (except things insured under Sub-Clause 18.2) arising out of the Contractor's performance of the Contract, and
- d) may however exclude liability to the extent that it arises from:
 - i) the Procuring Entity's right to have the Permanent Works executed on, over, under, in or
 - ii) through any land, and to occupy this land for the Permanent Works,
 - iii) damage which is an unavoidable result of the Contractor's obligations to execute the
 - iv) Works and remedy any defects, and
 - v) a cause listed in Sub-Clause 17.3 [Procuring Entity's Risks], except to the extent that cover is available at commercially reasonable terms.

184 Insurance for Contractor's Personnel

- 184.1 The Contractor shall effect and maintain insurance against liability for claims, damages, losses and expenses (including legal fees and expenses) arising from injury, sickness, disease or death of any person employed by the Contractor or any other of the Contractor's Personnel.
- 1842 The insurance shall cover the Procuring Entity and the Architect against liability for claims, damages, losses and expenses (including legal fees and expenses) arising from injury, sickness, disease or death of any person employed by the Contractor or any other of the Contractor's Personnel, except that this insurance may exclude losses and claims to the extent that they arise from any act or neglect of the Procuring Entity or of the Procuring Entity's Personnel.
- 18.4.3 The insurance shall be maintained in full force and effect during the whole time that these personnel are assisting in the execution of the Works. For a Subcontractor's employees, the insurance may be effected by the Subcontractor, but the Contractor shall be responsible for compliance with this Clause.

19. FORCE MAJEURE

19.1 Definition of Force Majeure

- 19.1.1 In this Clause, "Force Majeure" means an exceptional event or circumstance:
 - a) Which is beyond a Party's control,
 - b) Which such Party could not reasonably have provided against before entering into the Contract,
 - c) which, having arisen, such Party could not reasonably have avoided or over come, and
 - d) which is not substantially attributable to the other Party.
- 19.12 Force Majeure may include, but is not limited to, exceptional events or circumstances of the kind listed below, so long as conditions (a) to (d) above are satisfied:
 - a) war, hostilities (whether war be declared or not), invasion, act of foreign enemies,
 - b) rebellion, terrorism, sabotage by persons other than the Contractor's Personnel, revolution, insurrection, military or usurped power, or civil war,
 - c) riot, commotion, disorder, strike or lockout by persons other than the Contractor's Personnel,
 - d) munitions of war, explosive materials, ionizing radiation or contamination by radio-activity, except as may be attributable to the Contractor's use of such munitions, explosives, radiation or radio-activity, and
 - e) natural catastrophes such as earthquake, hurricane, typhoon or volcanic activity.

192 Notice of Force Majeure

- 1921 If a Party is or will be prevented from performing its substantial obligations under the Contract by Force Majeure, then it shall give notice to the other Party of the event or circumstances constituting the Force Majeure and shall specify the obligations, the performance of which is or will be prevented. The notice shall be given within 14 days after the Party became aware, or should have become aware, of the relevant event or circumstance constituting Force Majeure.
- 1922 The Party shall, having given notice, be excused performance of its obligations for so long as such Force Majeure prevents it from performing them.
- 1923 Notwithstanding any other provision of this Clause, Force Majeure shall not apply to obligations of either Party to make payments to the other Party under the Contract.

193 Duty to Minimize Delay

Each Party shall at all times use all reasonable endeavors to minimize any delay in the performance of the

Contract as a result of Force Majeure. A Party shall give notice to the other Party when it ceases to be affected by the Force Majeure.

19.4 Consequences of Force Majeure

- 19.4.1 If the Contractor is prevented from performing his substantial obligations under the Contract by Force Majeure of which notice has been given under Sub-Clause 19.2 [Notice of Force Majeure], and suffers delay and/ or incurs Cost by reason of such Force Majeure, the Contractor shall be entitled subject to Sub-Clause 20.1 [Contractor's Claims] to:
 - a) an extension of time for any such delay, if completion is or will be delayed, under Sub-Clause 8.4 [Extension of Time for Completion], and
 - b) if the event or circumstance is of the kind described in sub-paragraphs (i) to (iv) of Sub-Clause 19.1 [Definition of Force Majeure] and, in sub-paragraphs (ii) to (iv), occurs in Kenya, payment of any such Cost, including the costs of rectifying or replacing the Works and/or Goods damaged or destroyed by Force Majeure, to the extent they are not indemnified through the insurance policy referred to in Sub-Clause18.2 [Insurance for Works and Contractor's Equipment].
- 1942 After receiving this notice, the Architect shall proceed in accordance with Sub-Clause 3.5 [Determinations] to agree or determine these matters.

195 Force Majeure Affecting Subcontractor

If any Subcontractor is entitled under any contract or agreement relating to the Works to relief from force majeure on terms additional to or broader than those specified in this Clause, such additional or broader force majeure events or circumstances shall not excuse the Contractor's non-performance or entitle him to relief under this Clause.

19.6 Optional Termination, Payment and Release

- 196.1 If the execution of substantially all the Works in progress is prevented for a continuous period of 84 days by reason of Force Majeure of which notice has been given under Sub-Clause 19.2 [Notice of Force Majeure], or for multiple periods which total more than 140 days due to the same notified Force Majeure, then either Party may give to the other Party a notice of termination of the Contract. In this event, the termination shall take effect 7 days after the notice is given, and the Contractor shall proceed in accordance with Sub-Clause 16.3 [Cessation of Work and Removal of Contractor's Equipment].
- 19.62 Upon such termination, the Architect shall determine the value of the work done and issue a Payment Certificate which shall include:
 - a) theamountspayableforanyworkcarriedoutforwhichapriceisstatedintheContract;
 - b) the Cost of Plant and Materials ordered for the Works which have been delivered to the Contractor, or of which the Contractor is liable to accept delivery: this Plant and Materials shall become the property of (and be at the risk of) the Procuring Entity when paid for by the Procuring Entity, and the Contractor shall place the same at the Procuring Entity's disposal;
 - c) other Cost or liabilities which in the circumstances were reasonably and necessarily incurred by the Contractor in the expectation of completing the Works;
 - d) the Cost of removal of Temporary Works and Contractor's Equipment from the Site and the return of these items to the Contractor's works in his country (or to any other destination at no greater cost); and
 - e) the Cost of repatriation of the Contractor's staff and lab or employed wholly in connection with the Works at the date of termination.

19.7 Release from Performance

Notwithstanding any other provision of this Clause, if any event or circumstance outside the control of the Parties (including, but not limited to, Force Majeure) arises which makes it impossible or unlawful for either or both Parties to fulfil its or their contractual obligations or which, under the law governing the Contract, entitles the Parties to be released from further performance of the Contract, then upon notice by either Party to the other Party of such event or circumstance:

- a) The Parties shall be discharged from further performance, without prejudice to the rights of either Party in respect of any previous breach of the Contract, and
- b) The sum payable by the Procuring Entity to the Contractor shall be the same as would have been payable under Sub-Clause 19.6 [Optional Termination, Payment and Release] if the Contract had been terminated under Sub-Clause 19.6.

20. SETTLEMENT OF CLAIMS AND DISPUTES

20.1 Contractor's Claims

- 20.1.1 If the Contractor considers itself to be entitled to any extension of the Time for Completion and/or any additional payment, under any Clause of these Conditions or otherwise in connection with the Contract, the Contractor shall give <u>Notice to the Engineer</u>, describing the event or circumstance giving rise to the claim. The notice shall be given as soon as practicable, and not later than 30 days after the Contractor became aware, or should have become aware, of the event or circumstance.
- 20.12 If the Contractor fails to give notice of a claim within such period of 30 days, the Time for Completion shall not be extended, the Contractor shall not be entitled to additional payment, and the Procuring Entity shall be discharged from all liability in connection with the claim. Otherwise, the following provisions of this Sub-Clause shall apply.
- 20.1.3 The Contractor shall also submit any other notices which are required by the Contract, and supporting particulars for the claim, all as relevant to such event or circumstance.
- 20.14 The Contractor shall keep such contemporary records as may be necessary to substantiate any claim, either on the Site or at another location acceptable to the Engineer. Without admitting the Procuring Entity's liability, the Architect may, after receiving any notice under this Sub-Clause, monitor the record-keeping and/ or instruct the Contractor to keep further contemporary records. The Contractor shall permit the Architect to inspect all these records and shall (if instructed) submit copies to the Engineer.
- 20.15 Within 42days after the Contractor became aware (or should have become aware) of the event or circumstance giving rise to the claim, or within such other period as may be proposed by the Contractor and approved by the Engineer, the Contractor shall send to the Architect fully detailed claim which includes full supporting particulars of the basis of the claim and of the extension of time and/ or additional payment claimed. If the event or circumstance giving rise to the claim has a continuing effect:
 - a) This fully detailed claim shall be considered as interim;
 - b) The Contractor shall send further interim claims at monthly intervals, giving the accumulated delay and/ or amount claimed, and such further particulars as the Architect may reasonably require; and
 - c) The Contractor shall send a final claim within 30 days after the end of the effects resulting from the event or circumstance, or within such other period as may be proposed by the Contractor and approved by the Engineer.
- 20.1.6 Within 42 days after receiving a Notice of a claim or any further particulars supporting a previous claim, or within such other period as may be proposed by the Architect and approved by the Contractor, the Architect shall respond with approval, or with disapproval and detailed comments. He may also request any necessary further particulars but shall nevertheless give his response on the principles of the claim within the above defined time period.
- 20.1.7 Within the above defined period of 42 days, the Architect shall proceed in accordance with Sub-Clause 3.5 [Determinations] to agree or determine (i) the extension (if any) of the Time for Completion (before or after its expiry) in accordance with Sub-Clause 8.4 [Extension of Time for Completion], and/or (ii) the additional payment (if any) to which the Contractor is entitled under the Contract.
- 20.1.8 Each Payment Certificate shall include such additional payment for any claim as has been reasonably substantiated as due under the relevant provision of the Contract. Unless and until the particulars supplied are sufficient to substantiate the whole of the claim, the Contractor shall only be entitled to payment for such part of the claim as he has been able to substantiate.
- 20.19 If the Architect does not respond within the time frame defined in this Clause, either Party may consider that the claim is rejected by the Architect and any of the Parties may refer the dispute for amicable settlement in accordance with Clause 20.3.
- 20.1.10 The requirements of this Sub-Clause are in addition to those of any other Sub-Clause which may apply to a claim. If the Contractor fails to comply with this or another Sub-Clause in relation to any claim, any extension of time and/ or additional payment shall take account of the extent (if any) to which the failure has prevented or prejudiced proper investigation of the claim, unless the claim is excluded under the second paragraph of this Sub-Clause 20.3.

20.2 Procuring Entity's Claims

- 202.1 If the Procuring Entity considers itself to be entitled to any payment under any Clause of these Conditions or otherwise in connection with the Contract, and/or to any extension of the Defects Notification Period, the Procuring Entity or the Architect shall give notice and particulars to the Contractor. However, notice is not required for payments due under Sub-Clause 4.19 [Electricity, Water and Gas], under Sub-Clause 4.20 [Procuring Entity's Equipment and Free-Issue Materials], or for other services requested by the Contractor.
- 2022 The notice shall be given as soon as practicable and no longer than 30 days after the Procuring Entity became aware, or should have become aware, of the event or circumstances giving rise to the claim. A notice relating to any extension of the Defects Notification Period shall be given before the expiry of such period.
- 2023 The particulars shall specify the Clause or other basis of the claim and shall include substantiation of the amount and/or extension to which the Procuring Entity considers itself to be entitled in connection with the Contract. The Architect shall then proceed in accordance with Sub-Clause 3.5 [Determinations] to agree or determine (i) the amount (if any) which the Procuring Entity is entitled to be paid by the Contractor, and/ or (ii) the extension (if any) of the Defects Notification Period in accordance with Sub-Clause 11.3 [Extension of Defects Notification Period].
- 2024 This amount may be included as a deduction in the Contract Price and Payment Certificates. The Procuring Entity shall only be entitled to set off against or make any deduction from an amount certified in a Payment Certificate, or to otherwise claim against the Contractor, in accordance with this Sub-Clause.

20.3 Amicable Settlement

Where a notice of a claim has been given, both Parties shall attempt to settle the dispute amicably before the commencement of arbitration. However, unless both Parties agree otherwise, the Party giving a notice of a claim in accordance with Sub-Clause 20.1 above should move to commence arbitration after 60 days from the day on which a notice of a claim was given, even if no attempt at an amicable settlement has been made.

20.4 Matters that may be referred to arbitration

Notwithstanding anything stated herein the following matters may be referred to arbitration before the practical completion of the Works or abandonment of the Works or termination of the Contract by either party:

- a) Whether or not the issue of an instruction by the Architect is empowered by these Conditions.
- b) Whether or not a certificate has been improperly withheld or is not in accordance with these Conditions.
- c) Any dispute arising in respect risks arising from matters referred to in Clause 17.3 and Clause 19.
- e) All other matters shall only be referred to arbitration after the completion or alleged completion of the Works or termination or alleged termination of the Contract, unless the Procuring Entity and the Contractor agree otherwise in writing.

205 Arbitration

- 205.1 Any claim or dispute between the Parties arising out of or in connection with the Contract not settled amicably in accordance with Sub-Clause 20.3 shall be finally settled by arbitration.
- 2052 No arbitration proceedings shall be commenced on any claim or dispute where notice of a claim or dispute has not been given by the applying party within ninety days of the occurrence or discovery of the matter or issue giving rise to the dispute.
- 2053 Notwithstanding the issue of a notice as stated above, the arbitration of such a claim or dispute shall not commence unless an attempt has in the first instance been made by the parties to settle such claim or dispute amicably with or without the assistance of third parties. Proof of such attempt shall be required.
- 2054 The Arbitrator shall, without prejudice to the generality of his powers, have powers to direct such measurements, computations, tests or valuations as may in his opinion be desirable in order to determine the rights of the parties and assess and a ward any sums which ought to have been the subject of or included in any certificate.

- 2055 The Arbitrator shall, without prejudice to the generality of his powers, have powers to open up, review and revise any certificate, opinion, decision, requirement or notice and to determine all matters in dispute which shall be submitted to him in the same manner as if no such certificate, opinion, decision require mentor notice had been given.
- 205.6 The arbitrators shall have full power to open up, review and revise any certificate, determination, instruction, opinion or valuation of the Engineer, relevant to the dispute. Nothing shall disqualify representatives of the Parties and the Architect from being called as a witness and giving evidence before the arbitrators on any matter whatsoever relevant to the dispute.
- 205.7 Neither Party shall be limited in the proceedings before the arbitrators to the evidence, or to the reasons for dissatisfaction given in its Notice of Dissatisfaction.
- 205.7 Arbitration may be commenced prior to or after completion of the Works. The obligations of the Parties, and the Architect shall not be altered by reason of any arbitration being conducted during the progress of the Works.
- 2058 The terms of the remuneration of each or all the members of Arbitration shall be mutually agreed upon by the Parties when agreeing the terms of appointment. Each Party shall be responsible for paying one-half of this remuneration.

20.6 Arbitration with National Contractors

- 20.6.1 If the Contract is with national contractors, arbitration proceedings will be conducted in accordance with the Arbitration Laws of Kenya. In case of any claim or dispute, such claim or dispute shall be notified in writing by either party to the other with a request to submit it to arbitration and to concur in the appointment of an Arbitrator within thirty days of the notice. The dispute shall be referred to the arbitration and final decision of a person to be agreed between the parties. Failing agreement to concur in the appointment of an Arbitrator, the Arbitrator shall be appointed, on the request of the applying party, by the Chairman or Vice Chairman of any of the following professional institutions;
 - i) Architectural Association of Kenya
 - ii) Institute of Quantity Surveyors of Kenya
 - iii) Association of Consulting Engineers of Kenya
 - iv) Chartered Institute of Arbitrators (Kenya Branch)
 - v) Institution of Engineers of Kenya
- 20.6.2 The institution written to first by the aggrieved party shall take precedence over all other institutions.

20.7 Arbitration with Foreign Contractors

- 20.7.1 Arbitration with foreign contractors shall be conducted in accordance with the arbitration rules of the United Nations Commission on International Trade Law (UNCITRAL); or with proceedings administered by the International Chamber of Commerce (ICC) and conducted under the ICC Rules of Arbitration; by one or more arbitrators appointed in accordance with said arbitration rules.
- 20.7.2 The place of arbitration shall be a location specified in the **SCC**; and the arbitration shall be conducted in the language for communications defined in Sub-Clause1.4 [Law and Language].

20.8 Alternative Arbitration Proceedings

Alternatively, the Parties may refer the matter to the Nairobi Centre for International Arbitration (NCIA) which offers a neutral venue for the conduct of national and international arbitration with commitment to providing institutional support to the arbitral process.

20.9 Failure to Comply with Arbitrator's Decision

- 209.1 The award of such Arbitrator shall be final and binding up on the parties.
- 2092 In the event that a Party fails to comply with a final and binding Arbitrator's decision, then the other Party may, without prejudice to any other rights it may have, refer the matter to a competent court of law.

20.10 Contract operations to continue

Notwithstanding any reference to arbitration herein,

- 1.1.1 the parties shall continue to perform their respective obligations under the Contract unless they otherwise agree; and
- 1.1.2 the Procuring Entity shall pay the Contractor any monies due the Contractor.

Section IX - Special Conditions of Contract

The following Special Conditions shall supplement the GCC. Whenever there is a conflict, the provisions here in shall prevail over those in the GCC.

Conditions	Sub- Clause					
Part A - Contract Data						
address	Heading	Housing and Urban Development				
Name and Reference No. of the Contract	Heading and 1.1	Proposed Development of Laisamis, Biashara Street and North Horr Fresh Produce Markets (ESP)				
		Tender No. MLPWHUD/SDHUD/UDD/ESP/049/2023-2024 – Cluster 49				
Engineers Name and address	Heading and 3.1.1	Director, Urban Development Department. State Department for Housing and Urban Development, P.O Box 30119-00100, Nairobi, Kenya				
Contractor's Representative's name	4.3.1	[insert the name of the Contractor's Representative agreed by the Procuring Entity prior to Contract signature]				
Key Personnel names	16.9.1	[insert the name of each Key Personnel agreed by the Procuring Entity prior to Contract signature]				
Time for Completion	1.1.	<u>24 weeks</u>				
Defects Notification Period	1.1	<u>6 months</u>				
Sections	1.1	If Sections are to be used, refer to Table: Summary of Sections below				
Electronic transmission systems	1.3	N/A				
Time for the Parties entering into a Contract Agreement	1.6	Within 30 days				
Commencement Date	8.1.1	The start date shall be 14 days after site handing over				
Time for access to the Site	2.1.1	No later than the Commencement Date, and not later than14 no. days after Commencement Date				
Architect Duties and Authority	3.1.6 (b) (ii)	Variations resulting in an increase of the Accepted Contract Amount shall be as guided by the Public				
		Procurement and Asset Disposal Act, 2015 and all				
		amendments thereafter and attendant				
		Regulations.				
Performance Security	4.2.1	The performance security will be in the form of a performance bond in the amount(s) of <i>10%</i> percent of the Accepted Contract Amount and in the same currency(ies) of the Accepted Contract Amount.				
Delay damages for the Works	8.7 & 14.15(b)	Ksh. 20,000 per week. If Sections are to be used, refer to Table: Summary of Sections below				
Maximum amount of delay damages	8.7.1	10% of the final Contract Price.				
Provisional Sums	13.6. (b)(ii)	[If there are Provisional Sums, insert a percentage for adjustment of Provisional Sums] % - N/A				
Adjustments for Changes in Cost	13.9	Not applicable				
Total advance payment	14.2.1	Not applicable				

Conditions	Sub- Clause	Data
Repayment amortization rate of	14.2.5 (b)	Not applicable
advance payment Percentage of Retention	14.3.2 (c)	10%
Limit of Retention Money	14.3.2 (c) 14.3.2 (c)	10% of the Accepted Contract Amount
Plant and Materials	14.5.3(b)(i)	Not applicable
Minimum Amount of Interim Payment Certificates	14.5.3(c)(i) 14.6.2	Not applicable 10% of the Accepted Contract Amount.
Publishing source of commercial interest rates for financial charges in case of delayed payment	14.8	Specify% rate per month of delayed paymentAccording to CBK rates.
Maximum total liability of the Contractor to the Procuring Entity	17.6.2	10% of the Accepted Contract Amount
Periods for submission of insurance: a. evidence of insurance. b. relevant policies	18.1.6	[Insert period for submission of evidence of insurance and policy. Period may be from 14 days to 30days.] 14 days 14 days
Maximum amount of deductibles for insurance of the Procuring Entity's risks	18.2.4 (d)	[Insert maximum amount of deductibles] -N/A
Minimum amount of third-party insurance	18.3.2	[Insert amount of third-party insurance]- N/A
The place of arbitration	20.7.2	Nairobi, Kenya

SECTION X - CONTRACT FORMS

FORM No. 1 - NOTIFICATION OF INTENTION TO AWARD

- FORM No. 2 REQUEST FOR REVIEW
- FORM No. 3 LETTER OF AWARD
- FORM No. 4 CONTRACT AGREEMENT
- FORM No. 5 PERFORMANCE SECURITY [Option 1 Unconditional Demand Bank Guarantee]
- FORM No. 6 PERFORMANCE SECURITY [Option 2– Performance Bond]
- FORM No. 7 ADVANCE PAYMENT SECURITY
- FORM No. 8 RETENTION MONEY SECURITY

FORM No 1: NOTIFICATION OF INTENTION TO AWARD OF CONTRACT

This Notification of Award shall be sent to each Tenderer that submitted a Tender and was not successful. Send this Notification to the Tenderer's Authorized Representative named in the Tender Information Form on the format below.

FORMAT

- 1. For the attention of Tenderer's Authorized Representative
 - *i)* Name: [insert Authorized Representative's name]
 - *ii)* Address: [insert Authorized Representative's Address]
 - *iii)* Telephone: [insert Authorized Representative's telephone/fax numbers]
 - *iv)* Email Address: [insert Authorized Representative's email address]

[IMPORTANT: insert the date that this Notification is transmitted to Tenderers. The Notification must be sent to all Tenderers simultaneously. This means on the same date and as close to the same time as possible.]

2. <u>Date of transmission</u>: [*email*] on [*date*] (local time)

This Notification is sent by (Name and designation)

3. Notification of Award

- *i)* Procuring Entity: [insert the name of the Procuring Entity]
- *ii)* Project: [insert name of project]
- *iii)* Contract title: [insert the name of the contract]
- *iv)* ITT No: [insert ITT reference number from Procurement Plan]

This Notification of Intention to Award (Notification) notifies you of our decision to award the above contract. The transmission of this Notification begins the Standstill Period. During the Standstill Period, you may:

- 4. Request a debriefing in relation to the evaluation of your tender by submitting a Procurement-related Complaint in relation to the decision to award the contracts.
 - a) The successful tenderers
 - i) Name of successful Tender_____

ii) Address of the successful Tender

- b) The reasons for your tender being unsuccessful are as follows:
- c) Other Tenderers

Names of all Tenderers that submitted a Tender. If the Tender's price was evaluated include the evaluated price as well as the Tender price as read out.

SNo	Name of Tender	Tender Price as read out	Tender's evaluated price (Note a)	One Reason Why Not Evaluated
1				
2				
3				
4				
5				

(Note a) State NE if not evaluated

5. <u>How to request a debriefing</u>

- a) DEADLINE: The dead line to request a debriefing expires at midnight on [*insert date*] (*local time*).
- b) You may request a debriefing in relation to the results of the evaluation of your Tender. If you decide to request a debriefing your written request must be made within three (5) Business Days of receipt of this Notification of Intention to Award.
- c) Provide the contract name, reference number, name of the Tenderer, contact details; and address the request for debriefing as follows:
 - i) Attention: [insert full name of person, if applicable]
 - ii) Title/position: [insert title/position]
 - iii) Agency: [insert name of Procuring Entity]
 - iv) Email address: [insert email address]
- d) If your request for a debriefing is received within the 3 Days deadline, we will provide the debriefing within five (3) Business Days of receipt of your request. If we are unable to provide the debriefing within this period, the Standstill Period shall be extended by five (3) Days after the date that the debriefing is provided. If this happens, we will notify you and confirm the date that the extended Standstill Period will end.
- e) The debriefing may be in writing, by phone, video conference call or in person. We shall promptly advise you in writing how the debriefing will take place and confirm the date and time.
- f) If the deadline to request a debriefing has expired, you may still request a debriefing. In this case, we will provide the debriefing as soon as practicable, and normally no later than fifteen (15) Days from the date of publication of the Contract Award Notice.

6. <u>How to make a complaint</u>

- a) Period: Procurement-related Complaint challenging the decision to award shall be submitted by midnight, [*insert date*] (local time).
- b) Provide the contract name, reference number, name of the Tenderer, contact details; and address the Procurement-related Complaint as follows:
 - i) Attention: [insert full name of person, if applicable]
 - ii) Title/position: [insert title/ position]
 - iii) Agency: [insert name of Procuring Entity]
 - iv) Email address: [insert email address]
- c) At this point in the procurement process, you may submit a Procurement-related Complaint challenging the decision to award the contract. You do not need to have requested, or received, a debriefing before making this complaint. Your complaint must be submitted within the Standstill Period and received by us before the Standstill Period ends.
- d) Further information: For more information refer to the Public Procurement and Disposals Act 2015 and its Regulations available from the Website <u>www.ppra.go.ke</u>.



You should read these documents before preparing and submitting your complaint.

- e) There are four essential requirements:
 - i) You must be an 'interested party'. In this case, that means a Tenderer who submitted a Tender in this tendering process and is the recipient of a Notification of Intention to Award.
 - ii) The complaint can only challenge the decision to award the contract.
 - iii) You must submit the complaint within the period stated above.
 - iv) You must include, in your complaint, all of the information required to support your complaint.

7. Standstill Period

- i) DEADLINE: The Standstill Period is due to end at midnight on [*insert date*] (local time).
- ii) The Standstill Period lasts ten (14) Days after the date of transmission of this Notification of Intention to Award.
- iii) The Standstill Period may be extended as stated in paragraph Section 5(d) above.

If you have any questions regarding this Notification please do not hesitate to contact us. On behalf of the Procuring Entity:

Signature:	
Name:	
Title/position:	
Telephone:	

FORM NO. 2- REQUEST FOR REVIEW

FORM FOR REVIEW (r.203(1))

PUBLIC PROCUREMENT ADMINISTRATIVE REVIEW BOARD

APPLICATION NO...... OF......20......

BETWEEN

..... APPLICANT

AND

......RESPONDENT (Procuring Entity)

REQUEST FOR REVIEW

I/We	, the above named Applicant(s), of address: Physical address P. O. Box No
	Email, hereby request the Public Procurement Administrative Review Board to review the whole/part of
the above-r	nentioned decision on the following grounds, namely:
1.	
2.	
By this me	morandum, the Applicant requests the Board for an order/orders that:
1.	
2.	
SIGNED	

FOR OFFICIAL USE ONLY Lodged with the Secretary Public Procurement Administrative Review Board on......day of20......

SIGNED

Board Secretary

FORM NO 3: LETTER OF AWARD

letterhead paper of the Procuring Entity]

[date]

To: [name and address of the Contractor]

You are requested to furnish the Performance Security within in accordance with the Conditions of Contract, using, for that purpose, one of the Performance Security Forms included in Section VIII, Contract Forms, of the Tender Document.

Authorized Signature:
Name and Title of Signatory:
Name of Procuring Entity:
Attachment: Contract Agreement:

FORM NO 4: CONTRACT AGREEMENT

THIS AGREEMENT made the day of	 between	
ب · · · · · · · · · · · · · · · · · · ·		
Entity"), of the one part, and	of	(hereinafter
"the Contractor"), of the other part:		`

WHEREAS the Procuring Entity desires that the Works known as should be executed by the Contractor, and has accepted a Tender by the Contractor for the execution and completion of these Works and the remedying of any defects there in,

The Procuring Entity and the Contractor agree as follows:

- In this Agreement words and expressions shall have the same meanings as are respectively assigned to them in 1. the Contract documents referred to.
- 2 The following documents shall be deemed to form and be read and construed as part of this Agreement. This Agreement shall prevail over all other Contract documents.
 - The Notification of Award a)
 - b) the Form of Tender
 - c) the addenda Nos____(if any)
 - d) the Special Conditions of Contract
 - the General Conditions of Contract; e)
 - the Specifications f)
 - the Drawings; and **g**)
 - the completed Schedules and any other documents forming part of the contract. h)
- 3. In consideration of the payments to be made by the Procuring Entity to the Contractor as specified in this Agreement, the Contractor here by covenants with the Procuring Entity to execute the Works and to remedy defects therein in conformity in all respects with the provisions of the Contract.
- 4 The Procuring Entity here by covenants to pay the Contractor in consideration of the execution and completion of the Works and the remedying of defects there in, the Contract Price or such other sum as may become payable under the provisions of the Contract at the times and in the manner prescribed by the Contract.

INWITNESS where of the parties here to have caused this Agreement to be executed in accordance with the Laws of Kenya on the day, month and year specified above.

Signed and sealed by _____ (for the Procuring Entity)

Signed and sealed by _____(for the Contractor).

FORM NO. 5 - PERFORMANCE SECURITY

[Option 1 - Unconditional Demand Bank Guarantee]

[Guarantor letterhead]

Beneficiary: [insert name and Address of Procuring Entity]

Date: [Insert date of issue]

Guarantor: [Insert name and address of place of issue, unless indicated in the letterhead]

 1. We have been informed that _______(hereinafter called "the Contractor") has entered into Contract No. _______dated ______with (name of Procuring Entity) _______(the Procuring Entity as the Beneficiary), for the execution of _______(hereinafter called "the Contract").

2. Furthermore, we understand that, according to the conditions of the Contract, a performance guarantee is required.

- 3. At the request of the Contractor, we as Guarantor, here by irrevocably undertake to pay the Beneficiary any sum or sums not exceeding in total an amount of ______(*in words*),¹ such sum being payable in the types and proportions of currencies in which the Contract Price is payable, upon receipt by us of the Beneficiary's complying demand supported by the Beneficiary's statement, whether in the demand itself or in a separate signed document accompanying or identifying the demand, stating that the Applicant is in breach of its obligation(s) under the Contract, without the Beneficiary needing to prove or to show grounds for your demand or the sum specified therein.
- 4. This guarantee shall expire, no later than the......Day of......2, and any demand for payment under it must be received by us at the office indicated above on or before that date.
- 5. The Guarantor agrees to a one-time extension of this guarantee for a period not to exceed *[six months] [one year]*, in response to the Beneficiary's written request for such extension, such request to be presented to the Guarantor before the expiry of the guarantee."

[Name of Authorized Official, signature(s) and seals/stamps]

Note: All italicized text (including footnotes) is for use in preparing this form and shall be deleted from the final product.

¹The Guarantor shall insert an amount representing the percentage of the Accepted Contract Amount specified in the Letter of Acceptance, less provisional sums, if any, and denominated either in the currency of the Contract or a freely convertible currency acceptable to the Beneficiary.

²Insert the date twenty-eight days after the expected completion date as described in GC Clause 11.9. The Procuring Entity should note that in the event of an extension of this date for completion of the Contract, the Procuring Entity would need to request an extension of this guarantee from the Guarantor. Such request must be in writing and must be made prior to the expiration date established in the guarantee.

FORM No. 6- PERFORMANCE SECURITY

[Option 2– Performance Bond]

[*Note: Procuring Entities a readvised to use Performance Security – Unconditional Demand Bank Guarantee instead of Performance Bond due to difficulties involved in calling Bond holder to action*]

[Guarantor letterhead or SWIFT identifier code] Beneficiary: [insert name and Address of Procuring Entity]

Date: _____ [Insert date of issue] PERFORMANCE BOND No.:____

Guarantor: [Insert name and address of place of issue, unless indicated in the letterhead]

- 1. By this Bond______ as Principal (hereinafter called "the Contractor") and ______] as Surety (hereinafter called "the Surety"), are held and firmly bound unto__] as Obligee (hereinafter called "the Procuring Entity") in the amount of ______ for the payment of which sum well and truly to be made in the types and proportions of currencies in which the Contract Price is payable, the Contractor and the Surety bind themselves, their heirs, executors, administrators, successors and assigns, jointly and severally, firmly by these presents.
- 2. WHEREAS the Contractor has entered into a written Agreement with the Procuring Entity dated the _____day of ______, 20_____, for ______ in accordance with the documents, plans, specifications, and amendments there to, which to the extent here in provided for, are by reference made part here of and are here in after referred to as the Contract.
- 3. NOW, THEREFORE, the Condition of this Obligation is such that, if the Contractor shall promptly and faithfully perform the said Contract (including any amendments thereto), then this obligation shall be null and void; otherwise, it shall remain in full force and effect. Whenever the Contractor shall be, and declared by the Procuring Entity to be, in default under the Contract, the Procuring Entity having performed the Procuring Entity's obligations there under, the Surety may promptly remedy the default, or shall promptly:
 - a) Complete the Contract in accordance with its terms and conditions; or
 - b) Obtain a tender or tenders from qualified tenderers for submission to the Procuring Entity for completing the Contract in accordance with its terms and conditions, and upon determination by the Procuring Entity and the Surety of the lowest responsive Tenderers, arrange for a Contract between such Tenderer, and Procuring Entity and make available as work progresses (even though there should be a default or a succession of defaults under the Contract or Contracts of completion arranged under this paragraph) sufficient funds to pay the cost of completion less the Balance of the Contract Price; but not exceeding, including other costs and damages for which the Surety may be liable hereunder, the amount set forth in the first paragraph hereof. The term "Balance of the Contract Price," as used in this paragraph, shall mean the total amount payable by Procuring Entity to Contractor under the Contract, less the amount properly paid by Procuring Entity to Contractor; or
 - c) Pay the Procuring Entity the amount required by Procuring Entity to complete the Contract in accordance with its terms and conditions up to a total not exceeding the amount of this Bond.
- 4. The Surety shall not be liable for a greater sum than the specified penalty of this Bond.
- 5. Any suit under this Bond must be instituted before the expiration of one year from the date of the issuing of the Taking-Over Certificate. No right of action shall accrue on this Bond to or for the use of any person or corporation other than the Procuring Entity named here in or the heirs, executors, administrators, successors, and assigns of the Procuring Entity.

SIGNED ON	on behalf of
By	in the capacity of
In the presence of	
SIGNED ON	on behalf of
By	in the capacity of
In the presence of	

FORM NO. 7 - ADVANCE PAYMENT SECURITY

[Demand Bank Guarantee]

[Guarantor letterhead]

Beneficiary: _____ [Insert name and Address of Procuring Entity] Date: _____ [Insert date of

issue]

ADVANCE PAYMENT GUARANTEE No.: [Insert guarantee reference number]

Guarantor: [Insert name and address of place of issue, unless indicated in the letterhead]

- 3. At the request of the Contractor, we as Guarantor, here by irrevocably undertake to pay the Beneficiary any sum or sums not exceeding in total an amount of _______(in words ______)¹ upon receipt by us of the Beneficiary's complying demand supported by the Beneficiary's statement, whether in the demand itself or in a separate signed document accompanying or identifying the demand, stating either that the Applicant:
 - a) Has used the advance payment for purposes other than the costs of mobilization in respect of the Works; or
 - b) Has failed to repay the advance payment in accordance with the Contract conditions, specifying the amount which the Applicant has failed to repay.
- 5. The maximum amount of this guarantee shall be progressively reduced by the amount of the advance payment repaid by the Contractor as specified in copies of interim statements or payment certificates which shall be presented to us. This guarantee shall expire, at the latest, upon our receipt of a copy of the interim payment certificate indicating that ninety (90) percent of the Accepted Contract Amount, less provisional sums, has been certified for payment, or on the ______ day of ______,² whichever is earlier. Consequently, any demand for payment under this guarantee must be received by us at this office on or before that date.
- 6. The Guarantor agrees to a one-time extension of this guarantee for a period not to exceed [six months] [one year], in response to the Beneficiary's written request for such extension, such request to be presented to the Guarantor before the expiry of the guarantee.

[*Name of Authorized Official, signature(s) and seals/stamps*]

Note: All italicized text (including footnotes) is for use in preparing this form and shall be deleted from the final product.

¹The Guarantor shall insert an amount representing the amount of the advance payment and denominated either in the currency of the advance paymen tas specified in the Contract.

²Insert the expected expiration date of the Time for Completion. The Procuring Entity should note that in the event of an extension of the time for completion of the Contract, the Procuring Entity would need to request an extension of this guarantee from the Guarantor. Such request must be in writing and must be made prior to the expiration date established in the guarantee.

FORM NO. 8 – RETENTION MONEY SECURITY

[Demand Bank Guarantee] [Guarantor letterhead] Beneficiary:_____[Insert name and Address of Procuring Entity] Date:_____[Insert date of issue] Advance payment guarantee no. [Insert guarantee reference number]

Guarantor: [Insert name and address of place of issue, unless indicated in the letterhead]

- 1. We have been informed that ______ [insert name of Contractor, which in the case of a joint venture shall be the name of the joint venture] (hereinafter called "the Contract") has entered into Contract No. ______ [insert reference number of the contract] dated ______ with the Beneficiary, for the execution of ______ [insert name of contract and brief description of Works] (hereinafter called "the Contract").
- 2. Furthermore, we understand that, according to the conditions of the Contract, the Beneficiary retains moneys up to the limit set forth in the Contract ("the Retention Money"), and that when the Taking-Over Certificate has been issued under the Contract and the first half of the Retention Money has been certified for payment, and payment of *[*insert the second half of the Retention Money] is to be made against a Retention Money guarantee.
- 3. At the request of the Contractor, we, as Guarantor, hereby irrevocably undertake to pay the Beneficiary any sum or sums not exceeding in total an amount of *[insert amount in figures]* (*[insert amount in words______]*)^{*l*} upon receipt by us of the Beneficiary's complying demand supported by the Beneficiary's statement, whether in the demand itself or in a separate signed document accompanying or identifying the demand, stating that the Contractor is in breach of its obligation(s) under the Contract, without your needing to prove or showgrounds for your demand or the sum specified there in.
- 4. A demand under this guarantee may be presented as from the presentation to the Guarantor of a certificate from the Beneficiary's bank stating that the second half of the Retention Money as referred to above has been credited to the Contractor on its account number______at_____[insert name and address of Applicant's bank].
- 5. This guarantee shall expire no later than the......Day of......2.,², and any demand for payment under it must be received by us at the office indicated above on or before that date.
- 6. The Guarantor agrees to a one-time extension of this guarantee for a period not to exceed [six months] [one year], in response to the Beneficiary's written request for such extension, such request to be presented to the Guarantor before the expiry of the guarantee.

[*Name of Authorized Official, signature(s) and seals/stamps*]

Note: All italicized text (including footnotes) is for use in preparing this form and shall be deleted from the final product.

¹The Guarantor shall insert an amount representing the amount of the second half of the Retention Money.

²Insert a date that is twenty-eight days after the expiry of retention period after the actual completion date of the contract. The Procuring Entity should note that in the event of an extension of this date for completion of the Contract, the Procuring Entity would need to request an extension of this guarantee from the Guarantor. Such request must be in writing and must be made prior to the expiration date established in the guarantee.

FORM NO. 9 BENEFICIAL OWNERSHIP DISCLOSURE FORM

(Amended and issued pursuant to PPRA CIRCULAR No. 02/2022)

INSTRUCTIONS TO TENDERERS: DELETE THIS BOX ONCE YOU HAVE COMPLETED THE FORM

This Beneficial Ownership Disclosure Form ("Form") is to be completed by the successful tenderer pursuant to Regulation 13 (2A) and 13 (6) of the Companies (Beneficial Ownership Information) Regulations, 2020. In case of joint venture, the tenderer must submit a separate Form for each member. The beneficial ownership information to be submitted in this Form shall be current as of the date of its submission.

For the purposes of this Form, a Beneficial Owner of a Tenderer is any natural person who ultimately owns or controls the legal person (tenderer) or arrangements or a natural person on whose behalf a transaction is conducted, and includes those persons who exercise ultimate effective control over a legal person (Tenderer) or arrangement.

Tender Reference No.:	[insert identification
no] Name of the Tender Title/Description:	[insert name of the
assignment] to:[insert complete name of Procuring En	tity]

In response to the requirement in your notification of award dated *[insert date of notification of award]* to furnish additional information on beneficial ownership: *[select one option as applicable and delete the options that are not applicable]*

I) We here by provide the following beneficial ownership information.

Details of Beneficial ownership

	Details of all Beneficial Owner	s % of shares a person holds in the company Directly or indirectly	% of voting rights a person holds in the company	Whether a person directly or indirectly holds a right to appoint or remove a member of the board of directors of the company or an equivalent governing body of the Tenderer (Yes / No)	Whether a person directly or indirectly exercises significant influence or control over the Company (tenderer) (Yes / No)
	Full Name	Directly	Directly	1. Having the right to appoint a majority of	1. Exercises significant influence or control
1.	National identity card number or Passport number	of shares	% of voting rights Indirectly % of voting rights	theboardofthedirectorsoranbody of thequivalentgoverningCompanybodyofthe Tenderer:YesYesYes2. Isthisrightdirectly orindirectly?2. Is this in	over the Company body of the Company (tenderer)
	Personal Identification Number (where applicable)	Indirectly % of shares			YesNo 2. Is this influence or control exercised
	Nationality				directly or
	Date of birth [dd/mm/yyyy]			Direct	indirectly? Direct
	Postal address			T 11	
	Residential address			Indirect	Indirect
	Telephone number				
	Email address				
	Occupation or profession				

	Details of all Beneficial Owners	% of shares a person holds in the company Directly or indirectly	% of voting rights a person holds in the company	Whether a person directly or indirectly holds a right to appoint or remove a member of the board of directors of the company or an equivalent governing body of the Tenderer (Yes / No)	Whether a person directly or indirectly exercises significant influence or control over the Company (tenderer) (Yes / No)
2. 3. e.tc	Full NameNational identity card number or Passport numberPersonal Identification Number (where applicable)Nationality(ies)Date of birth [dd/mm/yyyy]Postal addressResidential addressTelephone numberEmail addressOccupation or professionImage: second	Directly % of shares Indirectly % of shares % 	Directly% of voting rights Indirectly% of voting rights	1. Having the right to appoint a majority of the board of the directors or an equivalent governing body of the Tenderer: YesNo 2. Is this right held directly or indirectly? Direct Indirect	

- II) Am fully aware that beneficial ownership information above shall be reported to the Public Procurement Regulatory Authority together with other details in relation to contract awards and shall be maintained in the Government Portal, published and made publicly available pursuant to Regulation 13(5) of the Companies (Beneficial Ownership Information) Regulations, 2020.(Notwithstanding this paragraph Personally Identifiable Information in line with the Data Protection Act shall not be published or made public). Note that Personally Identifiable Information (PII) is defined as any information that can be used to distinguish one person from another and can be used to deanonymize previously anonymous data. This information includes National identity card number or Passport number, Personal Identification Number, Date of birth, Residential address, email address and Telephone number.
- III) In determining who meets the threshold of who a beneficial owner is, the Tenderer must consider a natural person who in relation to the company:
 - (a) holds at least ten percent of the issued shares in the company either directly or indirectly;
 - (b) exercises at least ten percent of the voting rights in the company either directly or indirectly;
 - (c) holds a right, directly or indirectly, to appoint or remove a director of the company; or
 - (d) exercises significant influence or control, directly or indirectly, over the company.
- IV) What is stated to herein above is true to the best of my knowledge, information and belief.

Name of the person duly authorized to sign the Tender on behalf of the Tenderer: ** [insert complete name of person duly authorized to sign the Tender]

Date this [insert date of signing] day of...... [Insert month], [insert year]

Bidder Official Stamp